





Product Service

EC Certificate

Full Quality Assurance System
Directive 98/79/EC on In Vitro Diagnostic Medical Devices (IVDD), Annex IV excluding (4, 6)
(List A and B and devices for self-testing)

No. V1 104507 0003 Rev. 06

Manufacturer: ACON Laboratories, Inc.

5850 Oberlin Drive, #340 San Diego CA 92121

USA

Product Category(ies): Blood glucose measuring systems for self testing

and self-testing devices for clinical chemistry, hematology and pregnancy and ovulation

The Certification Body of TÜV SÜD Product Service GmbH declares that the aforementioned manufacturer has implemented a quality assurance system for design, manufacture and final inspection of the respective devices / device families in accordance with IVDD Annex IV. This quality assurance system conforms to the requirements of this Directive and is subject to periodical surveillance. For marketing of List A devices an additional Annex IV (4) certificate is mandatory. All applicable requirements of the testing and certification regulation of TÜV SÜD Group have to be complied with. For details and certificate validity see: www.tuvsud.com/ps-cert?q=cert:V1 104507 0003 Rev. 06

Report no.: SH22743EXT01

 Valid from:
 2022-05-04

 Valid until:
 2025-05-26

Date, 2022-05-04

Christoph Dicks

Head of Certification/Notified Body



EC Certificate

Full Quality Assurance System Directive 98/79/EC on In Vitro Diagnostic Medical Devices (IVDD), Annex IV excluding (4, 6) (List A and B and devices for self-testing)

No. V1 104507 0003 Rev. 06

On Call Plus Blood Glucose Monitoring System, Model(s):

On Call Plus Blood Glucose Test Strips,

On Call EZ II Blood Glucose Monitoring System.

On Call Advanced Blood Glucose Monitoring System,

On Call Advanced Blood Glucose Test Strips.

On Call Chosen Blood Glucose Test Strips,

On Call Vivid Blood Glucose Monitoring System (OGM-101),

On Call Vivid Blood Glucose Test Strips (OGS-101),

On Call Sharp Blood Glucose Monitoring System (OGM-

121),

On Call Sharp Blood Glucose Test Strips (OGS-121)

On Call Plus II Blood Glucose Monitoring System (OGM-

On Call Plus II Blood Glucose Test Strips (OGS-171),

On Call Extra Blood Glucose Monitoring System (OGM-191).

On Call Extra Blood Glucose Test Strips (OGS-191),

On Call GK Dual Blood Glucose & Ketone Monitoring

System (OGM-161),

On Call Blood Ketone Test Strips (OGS-161),

Urinalysis Reagent Strips (Urine),

UTI Urinary Tract Infection Test Strips.

Cholesterol Monitoring System (CCM-111),

CHOL Total Cholesterol Test Devices (CCS-111).

TRIG Triglycerides Test Devices (CCS-112),

HDL High Density Lipoprotein Test Devices (CCS-113),

3-1 Lipid Panel Test Devices (CCS-114),

Cholesterol CTRL Control Devices,

Cholesterol Monitoring System (CCM-101),

CHOL Total Cholesterol Test Strips (CCS-101).

PT/INR Monitoring System (CCM-151),

PT/INR Test Strips (CCS-151),

Hemoglobin Testing System (CCM-141),

Hemoglobin Test Strips (CCS-141),

hCG Pregnancy Rapid Test Cassette (Urine),

Pregnancy Rapid Test Midstream,

On Call Extra Mobile Blood Glucose Monitoring System

(OGM-281),

On Call Sure Blood Glucose Monitoring System (OGM-211),

On Call Sure Sync Blood Glucose Monitoring System (OGM-

212),

On Call Sure Blood Glucose Test Strips (OGS-211),

GIMA Blood Glucose Monitoring System,

GIMA Bluetooth Blood Glucose Monitoring System,

GIMA Blood Glucose Test Strips,

On Call GU Dual Blood Glucose & Uric Acid Monitoring





EC Certificate

Full Quality Assurance System
Directive 98/79/EC on In Vitro Diagnostic Medical Devices (IVDD), Annex IV excluding (4, 6)
(List A and B and devices for self-testing)

No. V1 104507 0003 Rev. 06

System (OGM-201),

On Call Blood Uric Acid Test Strips (OGS-201),

LH Ovulation Rapid Test Cassette (Urine),

Ovulation Rapid Test Midstream,

Ovulation & Pregnancy Test Combo Pack,

On Call Extra Voice Blood Glucose Monitoring System (OGM-291).

Early Detection Pregnancy Test,

Digital Pregnancy Test,

Go-Keto Blood Glucose & Ketone Monitoring System (OGM-161).

Go-Keto Blood Ketone Test Strips (OGS-161),

Go-Keto Blood Glucose Test Strips,

On Call Extra GM Blood Glucose Monitoring System(OGM-191)

On Call Extra GM Blood Glucose Test Strips (OGS-191),

On Call Plus GM Blood Glucose Monitoring System,

On Call Plus GM Blood Glucose Test Strips,

Go-Keto Urinalysis Reagent Strips

Facility(ies): ACON Laboratories, Inc.

5850 Oberlin Drive, #340, San Diego CA 92121, USA

ACON Laboratories, Inc.

10125 Mesa Rim Road, San Diego CA 92121, USA

AZURE Institute, Inc.

10125 Mesa Rim Road, San Diego CA 92121, USA

Acon Laboratories Inc.

Guerrero Negro 9942 Parque Industrial Pacifico IV, 22644 Tijuana

B.C. CP, MEXICO

Declaration of Conformity

ACON Laboratories, Incorporated 5850 Oberlin Drive #340 San Diego, CA 92121 USA

We, the manufacturer, declare under our sole responsibility that the in vitro diagnostic device:

Device Name	REF Number
On Call® Plus Blood Glucose	G113-111
Monitoring System	
On Call® Plus Blood Glucose Meter	G113-211, G113-214
On Call® Plus Blood Glucose Test	G133-111, G133-112, G133-
Strips	114, G133-115, G133-117,
	G133-118, G133-119, G133-
	211
On Call® Plus Glucose Control	G123-311
Solution	

classified for *Annex II List B* of the directive 98/79/EC, meets all the provisions of the directive 98/79/EC on *in vitro* diagnostic medical devices which apply to it

The declaration according to Annex IV of the Directive is based on approval by the notified body TÜV SÜD Product Service GmbH, Ridlerstraße 65, 80339 MÜNCHEN, Germany, notified under No. 0123 to the EC Commission

This declaration is valid until expiration of EC Certificate
No. V1 104507 0003 Rev. 06
Expiration Date: 2025-05-26

Authorized Representative: Medical Device Safety Service GmbH Schiffgraben 41 30175 Hannover, Germany



Signed this 25 day of May, 2022 in San Diego, CA USA

Qiyi Xie, MD, MPH

Senior Staff, Regulatory Affairs & Clinical Affairs ACON Laboratories, Inc.

Letter of Declaration

To whom it may concern:

We *Acon Laboratories,Inc.*, who is the legal manufacturer of Blood Glucose Monitoring System (Including Glucose Meter, Glucose test strip, Control Solution, Lancet and lancing device etc, to test the glucose level of human blood),have registered office at 10125 Mesa Rim Road, San Diego, CA 92121 USA, here to declare that:

- On Call® Plus Strips correspond with On Call® Plus Blood Glucose Monitoring System.
- We currently have in stock the tender required quantity of Meters, Strips and Lancets (1000/50000/50000).

This clarification letter will only be used for product registration, tender submission, sales and marketing of *On Call® Plus* Blood Glucose Monitoring System in **Moldova** it should not be used for any other business or non-business purposes.

Sincerely yours,

Eddie.SA

International Sales Warketing Sales Manager

Diabetes Care

Acon Laboratories,Inc.







Certificate

No. Q5 104507 0001 Rev. 03

Holder of Certificate: ACON Laboratories, Inc.

5850 Oberlin Drive, #340 San Diego CA 92121 USA

Certification Mark:



Scope of Certificate: Design and Development, Manufacture and distribution of In Vitro Diagnostic Test Kits and Reagents for the

Determination of Infectious Diseases, Clinical
Chemistry, Drugs of Abuse, Tumor/Cardiac Marker,
Fertility/Pregnancy and Blood Glucose Monitoring

System, Lancing Devices and Lancets

The Certification Body of TÜV SÜD Product Service GmbH certifies that the company mentioned above has established and is maintaining a quality management system, which meets the requirements of the listed standard(s). All applicable requirements of the testing and certification regulation of TÜV SÜD Group have to be complied with. For details and certificate validity see: www.tuvsud.com/ps-cert?q=cert:Q5 104507 0001 Rev. 03

Report No.: SH22743A01

 Valid from:
 2022-09-15

 Valid until:
 2025-09-06

Date. 2022-09-15 Christoph Dicks

Head of Certification/Notified Body





Certificate

No. Q5 104507 0001 Rev. 03

Applied Standard(s): EN ISO 13485:2016

Medical devices - Quality management systems -

Requirements for regulatory purposes

(ISO 13485:2016) DIN EN ISO 13485:2016

Facility(ies): ACON Laboratories, Inc.

5850 Oberlin Drive, #340, San Diego CA 92121, USA

Address holder for registration only

ACON Laboratories, Inc.

10125 Mesa Rim Road, San Diego CA 92121, USA

Manufacture and distribution of

In Vitro Diagnostic Test Kits and Reagents for the Determination of Infectious Diseases, Clinical Chemistry, Drugs of Abuse, Tumor/Cardiac Marker, Fertility/Pregnancy and Blood Glucose Monitoring System, Lancing Devices and Lancets

ACON Laboratories, Inc.

6865 Flanders Dr., Suite B, San Diego CA 92121, USA

Storage of

In Vitro Diagnostic Test Kits and Reagents for the Determination of Infectious Diseases, Clinical Chemistry, Drugs of Abuse, Tumor/Cardiac Marker, Fertility/Pregnancy and Blood Glucose Monitoring System, Lancing Devices and Lancets

AZURE Institute, Inc.

10125 Mesa Rim Road, San Diego CA 92121, USA

Design and Development of

In Vitro Diagnostic Test Kits and Reagents for the Determination of Infectious Diseases, Clinical Chemistry, Drugs of Abuse, Tumor/Cardiac Marker, Fertility/Pregnancy and Blood Glucose Monitoring System, Lancing Devices and Lancets

Acon Laboratories Inc.

Guerrero Negro 9942 Parque Industrial Pacifico IV, 22644 Tijuana B.C. CP, MEXICO

Manufacture of

blood glucose test strips, antigen rapid test and IgG/IgM antibody rapid test for infectious disease.

•



STATEMENT

We, ACON Laboratories, Inc., having a registered office at 5850 Oberlin Drive #340, San Diego, CA 92121 authorize SRL Sanmedico having a registered office at A. Corobceanu street 7A, apt. 9, Chisinău, MD-2012, Moldova

to register, notify, renew or modify the registration of medical devices on the territory of the Republic of Moldova.

Date: January 3, 2023

Signature:

Qiyi Xie, Md, MPH

Sr. Officer, Regulatory & Clinical Affairs

ACON Laboratories, Inc.

Ph: 858-875-8011

Email: qxie@aconlabs.com



Specification

Feature	Specification	MS
Technology	Biosensor/Electrochemical, Glucose oxidase (GOD)	The state of the s
Result Calibration	Plasma-equivalent	
Test Time	10 seconds	
Sample Size	0.5 μL	
Sample Type	Fresh capillary whole blood	
Hematocrit Range	25 - 60%	
Glucose Test Range	20 - 600 mg/dL (1.1 - 33.3 mmol/L)	
Memory Storage	300 results with date and time	
Test Averaging	7, 14, 30-day averages	
Data Transfer	USB	
Control Solution	3 levels	
Audio Feature	Optional beep for sample detection, error messages	
Automatic Shutoff	2 minutes after last action	
Battery	One (1) CR 2032 3.0V coin cell battery	
Battery Life	1,000 measurements	
Operating Conditions	41 - 113 °F (5 - 45°C) and 10 - 90% relative humidity	
Strip Storage Temperature	2-35°C	
Expiration Date	24 months (6 months after first opening)	

Catalog

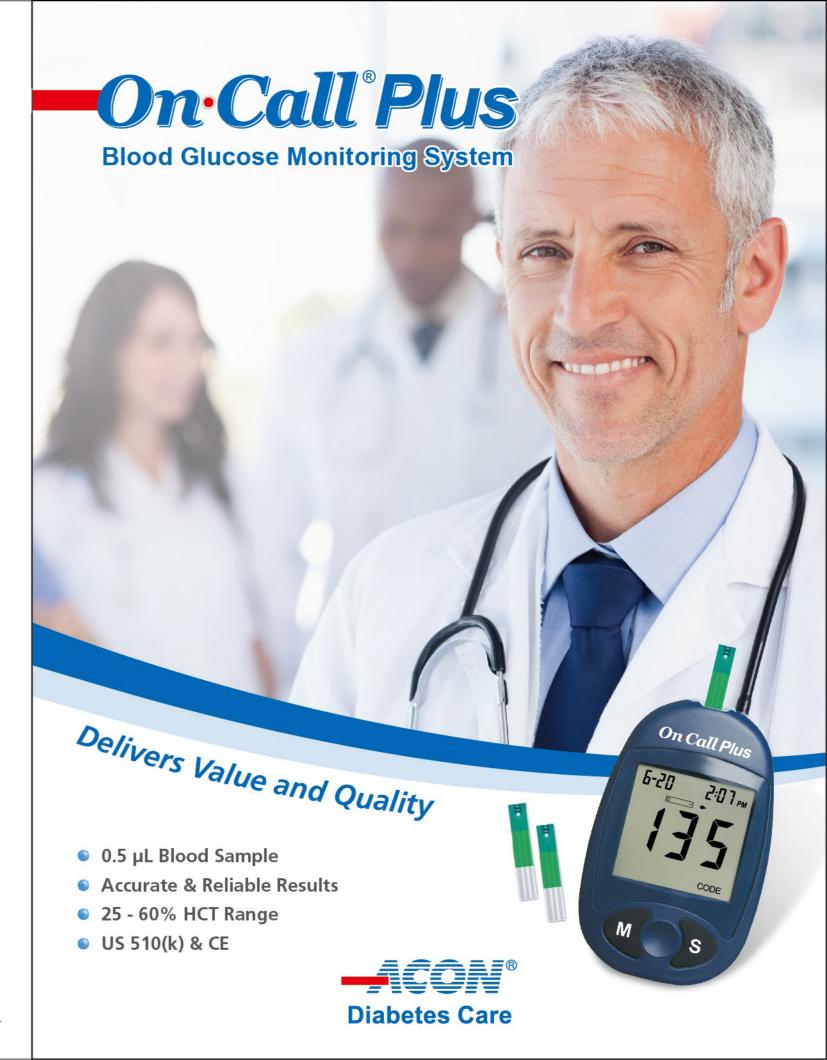
				,			
Product Name	Catalog No.			Conte	ents		
On Call® Plus Blood Glucose Monitoring System	G113-111 √ †	1 Meter 1 Manual 10 Lancets	10 Test St 1 Carrying 1 Code Ch	Case		lution 1 erence Guide (for testing on forear	1 Lancing Device 1 Warranty Card m and palm)
On Call® Plus	G113-211 √ †	1 Meter 1 Manual		rol Solution 1 ranty Card		arrying Case uick Reference Guide)
Blood Glucose Meter	G113-214 V	1 Meter 1 Manual 10 Lancets	1 Carry	ing Device ying Case ranty Card	10	ontrol Solution 1 Juick Reference Guide lear Cap (for testing o	e on forearm and palm)
	0400 444 44	50 Test Strips (25/vial)		1 C	ode Chip	1 Package Insert
	G133-111 √ †	50 Test Strips (50/vial)		1 C	ode Chip	1 Package Insert
	G133-112 √	100 Test Strips	(25/vial)		1 C	ode Chip	1 Package Insert
On Call® Plus	G133-114 V	10 Test Strips (10/vial)		1 C	ode Chip	1 Package Insert
Blood Glucose Test Strips	G133-115 √	25 Test Strips (Individually I	Foil Wrapped)	10	ode Chip	1 Package Insert
	G133-117 √	50 Test Strips (Individually I	Foil Wrapped)	10	ode Chip	1 Package Insert
	G133-118 √	25 Test Strips (25/vial)		1 C	ode Chip	1 Package Insert
On Call® Plus Blood Glucose Test Strips and Lancets	G133-211 √	50 Test Strips (25/vial)	50 Lancets (2	25/bag)	1 Code Chip	1 Package Insert
On Call® Plus Blood Glucose Control Solution	G123-311 à	1 Control Solut	tion 0 1	Control Solution	on 1 1	Control Solution 2	1 Package Insert
On Call® Lancets	G124-10A à	100 Lancets (2	5/bag)				
On Call® Lancing Device	G124-11AV	1 Lancing Device 1 Package Insert					
On Call® Diabetes Management Software Kit	G124-13A†	1 USB Data Transfer Cable 1 Installation Disk					

v CE Marked for sale in the European Community (6 0123



† US 510(k) Cleared and CLIA Waived

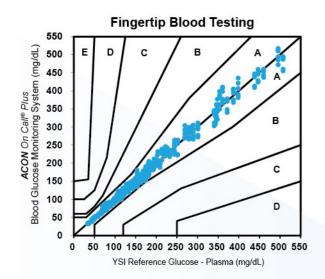




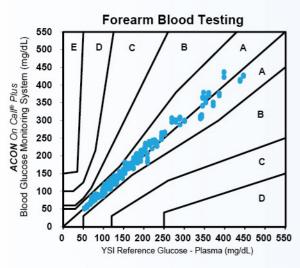


Accurate and Reliable

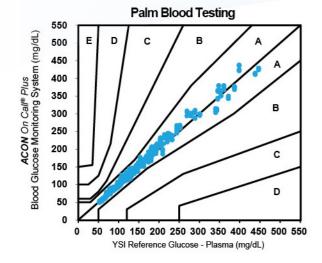
Extensive clinical studies proved the accuracy of *On Call® Plus* Blood Glucose Monitoring System with fresh capillary blood samples, which can comply with EN ISO 15197: 2015.



Consensus Error Grid Analysis Clinical Trial - Fingertip Capillary Blood, by Technican ACON On Call® Plus Blood Glucose Monitoring System vs. YSI						
System Accuracy Res	sults for Glucose Concer	ntration ≥ 100 mg/dL				
Within ±5%	Within ±10%	Within ±15%				
290 / 462 (62.8%)	432 / 462 (93.5%)	462 / 462 (100.0%)				
System Accuracy Re	System Accuracy Results for Glucose Concentration <100 mg/dL					
Within ±5 mg/dL	Within ±10 mg/dL	Within ±15 mg/dL				
145 / 198 (73.2%)	193 / 198 (97.5%)	198 / 198 (100.0%)				
System Accuracy Results for both Glucose Concentration ≥ 100 mg/dL and < 100 mg/dL						
Within $\pm 15\%$ or ± 15 mg/dL						
658 / 660 (99.7%)						



Clinical Trial	onsensus Error Grid Ana - Forearm Capillary Bloo <i>lus</i> Blood Glucose Monit	d, by Technican				
System Accuracy Re	sults for Glucose Conce	ntration ≥ 100 mg/dL				
Within ± 5%	Within ± 10%	Within ± 15%				
202 / 444 (45.5%)	375 / 444 (84.5%)	440 / 444 (99.1%)				
System Accuracy Re	System Accuracy Results for Glucose Concentration <100 mg/dL					
Within ±5 mg/dL	Within ±10 mg/dL	Within ±15 mg/dL				
110 / 168 (65.5%)	154 / 168 (91.7%)	168 / 168 (100.0%)				
System Accuracy Results for both Glucose Concentration ≥ 100 mg/dL and < 100 mg/dL						
Within ±15% or ±15 mg/dL						
608 / 612 (99.3%)						



Clinical Tria	onsensus Error Grid Ana al - Palm Capillary Blood, <i>lus</i> Blood Glucose Monit	by Technican				
System Accuracy Re	System Accuracy Results for Glucose Concentration ≥ 100 mg/dL					
Within ±5%	Within ±10%	Within ±15%				
219 / 444 (49.3%)	395 / 444 (89.0%)	441 / 444 (99.3%)				
System Accuracy Re	System Accuracy Results for Glucose Concentration < 100 mg/dL					
Within ±5 mg/dL	Within ±10 mg/dL	Within ±15 mg/dL				
130 / 168 (77.4%)	166 / 168 (98.8%)	168 / 168 (100.0%)				
System Accuracy Results for both Glucose Concentration ≥ 100 mg/dL and < 100 mg/dL						
Within ±15% or ±15 mg/dL						
609 / 612 (99.5%)						



Key Features



Authority Certificate







CE certificate

USFDA CFG certificate

Health Canada certificate



浙江东方基因生物制品股份有限公司 Zhejiang Orient Gene Biotech Co., LTD



CE-DOC-OG060 Version 1.0

EC Declaration of Conformity

In accordance with Directive 98/79/EC

Legal Manufacturer: Zhejiang Orient Gene Biotech Co., Ltd

Legal Manufacturer Address: 3787#, East Yangguang Avenue, Dipu Street,

Anji 313300, Huzhou, Zhejiang, China

Declares, that the products Product Name and Model(s)

Fecal Occult Blood Rapid Test Strip (Feces)	GEFOB-601b
Fecal Occult Blood Rapid Test Cassette (Feces)	GEFOB-602b

Classification: Other

Conformity assessment route: Annex III (EC DECLARATION OF CONFORMITY)

We, the Manufacturer, herewith declare with sole responsibility that our product/s mentioned above meet/s the provisions of the Directive 98/79/EC of the European Parliament and of the Council on In-Vitro Diagnostic Medical Devices.

We hereby explicitly appoint

EC Representative's Name: Shanghai International Holding Corp. GmbH (Europe)

EC Representative's Address: Eiffestrasse 80, 20537 Hamburg, Germany

to act as our European Authorized Representative as defined in the aforementioned Directive.

I, the undersigned, hereby declare that the medical devices specified above conform with the directive 98/79/EC on in vitro diagnostic medical devices and pertinent essential requirements

Date Signed: November 28, 2017

Name of authorized signatory: Joyce Pang Position held in the company: Vice-President

Tyle Py.



浙江东方基因生物制品股份有限公司 Zhejiang Orient Gene Biotech Co., LTD



CE-DOC-OG318 Version 1.0

EC Declaration of Conformity

In accordance with Directive 98/79/EC

Legal Manufacturer: Zhejiang Orient Gene Biotech Co., Ltd

Legal Manufacturer Address: 3787#, East Yangguang Avenue, Dipu Street,

Anji 313300, Huzhou, Zhejiang, China

Declares, that the products Product Name and Model(s)

One Step Drugs of Abuse Test Strip (Urine)	GBXXX-101
One Step Drugs of Abuse Test Cassette (Urine)	GBXXX-102
One Step Drugs of Abuse Test Dip Card (Urine)	GBXXX-105

Classification: Other

Conformity assessment route: Annex III (EC DECLARATION OF CONFORMITY)

We, the Manufacturer, herewith declare with sole responsibility that our product/s mentioned above meet/s the provisions of the Directive 98/79/EC of the European Parliament and of the Council on In-Vitro Diagnostic Medical Devices.

We hereby explicitly appoint

EC Representative's Name: CMC Medical Devices & Drugs S.L

EC Representative's Address: C/Horacio Lengo Nº 18, CP 29006, Málaga, Spain

to act as our European Authorized Representative as defined in the aforementioned Directive.

I, the undersigned, hereby declare that the medical devices specified above conform with the directive 98/79/EC on in vitro diagnostic medical devices and pertinent essential requirements

Date Signed: April 4, 2022

Name of authorized signatory: Joyce Pang Position held in the company: Vice-President







Product Service

Certificate

No. Q5 092305 0001 Rev. 01

Holder of Certificate: Zhejiang Orient Gene Biotech Co., Ltd.

3787#, East Yangguang Avenue, Dipu Street Anji

313300 Huzhou, Zhejiang

PEOPLE'S REPUBLIC OF CHINA

Certification Mark:



Scope of Certificate: Design and Development, Production and Distribution

of In Vitro Diagnostic Reagent and Instrument for the Detection of Drugs of Abuse, Fertility, Infectious Diseases, Oncology, Biochemistry, Cardiac Diseases, Allergic Disease based on Rapid Test, PCR and Liquid

Biochip Method.

The Certification Body of TÜV SÜD Product Service GmbH certifies that the company mentioned above has established and is maintaining a quality management system, which meets the requirements of the listed standard(s). All applicable requirements of the testing and certification regulation of TÜV SÜD Group have to be complied with. For details and certificate validity see: www.tuvsud.com/ps-cert?q=cert:Q5 092305 0001 Rev. 01

Report No.: SH2198802

 Valid from:
 2022-04-11

 Valid until:
 2024-03-16

Date, 2022-04-11 Christoph Dicks

Head of Certification/Notified Body





Certificate

No. Q5 092305 0001 Rev. 01

Applied Standard(s): EN ISO 13485:2016

Medical devices - Quality management systems -

Requirements for regulatory purposes

(ISO 13485:2016) DIN EN ISO 13485:2016

Facility(ies): Zhejiang Orient Gene Biotech Co., Ltd.

3787#, East Yangguang Avenue, Dipu Street Anji, 313300 Huzhou, Zhejiang, PEOPLE'S REPUBLIC OF CHINA

See Scope of Certificate

TÜV®



浙江东方基因生物制品股份有限公司 Zhejiang Orient Gene Biotech Co.,LTD

STATEMENT

We, Zhejiang Orient Gene Biotech Co., Ltd , having a registered office at 3787#, East Yangguang Avenue, Dipu Street Anji 313300, Huzhou, Zhejiang, China assign SRL SANMEDICO having a registered office at A. Corobceanu street 7A, apt. 9, Chişinău MD-2012, Moldova, as non-exclusive authorized representative for Orient Gene Brand product in correspondence with the conditions of directive 98/79/EEC.

We declare that the company mentioned above is authorized to register, notify, renew or modify the registration of medical devices on the territory of the Republic of Moldova.

This Statement letter will be valid from Feb.21th, 2023 to Feb.20th, 2024.

Zhejiang Orient Gene Biotech

General Manager

Date: 2023/2/21

电话 Tel:+86-572-5226111

Fecal Occult Blood Rapid Test Cassette (Feces) (

INTENDED USE

Fecal Occult Blood Rapid Test Cassette (Feces) is a rapid chromatographic immunoassay for the qualitative detection of human occult blood in feces by professional laboratories or physician's offices. It is useful to detect bleeding caused by a number of gastrointestinal disorders, e.g., diverticulitis, colitis, polyps, and colorectal cancer.

Fecal Occult Blood Rapid Test Cassette (Feces) is recommended for use in1) routine physical examinations, 2) hospital monitoring for bleeding in patients, and 3) screening for colorectal cancer or gastrointestinal bleeding from any source.

INTRODUCTION

Most of diseases can cause hidden blood in the stool. In the early stages, gastrointestinal problems such as colon cancer, ulcers, polyps, colitis, diverticulitis, and fissures may not show any visible symptoms, only occult blood. Traditional guaiac-based method lacks sensitivity and specificity, and has diet-restriction prior to the testing.

Fecal Occult Blood Rapid Test Cassette (Feces) is a rapid test to qualitatively detect low levels of fecal occult blood in feces. The test uses double antibod- sandwich assay to selectively detect as low as 50 ng/mL of hemoglobin or 6 µg hemoglobin/g feces. In addition, unlike the quaiac assays, the accuracy of the test is not affected by the diet of the patients.

PRINCIPLE

Fecal Occult Blood Rapid Test Cassette (Feces) is a lateral flow chromatographic immunoassay based on the principle of the double antibody-sandwich technique. The membrane is pre-coated with anti-hemoglobin antibodies on the test line region of the device. During testing, the specimen reacts with the colloidal gold coated withl anti-hemoglobin antibodies. The mixture migrates upward on the membrane chromatographically by capillary action to react with anti-hemoglobin antibodies on the membrane and generate a colored line. The presence of this colored line in the test region indicates a positive result, while its absence indicates a negative result. To serve as a procedural control, a colored line will always appear in the control line region indicating that proper volume of specimen has been added and membrane wicking has occurred.

MATERIALS PROVIDED

- 20 Test cassettes
- 20 Specimen collection tubes with buffer
- 1 Package insert

MATERIALS REQUIRED BUT NOT PROVIDED

1. Specimen collection containers

2. Clock or timer

STORAGE AND STABILITY

All reagents are ready to use as supplied. Store unused test device unopened at 2°C-30°C. If stored at 2°C-8°C, ensure that the test device is brought to room temperature before opening. The test is not stable out of the expiration date printed on the sealed pouch. Do not freeze the kit or expose the kit over 30°C.

PRECAUTIONS

- 1. For professional in vitro diagnostic use only.
- 2. This package insert must be read completely before performing the test. Failure to follow the insert gives inaccurate test results.
- Do not use it if the tube/pouch is damaged or broken.
- 4. Test is for single use only. Do not re-use under any circumstances.
- 5. Do not use specimen with visible blood for the testing.
- 6. Handel all specimens as if they contain infectious agents. Observe established standard procedure for proper disposal of specimens.
- 7. Specimen extraction buffer contains Sodium Azide (0.1%). Avoid contact with skin or eyes. Do not ingest.
- 8. Wear protective clothing such as laboratory coats, disposable gloves and eye protection when specimens are assay.
- 9. Humidity and temperature can adversely affect results.
- 10. Do not perform the test in a room with strong air flow, ie. electric fan or strong airconditioning.

PATIENT PREPARATION

1. A specimen should not be collected from a patient with following conditions that may interfere with the test results:

- Menstrual bleeding
- Bleeding hemorrhoids
- Constipating bleeding
- Urinary bleeding.
- 2. Dietary restrictions are not necessary.
- 3. Alcohol and certain medications such as aspirin, indomethacin, phenylbutazone, reserpine, cortocosteroids, and nonsteroidal anti-inflammatory drugs may cause gastrointestinal irritation and subsequent bleeding, thus gives positive reactions. On the advice of the physician, such substances should be discontinued at least 48 hours prior to testing.

SPECIMEN COLLECTION AND PREPARATION

Consider any materials of human origin as infectious and handle them using standard biosafety procedures.

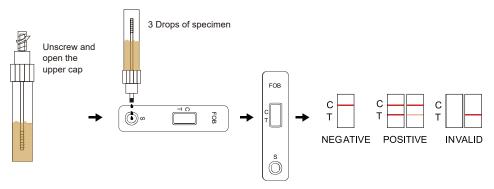
- 1. Collect a random sample of feces in a clean, dry receptacle.
- 2. Unscrew the top of the collection tube and remove the applicator stick.
- 3. Randomly pierce the fecal specimen in at least five (5) different sites.
- 4. Remove excess sample off the shaft and outer grooves. Be sure sample remains on inside grooves.
- 5. Replace the stick in the tube and tighten securely.
- 6. Shake the specimen collection bottle so that there is proper homogenisation of feces in buffer solution.

Note: Specimens prepared in the specimen collection tube may be stored at room temperature (15-30°C) for 3 days maximum, at 2-8°C for 7 days maximum or at -20°C for 3 months maximum if not tested within 1 hour after preparation.

TEST PROCEDURE

Allow the test cassette, specimen, and/or controls to reach room temperature (15-30°C) prior to testing.

- 1. Remove the test cassette from the foil pouch and use it as soon as possible. Best results will be obtained if the assay is performed within one hour.
- 2. Place the test cassette on a clean, flat surface.
- 3. Shake the specimen collection tube several times.
- $\ensuremath{\mathsf{4}}.$ Hold the specimen collection tube upright and then unscrew and open the upper cap.
- 5. Squeeze 3 drops (\sim 90 μ L) of the sample solution in the sample well of the cassette and start the timer.
- 6. Wait for the colored line(s) to appear. Read results in 5 minutes. Do not interpret the result after 5 minutes.



INTERPRETATION OF RESULTS

(Please refer to the illustration above)

Positive: Two lines appear. One colored line should be in the control line region (C) and another apparent colored line should be in the test line region (T).

Negative: One colored line appears in the control line region(C). No line appears in the test line region (T).

Invalid: Control line fails to appear. The test should be repeated using a new cassette. If the problem persists, discontinue using the test kit immediately and contact your local distributor. **NOTE:**

1. The intensity of color in the test region (T) may vary depending on the concentration of analytes present in the specimen. Therefore, any shade of color in the test region should be considered positive. Note that this is a qualitative test only, and

Fecal Occult Blood Rapid Test Cassette (Feces)

cannot determine the concentration of analytes in the specimen.

2. Insufficient specimen volume, incorrect operating procedure or expired tests are the most likely reasons for control band failure.

QUALITY CONTROL

An internal procedural control is included in the test. A colored line appearing in the control line region (C) is an internal procedural control. It confirms sufficient specimen volume, adequate membrane wicking and correctl procedural technique. Control standards are not supplied with this kit; however it is recommended that positive and negative controls be tested as a good laboratory practice to confirm the test procedure and to verify proper test performance.

LIMITATIONS

- 1. This test kit is to be used for the qualitative detection of human hemoglobin in fecal samples. A positive result suggests the presence of human hemoglobin in fecal samples. In addition to intestinal bleeding the presence of blood in stools may have other causes such as hemorrhoids, blood in urine etc.
- 2. Not all colorectal bleedings are due to precancerous or cancerous polyps. The information obtained by this test should be used in conjunction with other clinical findings and testing methods, such as colonoscopy gathered by the physician.
- 3. Negative results do not exclude bleeding since some polyps and colorectal region cancers can bleed intermittently or not at all. Additionally, blood may not be uniformly distributed in fecal samples. Colorectal polyps at an early stage may not bleed.
- 4. Urine and excessive dilution of sample with water from toilet bowl may cause erroneous test results. The use of a receptacle is recommended.
- 5. Feces specimens should not collect during the menstrual period and not three day before or afterwards, at bleeding due to constipation, bleeding haemorrhoids, or at taking rectally administered medication. It could cause false positive results.
- 6. This test may be less sensitive for detecting upper q.i. Bleeding because blood degrades as it passes through the q.i. Track.
- 7. The Fecal Occult Blood Rapid Test Cassette (Feces) is to aid indiagnosis and is not intended to replace other diagnostic procedures such as G.I. fibroscope, endoscopy, colonoscopy, or X-ray analysis. Test results should not be deemed conclusive with respect to the presence or absence of gastrointestinal bleeding or pathology. A positive result should be followed up with additional diagnostic procedures to determine the exact cause and source for the occult blood in the feces.

PERFORMANCE CHARACTERISTICS

Fecal Occult Blood Rapid Test Cassette (Feces) can detect the levels of human occult blood as low as 50 ng/mL hemoglobin or 6 ua hemoalobin/a feces.

2. Prozone Effect:

It is observed that this FOB test can detect 2 mg/mL hemoglobin.

3. Specificity: 99 9%

Fecal Occult Blood Rapid Test Cassette (Feces) is specific to human hemoglobin. Specimen containing the following substances at the standard concentration was tested on both positive and negative controls and showed no effects on test results at standards concentration

Substances	Concentrations (Diluted with the extraction buffer)
Beef hemoglobin	2 mg/mL
Chicken hemoglobin	0.5 mg/mL
Pig hemoglobin	0.5 mg/mL
Goat hemoglobin	0.5 mg/mL
Horse hemoglobin	20 mg/mL
Rabbit hemoglobin	0.06 mg/mL

REFERENCES

- 1. Simon J.B. Occult Blood Screening for Colorectal Carcinoma: A Critical Review, Gastroenterology, Vol. 1985;88:820.
- 2. Blebea J. and Ncpherson RA. False-Positive Guaiac Testing With Iodine, Arch Pathol Lab Med, 1985;109:437-40.

INDEX OF SYMBOLS						
[]i	i Consult instructions for use Tests per kit Consult instructions for use					
IVD	For <i>in vitro</i> diagnostic use only	\subseteq	Use by	8	Do not reuse	
2°C 30°C	Store between 2~30°C	LOT	Lot Number	REF	Catalog#	

Zheijang Orient Gene Biotech Co.,Ltd

Address: 3787#, East Yangguang Avenue, Dipu Street.

Anji 313300, Huzhou, Zhejiang, China

Tel: +86-572-5226111 Fax: +86-572-5226222

Website: www.orientgene.com

EC REP Shanghai International Holding Corp. GmbH (Europe) Add: Eiffestrasse 80, 20537 Hamburg, Germany

REF GEFOB-602b

Revision Date: 2023-04-18 B21056-04

One Step Multi-Drug Screen Test Dip Card (Urine) Package Insert

Package insert for testing of any combination of the following drugs: Amphetamine, Barbiturates, Benzodiazepines, Buprenorphine, Cocaine, Cotinine, Ecstasy, Ethyl Glucuronide, Fentamy, Gabapentin, Hydrocodone, Hydromorphone, Ketamine, Kratom, K2 (Synthetic Cannabinoid), K3 (AB-Pinaca), Lysergic acid diethylamide, Marijuana, Methadone, EDDP (Methadone Metabolites), Methamphetamine, Methaqualone, Methylenedioxypyrovalerone, Methylphenidate, 6-Monoacetylmorphine, Opiates, Oxycodone, Phencyclidine, Propoxyphene, Tricyclic Antidepressants and Tramadol.

A rapid, one step screening test for the simultaneous, qualitative detection of Amphetamine, Barbiturates, Benzodiazepines, Buprenorphine, Cocaine, Cotinine, Ecstasy, Ethyl Glucuronide, Fentanyl, Gabapentin, Hydrocodone, Hydromorphone, Ketamine, Kratom, K2 (Synthetic Cannabinoid), K3 (AB-Pinaca), Lysergic acid diethylamide, Marijuana, Methadone, EDDP (Methadone Metabolites), Methamphetamine, Methaqualone, Methylenedioxypyrovalerone, Methylphenidate, 6-Monoacetylmorphine, Morphine, Oxycodone, Phencyclidine, Propoxyphene, Tricyclic Antidepressants, Tramadol and the metabolites in human urine.

For forensic use only.

INTENDED USE

Urine based Drug tests for multiple drugs of abuse range from simple immunoassay tests to complex analytical procedures. The speed and sensitivity of immunoassays have made them the most widely accepted method to screen urine for multiple drugs of abuse.

The One Step Multi-Drug Screen Test Dip Card (Urine) is a lateral flow chromatographic immunoassay for the qualitative detection of multiple drugs, drug metabolites and alcohol at the following cut-off concentrations in urine:¹

Test	Calibrator	Cut-off (ng/mL)
Amphetamine (AMP)	D-Amphetamine	1,000
Amphetamine (AMP)	D-Amphetamine	500
Amphetamine (AMP)	D-Amphetamine	300
Barbiturates (BAR)	Secobarbital	300
Barbiturates (BAR)	Secobarbital	200
Benzodiazepines (BZO)	Oxazepam	300
Benzodiazepines (BZO)	Oxazepam	200
Benzodiazepines (BZO)	Oxazepam	150
Buprenorphine (BUP)	Buprenorphine	10
Buprenorphine (BUP)	Buprenorphine	5
Cocaine (COC)	Benzoylecgonine	300
Cocaine (COC)	Benzoylecgonine	150
Cocaine (COC)	Benzoylecgonine	100
Cotinine (COT)	Cotinine	200
MDMA (Ecstasy)	D,L-3,4-Methylenedioxymethamphetamine (MDMA)	500
MDMA (Ecstasy)	D,L-3,4-Methylenedioxymethamphetamine (MDMA)	300
MDMA (Ecstasy)	D,L-3,4-Methylenedioxymethamphetamine (MDMA)	150
Ethyl Glucuronide (ETG)	Ethyl Glucuronide	500
Ethyl Glucuronide (ETG)	Ethyl Glucuronide	300
Fentanyl (FEN)	Fentanyl	300
Fentanyl (FEN)	Fentanyl	200
Fentanyl (FEN)	Fentanyl	100
Fentanyl (FEN)	Norfentanyl	50
Fentanyl (FEN)	Norfentanyl	20
Fentanyl (FEN)	Norfentanyl	10
Gabapentin (GAB)	Gabapentin	1,000
Gabapentin (GAB)	Gabapentin	2,000
Hydrocodone (HCD)	Hydrocodone	10
Hydromorphone (HMO)	Hydromorphone	300
Ketamine (KET)	Ketamine	1,000

Ketamine (KET)	Ketamine	100
Kratom (KRA)	Mitragynine	250
K2 Synthetic Cannabinoid	JWH-073/JWH-018	50
K2 Synthetic Cannabinoid	JWH-073/JWH-018	25
K3 (AB-Pinaca)	AB-Pinaca	10
Lysergic acid diethylamide (LSD)	D-lysergic acid diethylamide	20
Marijuana (THC)	11-nor-Δ ⁹ -THC-9 COOH	50
Marijuana (THC)	11-nor-Δ ⁹ -THC-9 COOH	40
Marijuana (THC)	11-nor-Δ ⁹ -THC-9 COOH	25
Marijuana (THC)	11-nor-Δ ⁹ -THC-9 COOH	20
Methadone (MTD)	Methadone	300
Methadone (MTD)	Methadone	200
Methadone (MTD)	Methadone	50
EDDP (Methadone Metabolites)	2-Ethylidene-1,5-dimethyl-3,3-dipheylpyrr olidine (EDDP)	300
EDDP (Methadone Metabolites)	2-Ethylidene-1,5-dimethyl-3,3-dipheylpyrr olidine (EDDP)	100
Methamphetamine (MET, mAMP)	D-Methamphetamine	1,000
Methamphetamine (MET, mAMP)	D-Methamphetamine	500
Methamphetamine (MET, mAMP)	D-Methamphetamine	300
Methaqualone (MQL)	Methaqualone	300
Methylenedioxypyrovalerone (MDPV)	3,4-Methylenedioxypyrovalerone	1000
Methylphenidate (MPD)	Methylphenidate	300
6-Monoacetylmorphine (6-MAM)	6-Monoacetylmorphine	10
Opiates (MOP 300)	Morphine	300
Opiates (MOP 100)	Morphine	100
Opiates (OPI, MOP2000)	Morphine	2,000
Oxycodone (OXY)	Oxycodone	100
Oxycodone (OXY)	Oxycodone	300
Phencyclidine (PCP)	Phencyclidine	25
Propoxyphene (PPX)	Propoxyphene	300
Tricyclic Antidepressants (TCA)	Nortriptyline	1,000
Tramadol (TRA)	Tramadol	200
Tramadol (TRA)	Tramadol	100
Alcohol (ALC).	Ethanol	>0.04%B.A.C

This test will detect other related compounds, please refer to the Analytical Specificity table in this package insert.

This assay provides only a preliminary analytical test result. A more specific alternate chemical method must be used in order to obtain a confirmed analytical result. Gas chromatography/mass spectrometry (GC/MS) is the preferred confirmatory method. Clinical consideration and professional judgment should be applied to any drug of abuse test result, particularly when preliminary positive results are used.

SUMMARY

AMPHETAMINE (AMP)

Amphetamine is a Schedule II controlled substance available by prescription (Dexedrine®) and is also available on the illicit market. Amphetamines are a class of potent sympathomimetic agents with therapeutic applications. They are chemically related to the human body's natural catecholamines: epinephrine and norepinephrine. Acute higher doses lead to enhanced stimulation of the central nervous system and induce euphoria, alertness, reduced appetite, and a sense of increased energy and power. Cardiovascular responses to Amphetamines include increased blood pressure and cardiac arrhythmias. More acute responses produce anxiety, paranoia, hallucinations, and psychotic behavior. The effects of Amphetamines generally last 2-4 hours following use, and the drug has a half-life of 4-24 hours in the body. About 30% of Amphetamines are excreted in the urine in unchanged form, with the remainder as hydroxylated and deaminated derivatives.

BARBITURATES (BAR)

Barbiturates are central nervous system depressants. They are used therapeutically as sedatives, hypnotics, and anticonvulsants. Barbiturates are almost always taken orally as capsules or tablets.

The effects resemble those of intoxication with alcohol. Chronic use of barbiturates leads to tolerance and physical dependence. Short acting Barbiturates taken at 400 mg/day for 2-3 months can produce a clinically significant degree of physical dependence. Withdrawal symptoms experienced during periods of drug abstinence can be severe enough to cause death. Only a small amount (less than 5%) of most Barbiturates are excreted unaltered in the urine.

The approximate detection time limits for Barbiturates are:

Short acting (e.g. Secobarbital) 100 mg PO (oral) 4.5 days.

Long acting (e.g. Phenobarbital) 400 mg PO (oral) 7 days.

BENZODIAZEPINES (BZO)

Benzodiazepines are medications that are frequently prescribed for the symptomatic treatment of anxiety and sleep disorders. They produce their effects via specific receptors involving a neurochemical called gamma aminobutyric acid (GABA). Because they are safer and more effective, Benzodiazepines have replaced barbiturates in the treatment of both anxiety and insomnia. Benzodiazepines are also used as sedatives before some surgical and medical procedures, and for the treatment of seizure disorders and alcohol withdrawal. Risk of physical dependence increases if Benzodiazepines are taken regularly (e.g., daily) for more than a few months, especially at higher than normal doses. Stopping abruptly can bring on such symptoms as trouble sleeping sastrointestinal upset, feeling unwell, loss of appetite, sweating, trembling, weakness, anxiety and changes in perception. Only trace amounts (less than 1%) of most Benzodiazepines are excreted unaltered in the urine; most of the concentration in urine is conjugated drug. The detection period for the Benzodiazepines in the urine is 3-7 days.

BUPRENORPHINE (BUP)

Buprenorphine is a semisynthetic opioid analgesic derived from thebain, a component of opium. It has a longer duration of action than morphine when indicated for the treatment of moderate to severe pain, peri-operative analgesia, and opioid dependence. Low doses buprenorphine produces sufficient agonist effect to enable opioid-addicted individuals to discontinue the misuse of opioids without experiencing withdrawal symptoms. Buprenorphine carries a lower risk of abuse, addiction, and side effects compared to full opioid agonists because of the "ceiling effect", which means no longer continue to increase with further increases in dose when reaching a plateau at moderate doses. However, it has also been shown that Buprenorphine has abuse potential and may itself cause dependency. Subutex*, and a Buprenorphine/Naloxone combination product, Suboxone*, are the only two forms of Buprenorphine that have been approved by FDA in 2002 for use in opioid addiction treatment. Buprenorphine was rescheduled from Schedule V to Schedule III drug just before FDA approval of Suboxone and Subutex.

COCAINE (COC)

Cocaine is a potent central nervous system (CNS) stimulant and a local anesthetic. Initially, it brings about extreme energy and restlessness while gradually resulting in tremors, over-sensitivity and spasms. In large amounts, cocaine causes fever, unresponsiveness, difficulty in breathing and unconsciousness.

Cocaine is often self-administered by nasal inhalation, intravenous injection and free-base smoking. It is excreted in the urine in a short time primarily as Benzoylecgonine. ^{1,2} Benzoylecgonine, a major metabolite of cocaine, has a longer biological half-life (5-8 hours) than cocaine (0.5-1.5 hours), and can generally be detected for 24-48 hours after cocaine exposure.²

COTININE (COT)

Cotinine is the first-stage metabolite of nicotine, a toxic alkaloid that produces stimulation of the autonomic ganglia and central nervous system when in humans. Nicotine is a drug to which virtually every member of a tobacco-smoking society is exposed whether through direct contact or second-hand inhalation. In addition to tobacco, nicotine is also commercially available as the active ingredient in smoking replacement therapies such as nicotine gum, transdermal patches and nasal sprays.

In a 24-hour urine, approximately 5% of a nicotine dose is excreted as unchanged drug with 10% as cotinine and 35% as hydroxycotinine; the concentrations of other metabolites are believed to account for less than 5%.¹ While cotinine is thought to be an inactive metabolite, it's elimination profile is more stable than that of nicotine which is largely urine pH dependent. As a result, cotinine is considered a good biological marker for determining nicotine use. The plasma half-life of nicotine is approximately 60 minutes following inhalation or parenteral administration.² Nicotine and cotinine are rapidly eliminated by the kidney; the window of detection for cotinine in urine at a cutoff level of 200 ng/mL is expected to be up to 2-3 days after nicotine use.

MDMA (ECSTASY)

Methylenedioxymethamphetamine (ecstasy) is a designer drug first synthesized in 1914 by a German drug company for the treatment of obesity. Those who take the drug frequently report adverse effects, such as increased muscle tension and sweating. MDMA is not clearly a stimulant, although it has, in common with amphetamine drugs, a capacity to increase blood pressure and heart rate. MDMA does produce some perceptual changes in the form of increased sensitivity to leight, difficulty in focusing, and blurred vision in some users. Its mechanism of action is thought to be via release of the neurotransmitter serotonin. MDMA may also release dopamine, although the general opinion is that this is a secondary effect of the drug (Nichols and Oberlender, 1990). The most pervasive effect of MDMA, occurring in virtually all people who took a reasonable dose of the drug, was to produce a clenching of the jaws.

ETHYL GLUCURONIDE (ETG)

Ethyl Glucuronide (EtG) is a direct metabolite of ethanol alcohol. The presence of EtG in the urine can be used to detect recent alcohol consumption, even after the ethanol alcohol is no longer measurable. Consequently, the presence of EtG in the urine is a definitive indicator that alcohol has been ingested. Traditional laboratory practices typically measure the amount of alcohol present in the body. Depending on the amount of alcohol that has been consumed, this method usually reveals alcohol ingestion within the past few hours.

The presence of EtG in the urine, on the other hand, demonstrates that ethanol alcohol was ingested within the past three or four days, or roughly 80 hours after the ethanol alcohol has been metabolized by the body. As a result, it can be determined that a urine alcohol test employing EtG is a more accurate indicator of the recent consumption of alcohol as opposed to simply measuring for the existence of ethanol alcohol.

FENTANYL (FEN)

Fentanyl is a synthetic opioid. It has the brand names of Sublimaze, Actiq, Durogestic, Fentora and others. The Fentanyl drug is approximately 100 times more potent than morphine, with 100 micrograms of fentanyl approximately equivalent to 10 mg. of morphine or 75 mg. of meperidine in analgesic activity. The Fentanyl drug is a potent narcotic analgesic with rapid onset and short duration of action. Historically, the fentanyl drug has been used to treat chronic breakthrough pain and is commonly used pre-procedures. Illicit use of pharmaceutical fentanyl drugs first appeared in the mid-1970s. Because the effects of the fentanyl drug last for only a very short time, it is even more addictive than heroin. Regular users may become addicted very quickly. The Fentanyl drug is much more potent than heroin, and tends to produce significantly worse respiratory depression, making it somewhat more dangerous than heroin to users. Overdose of the fentanyl drug has caused death. In the United States, the fentanyl drug is classified as a Schedule II controlled substance.

GABAPENTIN (GAB)

Gabapentin is an anti-epileptic drug, also called an anticonvulsant. It affects chemicals and nerves in the body that are involved in the cause of seizures and some types of pain. Gabapentin is used in adults to treat neuropathic pain (nerve pain) caused by herpes virus or shingles (herpes zoster). In epilepsy, it may be used for those with partial seizures.It is recommended as one of a number of first line medications for the treatment of neuropathic pain in diabetic neuropathy, postherpetic neuralgia, and central neuropathic pain. Common side effects include sleepiness and dizziness. Serious side effects may include an increased risk of suicide, aggressive behaviour, and drug reaction with eosinophilia and systemic symptoms.

HYDROCODONE (HCD)

Hydrocodone is used to treat moderate to severe pain, although it is often prescribed to treat mild pain as well. In liquid formulations, it is used as an antitussive to treat cough. In one study comparing the potency of hydrocodone to that of oxycodone, it was found that it took 50% more hydrocodone to achieve the same degree of miosis (pupillary contraction). The investigators interpreted this to mean that oxycodone is about 50% more potent than hydrocodone.

However, in a study of emergency department patients with fractures, it was found that an equal amount of either drug provided about the same degree of pain relief, indicating that there is little practical difference between them when used for that purpose. Some references state that the analgesic action of hydrocodone begins in 20–30 minutes and lasts about 4–8 hours. The manufacturer's information says onset of action is about 10–30 minutes and duration is about 4–6 hours. Recommended dosing interval is 4–6 hours.

HYDROMORPHONE (HMO)

Hydromorphone, also known as dihydromorphinone, is a centrally acting pain medication of the opioid class. It is made from morphine. It works by changing the way the brain and nervous system respond to pain. Hydromorphone extended-release tablets are used to relieve severe pain in people who are expected to need pain medication around the clock for a long time and who cannot be treated with other medications. Hydromorphone extended-release tablets should only be used to treat people who are tolerant (used to the effects of the medication) to opioid medications because they have taken this type of medication for at least one week and should not be used to treat mild or moderate pain, short-term pain, pain after an operation or medical or dental procedure, or pain that can be controlled by medication that is taken as needed.

KETAMINE (KET

Ketamine is a short-acting "dissociative" anesthetic due to its ability to separate perception from sensation. It also has hallucinogenic and painkilling qualities that seem to affect people in very different ways. Ketamine is chemically related to PCP ('Angel Dust'). Ketamine is occasionally administered to people but, more commonly, is used by vets for pet surgery. Generally street K is most often diverted in liquid form from vets' offices or medical suppliers. Ketamine generally takes 1-5 minutes to take effect. Snorted ketamine takes a little longer at 5-15 minutes. Depending on how much and how recently one has eaten, oral ketamine can take between 5 and 30 minutes to take effect. The primary effects of ketamine last approximately a 30-45 minutes if injected, 45-60 minutes when snorted, and 1-2 hours if used orally. The Drug Enforcement Administration reports that the drug can still affect the body for up to 24 hours.

KRATOM (KRA)

Kratom leaves produce narcotic-like effects when smoked, chewed, or drank as a suspension, which have recently attracted significant attention due to increased use in Western cultures as an alternative medicine. It is used in therapy for opiate addiction and chronic pain management. The addiction potential and adverse health consequences are becoming an important issue for health authorities. Extensive use of kratom results in prolonged sleep. The withdrawal symptoms include hostility, aggression, muscle pain and inability to work.

SYNTHETIC MARIJUANA (K2)

Synthetic Marijuana or K2 is a psychoactive herbal and chemical product that, when consumed, mimics the effects of Marijuana. It is best known by the brand names K2 and Spice, both of which have largely become genericized trademarks used to refer to any synthetic Marijuana product. The studies suggest that synthetic marijuana intoxication is associated with acute psychosis, worsening of previously stable psychotic disorders, and also may have the ability to trigger a chronic (long-term) psychotic disorder among vulnerable individuals such as those with a family history of mental illness

Elevated levels of urinary metabolites are found within hours of exposure and remain detectable for 72 hours after smoking (depending on usage/dosage).

As of March 1, 2011, five cannabinoids, JWH-018, JWH-073, CP-47, JWH-200 and cannabicyclo hexanol are now illegal in the US because these substances have the potential to be extremely harmful and, therefore, pose an imminent hazard to the public safety. JWH-018 was developed and evaluated in basic scientific research to study structure activity relationships related to the cannabinoid receptors. JWH-073 has been identified in numerous herbal products, such as "Spice", "K2", K3" and others. These products may be smoked for their psychoactive effects.

K3 (AB-PINACA

AB-Pinaca is a compound that was first identified as a component of synthetic cannabis products in Japan in 2012. AB-Pinaca acts as a potent agonist for the CB₁ receptor ($K_i = 2.87$ nM, EC₅₀ = 1.2 nM) and CB₂ receptor ($K_i = 0.88$ nM, EC₅₀ = 2.5 nM) and fully substitutes for Δ^9 -THC in rat discrimination studies, while being 1.5x more potent. There have been a number of reported cases of deaths and hospitalizations in relation to this synthetic cannabinoid.

LYSERGIC ACID DIETHYLAMIDE (LSD)

D-lysergic acid diethylamide (LSD) is the most potent hallucinogenic substance known to man. Dosages of LSD are measured in micrograms, or millionths of a gram. By comparison, dosages of cocaine and heroin are measured in milligrams, or thousandths of a gram. Compared to other hallucinogenic substances, LSD is 100 times more potent than psilocybin and psilocin and 4,000 times more potent than mescaline. The dosage level that will produce a hallucinogenic effect in humans generally is considered to be 25 micrograms. Over the past several years, the potency of LSD obtained during drug law enforcement operations has ranged between 20 and 80 micrograms per dosage unit. The Drug Enforcement Administration (DEA) recognizes 50 micrograms as the standard dosage unit equivalency.

MARIJUANA (THC)

THC (Δ^9 -tetrahydrocannabinol) is the primary active ingredient in cannabinoids (marijuana). When smoked or orally administered, it produces euphoric effects. Users have impaired short term memory and slowed learning. They may also experience transient episodes of confusion and anxiety. Long term relatively heavy use may be associated with behavioral disorders. The peak effect of smoking marijuana occurs in 20-30 minutes and the duration is 90-120 minutes after one cigarette. Elevated levels of urinary metabolites are found within hours of exposure and remain detectable for 3-10 days after smoking. The main metabolite excreted in the urine is 11-nor- Δ^9 -tetrahydrocannabinol-9-carboxylic acid (Δ^9 -THC-COOH).

METHADONE (MTD

Methadone is a narcotic analgesic prescribed for the management of moderate to severe pain and for the treatment of Morphine dependence (heroin, Vicodin, Percocet, Morphine). The pharmacology of Oral Methadone is very different from IV Methadone. Oral Methadone is partially stored in the liver for later use. IV Methadone acts more like heroin. In most states you must go to a pain clinic or a Methadone maintenance clinic to be prescribed Methadone. Methadone is a long acting pain reliever producing effects that last from twelve to forty-eight hours. Ideally, Methadone frees the client from the pressures of obtaining illegal heroin, from the dangers of injection, and from the emotional roller coaster that most opiates produce. Methadone, if taken for long periods and at large doses, can lead to a very long withdrawal period. The withdrawals from Methadone are more prolonged and troublesome than those provoked by heroin cessation, yet the substitution and phased removal of methadone is an acceptable method of detoxification for patients and therapists.

2-Ethylidine-1.5-dimethyl-3.3-diphenylpyrrolidine (EDDP)

EDDP istheprimarymetaboliteofmethadone. Methadoneis a controlled substance and is used for detoxification and maintenance of opiate-dependent patients. Patients on methadone maintenance may exhibit methadone (parent) levels that account for 5-50% of the dosage and 3-25% of EDDP in urinary excretion during the first 24 hours. The tampering of specimens by spiking the urine with methadone can be prevented. Also, renal clearance of EDDP is not affected by urinary pH;

therefore the EDDP test provides a more accurate result of methadone ingestion than the methadone test. Methadone is an unusual drug in a sense that its primary urinary metabolites (EDDP and EMDP) are cyclic in structure. Thus, theyarevery difficult to detect with immunoassays targeted to the native compound. Exacerbating this problem, there is a subsection of the population classified as "extensive metabolizers" of methadone. In these individuals, a urine specimen may not contain enough parent methadone to yield a positive drug screen even if the individual is in compliance with their methadone maintenance.

METHAMPHETAMINE (MET, mAMP)

Methamphetamine is an addictive stimulant drug that strongly activates certain systems in the brain. Methamphetamine is closely related chemically to amphetamine, but the central nervous system effects of Methamphetamine are greater. Methamphetamine is made in illegal laboratories and has a high potential for abuse and dependence. The drug can be taken orally, injected, or inhaled. Acute higher doses lead to enhanced stimulation of the central nervous system and induce euphoria, alertness, reduced appetite, and a sense of increased energy and power. Cardiovascular responses to Methamphetamine include increased blood pressure and cardiac arrhythmias. More acute responses produce anxiety, paranoia, hallucinations, psychotic behavior, and eventually, depression and exhaustion. The effects of Methamphetamine generally last 2-4 hours and the drug has a half-life of 9-24 hours in the body. Methamphetamine is excreted in the urine as amphetamine and oxidized and delaminated derivatives. However, 10-20% of Methamphetamine is excreted unchanged. Thus, the presence of the parent compound in the urine indicates Methamphetamine use.

METHAOUALONE (MOL)

Methaqualone (Quaalude, Sopor) is a quinazoline derivative that was first synthesized in 1951 and found clinically effective as a sedative and hypnotic in 1956. It soon gained popularity as a drug of abuse and in 1984 was removed from the US market due to extensive misuse. It is occasionally encountered in illicit form, and is also available in European countries in combination with diphenhydramine (Mandrax). Methaqualone is extensively metabolized in vivo principally by hydroxylation at every possible position on the molecule. At least 12 metabolites have been identified in the urine.

METHYLENEDIOXYPYROVALERONE (MDPV)

Bath salts', a form of designer drugs, also promoted as 'plant food' or 'research chemicals', is sold mainly in head shops, on the Internet, and at other retail locations. Designer drugs were developed in recent years to subvert law enforcement and drug testing agencies and are advertised a 'legal' highs. The technical term for 'bath salts' is substituted cathinone. Substituted cathinone is synthetic, concentrated version of the stimulant chemical in Khat. Khat is a plant that is cultivated and used in East Africa and the Middle East. It has a stimulant effect on the user and can be quite dangerous. The white crystals resemble legal bathing salts, thus the name of 'bath salts'. In 2009 and 2010 there was a significant rise in the abuse of synthetic cathinone, initially in the United Kingdom and the rest of Europe, and subsequently in the US and Canada.

Established as one of the main ingredients for 'bath salts', among other synthetic stimulants like Mephedrone, Methylone, Butylone and Methedrone, MDPV started appearing around 2004 when it was popularized as a club drug, often used in combination with alcohol, GHB, cannabis and other abused drugs, for its desired effects such as euphoria, alertness, talkativeness, and sexual arousal. There are currently no prescribed used for the synthetic stimulants.

While synthetic stimulants appear to affect users in ways similar to amphetamines, ecstasy and cocaine, reports concerning aggression, tachycardia, paranoia and suicide suggest that they may be more acutely toxic. These negative effects have resulted in an increase of ER visits and hospitalizations, severe psychotic and violent episodes, self-inflicted wounds, suicide and an alarming increase in abuse-related deaths. U.S. Poison Control and National Drug Intelligence have all issued health warnings, noting nationwide emergency room visits related to these drugs. In October 2011, the DEA announced an emergency ban on MDPV, Methylone and Mephedrone, making testing for these substances more vital than ever.

METHYLPHENIDATE (MPD)

Methylphenidate (MPD) is a psychostimulant drug approved for treatment of ADHD or attention-deficit hyperactivity disorder, postural orthostatic tachycardia syndrome and narcolepsy. Methylphenidate primarily acts as a norepinephrine-dopamine reuptake inhibitor. Methylphenidate is most active at modulating levels of dopamine and to a lesser extent norepinephrine. Similar to cocaine, methylphenidate binds to and blocks dopamine transporters and norepinephrine transporters. Methylphenidate has both dopamine transporter and norepinephrine transporter binding affinity, with the dextro methylphenidate enantiomers displaying a prominent affinity for the norepinephrine transporter. Methylphenidate may also exert a neuroprotective action against theneurotoxic effects of Parkinson's disease and methamphetamine abuse. Methylphenidate taken orally has a bioavailability of 11-52% with a duration of action around 1-4 hours for instant release, 3-8 hours for sustained release, and 8-12 hours for extended release (Concerta). The half-life of methylphenidate is 2-3 hours, depending on the individual. The peak plasma time is achieved at about 2 hours

6-MONOACETYLMORPHINE (6-MAM)

6-Monoacetylmorphine (6-MAM) is one of three active metabolites of heroin (diacetylmorphine), the others being morphine and the much less active 3-acetylmorphine (3-ACM). 6-MAM is rapidly

created from heroin in the body, and then is either metabolized into morphine or excreted in the urine. Since 6-ACM is a unique metabolite to heroin, its presence in the urine confirms that heroin was the opioid used. This is significant because on a urine immunoassay drug screen, the test typically tests for morphine, which is a metabolite of a number of legal and illegal opiates/opioids such as codeine, morphine sulphate, and heroin. 6-MAM remains in the urine for no more than 24 hours so a urine specimen must be collected soon after the last heroin use, but the presence of 6-MAM guarantees that heroin was in fact used as recently as within the last day.

OPIATES (OPI

Opiate refers to any drug that is derived from the opium poppy, including the natural products, morphine and codeine, and the semi-synthetic drugs such as heroin. Opioid is more general, referring to any drug that acts on the opioid receptor. Opioid analgesics comprise a large group of substances which control pain by depressing the central nervous system. Large doses of morphine can produce higher tolerance levels, physiological dependency in users, and may lead to substance abuse. Morphine is excreted unmetabolized, and is also the major metabolic product of codeine and heroin. Morphine is detectable in the urine for several days after an opiate dose.⁴

OXYCODONE (OXY)

Oxycodone, [4,5-epoxy-14-hydroxy-3-methoxy-17-methyl-morphinan-6-one, dihydrohydroxycodein one] is a semi-synthetic opioid agonist derived from thebaine, a constituent of opium. Oxycodone is a Schedule II narcotic analgesic and is widely used in clinical medicine. The pharmacology of oxycodone is similar to that of morphine, in all respects, including its abuse and dependence liabilities. Pharmacological effects include analgesia, euphoria, feelings of relaxation, respiratory depression, constipation, papillary constriction, and cough suppression. Oxycodone is prescribed for the relief of moderate to high pain under pharmaceutical trade names as OxyContin® (controlled release), OxyIR®, OxyFast® (immediate release formulations), or Percodan® (aspirin) and Percocet® (acetaminophen) that are in combination with other nonnarcotic analgesics. Oxycodone's behavioral effects can last up to 5 hours. The controlled-release product, OxyContin®, has a longer duration of action (8-12 hours).

PHENCYCLIDINE (PCP)

Phencyclidine, also known as PCP or Angel Dust, is a hallucinogen that was first marketed as a surgical anesthetic in the 1950's. It was removed from the market because patients receiving it became delirious and experienced hallucinations. Phencyclidine is used in powder, capsule, and tablet form. The powder is either snorted or smoked after mixing it with marijuana or vegetable matter. Phencyclidine is most commonly administered by inhalation but can be used intravenously, intra-nasally, and orally. After low doses, the user thinks and acts swiftly and experiences mood swings from euphoria to depression. Self-injurious behavior is one of the devastating effects of Phencyclidine. PCP can be found in urine within 4 to 6 hours after use and will remain in urine for 7 to 14 days, depending on factors such as metabolic rate, user's age, weight, activity, and diet. Phencyclidine is excreted in the urine as an unchanged drug (4% to 19%) and conjugated metabolites (25% to 30%).

PROPOXYPHENE (PPX)

Propoxyphene (PPX) is a mild narcotic analgesic found in various pharmaceutical preparations, usually as the hydrochloride or napsylate salt. These preparations typically also contain large amounts of acetaminophen, aspirin, or caffeine. Peak plasma concentrations of propoxyphene are achieved from 1 to 2 hours post dose. In the case of overdose, propoxyphene blood concentrations can reach significantly higher levels. In human, propoxyphene is metabolized by N-demethylation to yield norpropoxyphene. Norpropoxyphene has a longer half-life (30 to 36 hours) than parent propoxyphene (6 to 12 hours). The accumulation of norpropoxyphene seen with repeated doses may be largely responsible for resultant toxicity.

TRICYCLIC ANTIDEPRESSANTS (TCA)

TCA (Tricyclic Antidepressants) are commonly used for the treatment of depressive disorders. TCA overdoses can result in profound central nervous system depression, cardiotoxicity and anticholinergic effects. TCA overdose is the most common cause of death from prescription drugs. TCAs are taken orally or sometimes by injection. TCAs are metabolized in the liver. Both TCAs and their metabolites are excreted in urine mostly in the form of metabolites for up to ten days.

TRAMADOL (TRA)

Tramadol is a quasi-narcotic analgesic used in the treatment of moderate to severe pain. It is a synthetic analog of codeine, but has a low binding affinity to the mu-opioid receptors. It has been prescribed off-label for the treatment of diabetic neuropathy and restless leg syndrome. Large doses of Tramadol could develop tolerances and physiological dependency and lead to its abuse. Both Δ (d) and L forms of the isomers are controlled substances. Approximately 30% of the dose is excreted in the urine as unchanged drug, whereas 60% is excreted as metabolites. The major pathways appear to be N- and O- demethylation, glucoronidation or sulfation in the liver

ALCOHOL (ALC)

Excess or inappropriate consumption of alcohol is a common and pervasive social problem. It is a contributory factor to many accidents, injuries and medical conditions. Screening of individuals for alcohol consumption is an important method for the identification of individuals who might be at

risk due to alcohol use or intoxication. Screening is also an important deterrent against inappropriate alcohol consumption. The blood alcohol concentration at which a person becomes impaired is variable dependent on the individual. Parameters specific to the individual such as physical size, weight, activity level, eating habits and alcohol tolerance all affect the level of impairment. Determination of ethyl alcohol in urine, blood and saliva is commonly used for measuring legal impairment, alcohol poisoning, etc. Gas chromatography techniques and enzymatic methods are commercially available for the determination of ethyl alcohol in human fluids. Alcohol Test is designed to detect ethyl alcohol in urine specimens.

ADULTERANT TESTS (SPECIMEN VALIDITY TESTS) SUMMARY

The Adulterant Test Strip contains chemically treated reagent pads. Observation of the color change on the strip compared to the color chart provides a semi-quantitative screen for Oxidants, Specific Gravity, pH, Creatinine, Nitrite and Glutaraldehyde in human urine which can help to assess the integrity of the urine specimen.

Adulteration is the tampering of a urine specimen with the intention of altering the test results. The use of adulterants in the urine specimen can cause false negative results by either interfering with the test and/or destroying the drugs present in the urine. Dilution may also be used to produce false negative drug test results. To determine certain urinary characteristics such as specific gravity and pH, and to detect the presence of oxidants, Nitrite, Glutaraldehyde and Creatinine in urine are considered to be the best ways to test for adulteration or dilution.

- Oxidants (OX): Tests for the presence of oxidizing agents such as bleach and peroxide in the urine.
- Specific Gravity (S.G.): Tests for sample dilution. Normal levels for specific gravity will range from 1.003 to 1.030. Specific gravity levels of less than 1.003 or higher than 1.030 may be an indication of adulteration or specimen dilution.
- pH: tests for the presence of acidic or alkaline adulterants in urine. Normal pH levels should be in the range of 4.0 to 9.0. Values below pH 4.0 or above pH 9.0 may indicate the sample has been altered
- Nitrite (NIT): Tests for commercial adulterants such as Klear and Whizzies. Normal urine specimens should contain no trace of nitrite. Positive results for nitrite usually indicate the presence of an adulterant.
- Glutaraldehyde (GLU): Tests for the presence of an aldehyde. Glutaraldehyde is not normally found in a urine specimen. Detection of glutaraldehyde in a specimen is generally an indicator of adulteration.
- Creatinine (CRE): Creatinine is one way to check for dilution and flushing, which are the most common mechanisms used in an attempt to circumvent drug testing. Low creatinine may indicate dilute urine.

PRINCIPLE

(1) The One Step Multi-Drug Screen Test Dip Card (Urine) is an immunoassay based on the principle of competitive binding. Drugs which may be present in the urine specimen compete against their respective drug conjugate for binding sites on their specific antibody.

During testing, a urine specimen migrates upward by capillary action. A drug, if present in the urine specimen below its cut-off concentration, will not saturate the binding sites of its specific antibody coated on the particles. The antibody coated particles will then be captured by the immobilized drug conjugate and a visible colored line will show up in the test line region of the specific drug strip. The colored line will not form in the test line region if the drug level is above its cut-off concentration because it will saturate all the binding sites of the antibody coated on the particles.

A drug-positive urine specimen will not generate a colored line in the specific test line region of the strip because of drug competition, while a drug-negative urine specimen or a specimen containing a drug concentration less than the cut-off will generate a line in the test line region. To serve as a procedural control, a colored line will always appear at the control line region indicating that proper volume of specimen has been added and membrane wicking has occurred.

(2) Alcohol Test: A pad coated with enzymes, turns to color shades of green and blue on contact with alcohol in urine. The alcohol pad employs a solid phase chemistry which uses the following highly specific enzymatic reaction:

$$\begin{array}{ccc} CH_3CH_2OH + O_2 & \xrightarrow{Alcohol \, Oxidase} & CH_3CHO + H_2O_2 \\ H_2O_2 + DH_2 & \xrightarrow{Peroxidase} & D + 2H_2O \\ \end{array}$$

REAGENTS

Each test line in the test panel contains mouse monoclonal antibody-coupled particles and corresponding drug-protein conjugates. A goat antibody is employed in each control line.

ADULTERANT TESTS(SPECIMEN VALIDITY TEST) REAGENTS

Adulteration Pad	Reactive Indicator	Buffers and Non-reactive Ingredients
Oxidants (OX)	0.30%	99.70%
Specific Gravity (S.G.)	0.21%	99.79%

pH	0.06%	99.94%
Nitrite (NIT)	0.06%	99.94%
Glutaraldehyde (GLU)	0.02%	99.98%
Creatinine (CRE)	0.03%	99.97%

PRECAUTIONS

- For forensic use only.
- Do not use after the expiration date.
- The Test Dip Card should remain in the sealed pouch until use.
- All specimens should be considered potentially hazardous and handled in the same manner as an infectious agent.
- The used Test Dip Card should be discarded according to local regulations.

STORAGE AND STABILITY

Store as packaged in the sealed pouch either at room temperature or refrigerated (2-30°C). The test dip card is stable through the expiration date printed on the sealed pouch. The test dip card must remain in the sealed pouch until use. Keep away from direct sunlight, moisture and heat. **DO NOT FREEZE.** Do not use beyond the expiration date.

SPECIMEN COLLECTION AND PREPARATION

WHEN TO COLLECT URINE FOR THE TEST?

The minimum detection time is 2-7 hours, so you may collect urine samples 2-7 hours after suspected drug use.

HOW TO COLLECT URINE?

- 1. Urinate directly into the provided urine cup.
- 2. Open the Labeled Vial and carefully pour the urine specimens from the urine cup into the Labeled Vial. Fill the vial to about two thirds (2/3) full and tightly close the cap. This Labeled Vial urine sample is for shipping to the laboratory for confirmation testing. Make sure that the number on the Labeled Vial matches your personal Identification Number.
- 3. The residual urine sample in the urine cup is for your self-testing.

Specimen Storag

Urine specimens may be stored at 2-8°C for up to 48 hours prior to testing. For prolonged storage, specimens may be frozen and stored below -20°C. Frozen specimens should be thawed and mixed well before testing.

MATERIALS

Materials Provided

Test dip card

- Package insert
- · Color chart card for adulterant interpretation (when applicable)
- · Color chart card for alcohol (when applicable)

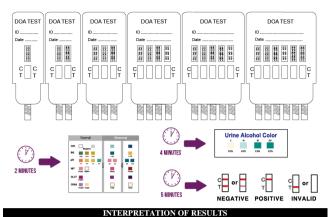
Materials Required But Not Provided

• Timer

DIRECTIONS FOR USE

Allow the test dip card, and urine specimen to come to room temperature [15-30°C (59-86°F)] prior to testing.

- 1) Remove the test dip card from the foil pouch.
- 2) Remove the cap from the test dip card. Label the dip card with patient or control identifications.
- Immerse the absorbent tip into the urine sample for 10-15 seconds. Urine sample should not touch the plastic dip card.
- Replace the cap over the absorbent tip and lay the dip card flatly on a non-absorptive clean surface.
- 5) Read the adulteration strip at 2 minutes by comparing the colors on the adulteration strip to the enclosed color chart. If the result indicates adulteration, do not interpret the drug test results. Fither retest the urine or collect another specimen.
- Read the alcohol strip in 4 minutes by comparing the colors on the alcohol strip to the enclosed color chart.
- Read the drug strip results at 5 minutes. DO NOT INTERPRET RESULT AFTER 5 MINUTES.



INTERFRETATION OF RESULT

(Please refer to the illustration above)

NEGATIVE:* Two lines appear. One red line should be in the control region (C), and another apparent red or pink line adjacent should be in the test region (Drug/T). This negative result indicates that the drug concentration is below the detectable level.

*NOTE: The shade of red in the test line region (Drug/T) will vary, but it should be considered negative whenever there is even a faint pink line.

POSITIVE: One red line appears in the control region (C). No line appears in the test region (Drug/T). This positive result indicates that the drug concentration is above the detectable level.

INVALID: Control line fails to appear. Insufficient specimen volume or incorrect procedural techniques are the most likely reasons for control line failure. Review the procedure and repeat the test using a new test panel. If the problem persists, discontinue using the lot immediately and contact your manufacturer.

Note: There is no meaning attributed to line color intensity or width.

A preliminary positive test result does not always mean a person took illegal drugs and a negative test result does not always mean a person did not take illegal drugs. There are a number of factors that influence the reliability of drug tests. Certain drugs of abuse tests are more accurate than others

IMPORTANT: The result you obtained is called preliminary for a reason. The sample must be tested by laboratory in order to determine if a drug of abuse is actually present. Send any sample which does not give a negative result to a laboratory for further testing.

What Is A False Positive Test?

The definition of a false positive test would be an instance where a substance is identified incorrectly by One Step Multi-Drug Screen Urine Test. The most common causes of a false positive test are cross reactants. Certain foods and medicines, diet plan drugs and nutritional supplements may cause a false positive test result with this product.

What Is A False Negative Test?

The definition of a false negative test is that the initial substance is present but isn't detected by One Step Multi-Drug Screen Urine Test. If the sample is diluted, or the sample is adulterated that may cause false negative result.

ALCOHOL/ADULTERANT INTERPRETATION

(Please refer to the color chart)

Semi-quantitative results are obtained by visually comparing the reacted color blocks on the strip to the printed color blocks on the color chart. No instrumentation is required.

QUALITY CONTROL

A procedural control is included in the test. A colored line appearing in the control line region (C) is considered an internal procedural control. It confirms sufficient specimen volume, adequate membrane wicking and correct procedural technique.

LIMITATIONS

- The One Step Multi-Drug Screen Test Dip Card (Urine) provides only a qualitative, preliminary analytical result. A secondary analytical method must be used to obtain a confirmed result. Gas chromatography/mass spectrometry (GC/MS) is the preferred confirmatory method.
- There is a possibility that technical or procedural errors, as well as other interfering substances in the urine specimen may cause erroneous results.
- Adulterants, such as bleach and/or alum, in urine specimens may produce erroneous results regardless of the analytical method used. If adulteration is suspected, the test should be repeated with another urine specimen.

- A positive result does not indicate level or intoxication, administration route or concentration in urine.
- A negative result may not necessarily indicate drug-free urine. Negative results can be obtained when drug is present but below the cut-off level of the test.
- The test does not distinguish between drugs of abuse and certain medications.
- 7. A positive result might be obtained from certain foods or food supplements.

PERFORMANCE CHARACTERISTICS

Accuracy

80 clinical urine specimens were analyzed by GC-MS and by the **One Step Multi-Drug Screen Test Dip Card (Urine)**. Each test was performed by three operators. Samples were divided by concentration into five categories: drug-free, less than half the cutoff, near cutoff negative, near cutoff positive, and high positive. Results were as follows:

Specimen	AMP	AMP500	AMP300	BAR	BAR200	BZC	BZO200	BZO150
Positive	91.7%	95.8%	96.7%	95.0%	94.2%	91.79	6 92.5%	92.6%
Negative	100%	100%	100%	100%	100%	100%	100%	100.0%
Total	95.8%	97.9%	98.3%	97.5%	97.1%	95.89	6 96.3%	96.3%
Specimen	BUP	BUP 5	COC	COC150	COC100	COT	MDMA150	MDMA50
Positive	93.3%	92.8%	95.8%	95.0%	95.2%	92.5%	99.1%	97.3%
Negative	100%	100%	100%	100%	100%	100%	100.0%	100.0%
Total	96.7%	96.4%	97.9%	97.5%	97.6%	96.3%	99.6%	98.7%
Specimen	MDMA	ETG	ETG300	FEN	FEN200	FEN1	00 FEN50	FEN20
Positive	95.0%	98.7%	94.9%	97.5%	95.8%	93.39	6 94.6%	97.5%
Negative	100%	100.0%	100.0%	100%	100%	100%	100.0%	100%
Total	97.5%	99.4%	97.5%	98.8%	97.9%	96.79	6 97.3%	98.8%
Specimen	FEN10	GAB	GAB200	0 HCD	HMO	KET	KET100	KRA
Positive	93.3%	91.7%	>99%	91.7%	95.8%	95.89	6 91.7%	94.2%
Negative	100%	100%	>99%	100%	100%	100%	100%	100%
Total	96.7%	95.8%	>99%	95.8%	97.9%	97.99	6 95.8%	97.1%
Specimen	K2	K2 25	К3	LSD	THC	THC4	10 THC25	THC20
Positive	93.3%	95.8%	>99%	91.7%	95.8%	95.19	6 94.2%	91.7%
Negative	100%	100%	>99%	100%	100%	100%	100%	100%
Total	96.7%	97.9%	>99%	95.8%	97.9%	97.69	6 97.1%	95.8%
Specimen	MTD	MTD200	MTD50	EDDP	EDDP10	00 MET	MET500	MET300
Positive	95.0%	94.2%	95.6%	94.2%	93.3%	95%	95.8%	95.8%
Negative	100%	100%	100.0%	100%	100%	100%	100%	100%
Total	97.5%	97.1%	97.8%	97.1%	96.7%	97.59	6 97.9%	97.9%
Specimen	MQL	MDPV	MPD	6-MAN	МОР	MOP1	.00 OPI	OXY
Positive	91.7%	94.2%	98.4%	92.5%	96.7%	95.19	% 88.3%	93.3%
Negative	100%	100%	100%	100%	100%	1009	6 100%	100%
Total	95.8%	97.1%	99.2%	96.3%	98.3%	97.69	% 94.2%	96.7%
Specimen	OXY300	PCP	PPX	TCA	TRA	TRA1	00	
Positive	94.1%	91.7%	95.0%	95.0%	93.3%	95.79	%	
Negative	100%	100%	100%	100%	100%	100.0	%	
Total	97.1%	95.8%	97.5%	97.5%	96.7%	97.99	1	

Analytical Sensitivity

Total 150 samples equally distributed at concentrations of -50% Cut-Off; -25% Cut-Off; Cut-Off; +25% Cut-Off; +50% Cut-Off; +50% Cut-Off; +50% Cut-Off were tested using three different lots of each dip card by three different operators. Results were all positive at and above +25% Cut-Off and all negative at and below -25% Cut-Off for Amphetamine, Barbiturates, Benzodiazepines, Buprenorphine, Cocaine, Cotinine, Ecstasy, Ethyl Glucuronide, Fentanyl, Gabapentin, Hydrocodone, Hydromorphone, Ketamine, Kratom, K2 (Synthetic Cannabinoid), K3 (AB-Pinaca), Lysergic acid diethylamide, Marijuana, Methadone, EDDP (Methadone Metabolites), Methamphetamine, Methaqualone, Methylenedioxypyrovalerone, Methylphenidate, 6-Monoacetylmorphine, Opiates, Oxycodone, Phencyclidine, Propoxyphene, Tricyclic Antidepressants and Tramadol. The cut-off value for the dip card is verified.

Analytical Specificity

The following table lists compounds that are positively detected in urine by the **One Step Multi-Drug Screen Test Dip Card (Urine)** at 5 minutes.

Multi-Drug Screen Test Dip Card (Urine) at 5 minutes.	
Drug	Concentration (ng/ml)
AMPHETAMINE (AMP)	
D-Amphetamine	1,000
D,L - Amphetamine (Amphetamine Sulfate)	1,000
Phentermine	1,250
(+/-)-4-Hydroxyamphetamine HCL	600
L-Amphetamine	20,000
3,4-Methylenedioxyamphetamine HCI (MDA)	1,500
d-Methamphetamine	>100,000 ng/mL
1-Methamphetamine	>100,000 ng/mL
ephedrine	>100,000 ng/mL
3,4-Methylenedioxyethylamphetamine (MDE)	>100,000 ng/mL
3,4-methylenedioxy-methamphetamine (MDMA)	>100,000 ng/mL
AMPHETAMINE (AMP500)	
D-Amphetamine	500
D,L-Amphetamine	750
L-Amphetamine	16,000
Phentermine	650
(+/-)-Methylenedioxyamphetamine (MDA)	800
d-Methamphetamine	>100,000
1-Methamphetamine	>100,000
ephedrine	>100,000
3,4-Methylenedioxyethylamphetamine (MDE)	>100,000
3,4-methylenedioxy-methamphetamine (MDMA)	>100,000
AMPHETAMINE (AMP300)	
D-Amphetamine	300
D,L-Amphetamine	450
L-Amphetamine	9,000
Phentermine	450
(+/-)-Methylenedioxyamphetamine (MDA)	600
BARBITURATES (BAR)	
Secobarbital	300
Amobarbital	300
Alphenal	750
Aprobarbital	250
Butabarbital	2,500
Butethal	2,500
Cyclopentobarbital	500
Pentobarbital	2,500
Phenobarbital	25,000
BARBITURATES (BAR200)	
Secobarbital	200
Amobarbital	200
Alphenal	500
Aprobarbital	200
Butabarbital	2,000
Butethal	2,000
Butalbital	2,000
Cyclopentobarbital	300
Pentobarbital	2,000
BENZODIAZEPINES (BZO)	
Alprazolam	200

Drug	Concentration (ng/ml)
Bromazepam	1,560
Chlordiazepoxide HCL	1,560
Clobazam	100
Clonazepam	780
Clorazepate Dipotassium	200
Delorazepam	1,560
Desalkylflurazepam	400
Diazepam	200
Estazolam	2,500
Flunitrazepam	400
a-Hydroxyalprazolam	1260
(±) Lorazepam	1,560
RS-Lorazepam glucuronide	160
Midazolam	12,500
Nitrazepam	100
Norchlordiazepoxide	200
Nordiazepam	400
Oxazepam	300
Temazepam	100
Triazolam	2,500
BENZODIAZEPINES (BZO200)	
Alprazolam	200
Bromazepam	1,000
Chlordiazepoxide HCL	1,000
Clobazam	80
Clonazepam	500
Clorazepate Dipotassium	100
Delorazepam	1,000
Desalkylflurazepam	300
Diazepam	100
Estazolam	2,000
Flunitrazepam	300 840
a-Hydroxyalprazolam	1,000
(±) Lorazepam RS-Lorazepam glucuronide	100
Midazolam	10,000
Nitrazepam	100
Norchlordiazepoxide	100
Nordiazepam	300
Oxazepam	200
Temazepam	800
Triazolam	2,000
	,
BENZODIAZEPINES (BZO150)	
Alprazolam	150
Bromazepam	750
Chlordiazepoxide HCL	750
Clobazam	60
Clonazepam	375
Clorazepate Dipotassium	75
Delorazepam	750
Desalkylflurazepam	225
Diazepam	75
Estazolam	1,500
Flunitrazepam	225
a-Hydroxyalprazolam	630
(±) Lorazepam	750
RS-Lorazepam glucuronide	75

Drug	Concentration (ng/ml)
Midazolam	7,500
Nitrazepam	75
Norchlordiazepoxide	75
Nordiazepam	225
Oxazepam	150
Temazepam	600
Triazolam	1,500
BUPRENORPHINE (BUP)	
Buprenorphine	10
Norbuprenorphine	20
<u> </u>	
BUPRENORPHINE (BUP5)	
Buprenorphine	5
Norbuprenorphine	10
Trotouprenorphine	
COCAINE (COC)	
Benzoylecogonine	300
Cocaethylene	300
CocaineHCl	300
Commercia	300
COCAINE (COC150)	
	150
Benzoylecogonine Cocaethylene	2,500
Cocaine	500
	12,500
Ecgonine	
Ecgonine methylester	50,000
COCADIE (COCION)	
COCAINE (COC100)	100
Benzoylecogonine	100
Cocaethylene	1,667
Cocaine	334
Ecgonine	8,334
Ecgonine methylester	33,334
COTININE (COT)	
Cotinine	200
Nicotine	6,250
ECSTASY(MDMA)	
D,L-3,4-Methylenedioxymethamphetamine (MDMA)	500
3,4-Methylenedioxyamphetamine HCI (MDA)	3,000
3,4-Methylenedioxyethyla-amphetamine (MDEA)	300
d-methamphetamine	2500
d-amphetamine	>100,000
l-amphetamine	>100,000
l-methamphetamine	>100,000
ECSTASY(MDMA300)	
D,L-3,4-Methylenedioxymethamphetamine (MDMA)	300
3,4-Methylenedioxyamphetamine HCI (MDA)	1,800
3,4-Methylenedioxyethyla-amphetamine (MDEA)	180
d-methamphetamine	1,500
d-amphetamine	>100,000
l-amphetamine	>100,000
l-methamphetamine	>100,000
ECSTASY(MDMA150)	
D,L-3,4-Methylenedioxymethamphetamine (MDMA)	150
2,2 3, 1 monty renearoxy medianiphetanine (MDMA)	100

Drug	Concentration (ng/ml)
3,4-Methylenedioxyamphetamine HCI (MDA)	900
3,4-Methylenedioxyethyla-amphetamine (MDEA)	90
d-methamphetamine	750
d-amphetamine l-amphetamine	>100,000
1-ampnetamine 1-methamphetamine	>100,000 >100,000
1 menumphetanine	×100,000
ETHYL GLUCURONIDE (EtG500)	
Ethyl-β-D-glucuronide	500
Ethyl-β-D-glucuronide-D5	500
7 1 0	
ETHYL GLUCURONIDE (EtG300)	
Ethyl-β-D-glucuronide	300
Ethyl-β-D-glucuronide-D5	300
FENTANYL (FEN)	
Norfentanyl	20
Fentanyl	300
ENERGINA NINCE (ENERGINA)	
FENTANYL (FEN50)	50
Norfentanyl Fontanyl	1,000
Fentanyl	1,000
NORFENTANYL (FEN20)	
Norfentanyl	20
Fentanyl	300
*	
NORFENTANYL (FEN10)	
Norfentanyl	10
Fentanyl	150
FENTANYL (FEN200)	
Norfentanyl	15
Fentanyl	200
Sufentanyl	50,000
Fenfluramine	50,000
THE STATE OF THE S	
FENTANYL (FEN100)	10
Norfentanyl Fentanyl	10
Buspirone	>100
Sufentanyl	25,000
Fenfluramine	25,000
	-,
GABAPENTIN (GAB)	
Gabapentin	1,000
Pregabalin	40,000
Ibupyofen	4,500
Triazolam	30,000
Bilirubin	50,000
Diflunisal	10,000
GABAPENTIN (GAB2000)	2.000
Gabapentin	2,000
Pregabalin	50,000
Ibupyofen Trionalom	10,000
Triazolam Bilirubin	90,000
DIII UUIII	20,000

Drug	Concentration (ng/ml)
HYDROCODONE (HCD)	
Dihydrocodeine HCL	312.5
EthylMorphine	10,000
Hydrocodone	10
Hydromorphone	2,500
Levorphanol	10,000
Oxymorphone-D3	10,000
Codeine	2,500
Heroin Hydromorphone	>100,000
Oxymorphone	>100,000
6-acetylmorphine	>100,000
Nalorphine	>100,000
Norcodeine	50,000
Morphine	100,000
HYDROMORPHONE (HMO)	
Hydromorphone	300
Ranitidine	50,000
Gatifloxacin	6,250
Procaine	25,000
Morphine	12,500
Coteine Phosphate	12,500
Heroin	3,125
Naloxone hydrochloride	80,000
Naltrexone hydrochloride	781
Dihydrocodeine HCL	1,526
Hydrocodone	195
Levorphanol	50,000
Oxymorphone-D3	97.65
Codeine	6,250
Heroin Hydromorphone	6,250
Oxymorphone	24.4
6-acetylmorphine	50,000
LAAM HCl	50,000
KETAMINE (KET)	
Ketamine	1,000
Norketamine	3,000
Methoxy-amphetamine	12,500
Promethazine	25,000
4-hydroxyphenyl cyclohexyl piperidine	50,000
KETAMINE (KET)	
Ketamine (KE1)	100
Norketamine	100
Methoxy-amphetamine	1,250
Promethazine	2,500
4-hydroxyphenyl cyclohexyl piperidine	5,000
VDATOM (VDA)	
KRATOM (KRA) Mitraggnine	250
Mitragynine Mitragynine Metabolite	250 250
7-Hydroxymitragynine	600
Bilirubin	100,000
11-Hydroxy-Δ9-Tetrahydrocannabinol	80,000
	50,000
K2 (SYNTHETIC CANNABINOID)	
JWH-018 5-Pentanoic acid metabolite	50

70	1
Drug	Concentration (ng/ml)
JWH-018 5-Hydroxypentyl metabolite	500
JWH-018 4-Hydroxypentyl metabolite	400
JWH-018 N-(4-hydroxypentyl) metabolite solution	5,000
JWH-019 5-hydroxyhexylmetabolite	<10,000
JWH-019 6-Hydroxyhexyl	5,000
JWH-073 4-butanoic acid metabolite	50
JWH-073 4-Hydroxybutyl metabolite	500
JWH-210 5-Hydroxypentyl metabolite solution	<10,000
JWH-122 5-Hydroxypentyl metabolite solution	<10,000
Spice Cannabinoid Mix 3 solution	<10,000
JWH-122 4-Hydroxypentyl metabolite solution	<10,000
JWH-122 4-Hydroxypentyl metabolite-D5 solution	<10,000
JWH-019 5-hydroxyhexylmetabolite	<10,000
JWH-018 N-(4-hydroxypentyl) metabolite solution	<10,000
JWH-073 N-(3-Hydroxybutyl) metabolite solution	<10,000
K2 (SYNTHETIC CANNABINOID) 25ng/ml	
JWH-018 5-Pentanoic acid metabolite	25
JWH-018 5-Hydroxypentyl metabolite	250
JWH-018 4-Hydroxypentyl metabolite	200
JWH-018 N-(4-hydroxypentyl) metabolite solution	2,500
JWH-019 5-hydroxyhexylmetabolite	<10,000
JWH-019 6-Hydroxyhexyl	2,500
JWH-073 4-butanoic acid metabolite	25
JWH-073 4-Hydroxybutyl metabolite	250
JWH-210 5-Hydroxypentyl metabolite solution	<10,000
JWH-122 5-Hydroxypentyl metabolite solution	<10,000
Spice Cannabinoid Mix 3 solution	<10,000
JWH-122 4-Hydroxypentyl metabolite solution	<10,000
JWH-122 4-Hydroxypentyl metabolite-D5 solution	<10,000
JWH-019 5-hydroxyhexylmetabolite	<10,000
JWH-018 N-(4-hydroxypentyl) metabolite solution	<10,000
JWH-073 N-(3-Hydroxybutyl) metabolite solution	<10,000
3W11-073 IV-(3-Hydroxybddyf) metabolite solution	<10,000
K3 (AB-PINACA)	
AB-Pinaca (K3)	10
AB-FUBINACA metabolite	
AD DINACA & Hudeovernoutel motobolito	10,000
AB-PINACA 5-Hydroxypentyl metabolite	3
AB-PINACA 4-Hydroxypentyl metabolite	3 3
AB-PINACA 4-Hydroxypentyl metabolite UR-144 S-Hydropentyl metabolite	3 3 50,000
AB-PINACA 4-Hydroxypentyl metabolite UR-144 S-Hydropentyl metabolite UR-144 5-Pentanoic Acid metabolite	3 3 50,000 5000
AB-PINACA 4-Hydroxypentyl metabolite UR-144 S-Hydropentyl metabolite UR-144 5-Pentanoic Acid metabolite UR-144 4-Hydroxypentyl metabolite	3 3 50,000 5000 40,000
AB-PINACA 4-Hydroxypentyl metabolite UR-144 S-Hydropentyl metabolite UR-144 5-Pentanoic Acid metabolite UR-144 4-Hydroxypentyl metabolite AB-PINACA 5-Pentanoic acid metabolite	3 50,000 5000 40,000 2
AB-PINACA 4-Hydroxypentyl metabolite UR-144 S-Hydropentyl metabolite UR-144 5-Pentanoic Acid metabolite UR-144 4-Hydroxypentyl metabolite AB-PINACA 5-Pentanoic acid metabolite XLR-11	3 50,000 5000 40,000 2 70,000
AB-PINACA 4-Hydroxypentyl metabolite UR-144 S-Hydropentyl metabolite UR-144 S-Pentanoic Acid metabolite UR-144 4-Hydroxypentyl metabolite UR-144 4-Hydroxypentyl metabolite AB-PINACA 5-Pentanoic acid metabolite XLR-11 APINACA (AKB-48) 5-Hydroxypentyl metabolite	3 3 50,000 5000 40,000 2 70,000 25,000
AB-PINACA 4-Hydroxypentyl metabolite UR-144 S-Hydropentyl metabolite UR-144 S-Pentanoic Acid metabolite UR-144 4-Hydroxypentyl metabolite UR-144 4-Hydroxypentyl metabolite AB-PINACA 5-Pentanoic acid metabolite XLR-11 APINACA (AKB-48) 5-Hydroxypentyl metabolite Melatonin	3 50,000 5000 40,000 2 70,000 25,000 500,000
AB-PINACA 4-Hydroxypentyl metabolite UR-144 S-Hydropentyl metabolite UR-144 5-Pentanoic Acid metabolite UR-144 4-Hydroxypentyl metabolite UR-184 4-Hydroxypentyl metabolite AB-PINACA 5-Pentanoic acid metabolite XLR-11 APINACA (AKB-48) 5-Hydroxypentyl metabolite Melatonin MAB-CHMINACA	3 3 50,000 5000 40,000 2 70,000 25,000 500,000 2,250
AB-PINACA 4-Hydroxypentyl metabolite UR-144 S-Hydropentyl metabolite UR-144 S-Pentanoic Acid metabolite UR-144 4-Hydroxypentyl metabolite UR-144 4-Hydroxypentyl metabolite AB-PINACA 5-Pentanoic acid metabolite XLR-11 APINACA (AKB-48) 5-Hydroxypentyl metabolite Melatonin	3 50,000 5000 40,000 2 70,000 25,000 500,000
AB-PINACA 4-Hydroxypentyl metabolite UR-144 S-Hydropentyl metabolite UR-144 5-Pentanoic Acid metabolite UR-144 4-Hydroxypentyl metabolite UR-184 4-Hydroxypentyl metabolite AB-PINACA 5-Pentanoic acid metabolite XLR-11 APINACA (AKB-48) 5-Hydroxypentyl metabolite Melatonin MAB-CHMINACA	3 3 50,000 5000 40,000 2 70,000 25,000 500,000 2,250
AB-PINACA 4-Hydroxypentyl metabolite UR-144 S-Hydropentyl metabolite UR-144 S-Pentanoic Acid metabolite UR-144 4-Hydroxypentyl metabolite UR-144 4-Hydroxypentyl metabolite AB-PINACA 5-Pentanoic acid metabolite XLR-11 APINACA (AKB-48) 5-Hydroxypentyl metabolite Melatonin MAB-CHMINACA	3 3 50,000 5000 40,000 2 70,000 25,000 500,000 2,250
AB-PINACA 4-Hydroxypentyl metabolite UR-144 S-Hydropentyl metabolite UR-144 S-Pentanoic Acid metabolite UR-144 4-Hydroxypentyl metabolite UR-1A4 4-Hydroxypentyl metabolite AB-PINACA 5-Pentanoic acid metabolite XLR-11 APINACA (AKB-48) 5-Hydroxypentyl metabolite Melatonin MAB-CHMINACA AB-CHMINACA	3 3 50,000 5000 40,000 2 70,000 25,000 500,000 2,250
AB-PINACA 4-Hydroxypentyl metabolite UR-144 S-Hydropentyl metabolite UR-144 S-Pentanoic Acid metabolite UR-144 4-Hydroxypentyl metabolite UR-144 4-Hydroxypentyl metabolite AB-PINACA 5-Pentanoic acid metabolite XLR-11 APINACA (AKB-48) 5-Hydroxypentyl metabolite Melatonin MAB-CHMINACA AB-CHMINACA LYSERGIC ACID DIETHYLAMIDE (LSD)	3 3 50,000 5000 40,000 2 70,000 25,000 500,000 2,250 750
AB-PINACA 4-Hydroxypentyl metabolite UR-144 S-Hydropentyl metabolite UR-144 S-Pentanoic Acid metabolite UR-144 4-Hydroxypentyl metabolite UR-144 4-Hydroxypentyl metabolite AB-PINACA 5-Pentanoic acid metabolite XLR-11 APINACA (AKB-48) 5-Hydroxypentyl metabolite Melatonin MAB-CHMINACA AB-CHMINACA LYSERGIC ACID DIETHYLAMIDE (LSD) D-lysergic acid diethylamide	3 3 50,000 5000 40,000 2 70,000 25,000 500,000 2,250 750
AB-PINACA 4-Hydroxypentyl metabolite UR-144 S-Hydropentyl metabolite UR-144 S-Pentanoic Acid metabolite UR-144 4-Hydroxypentyl metabolite UR-144 4-Hydroxypentyl metabolite AB-PINACA 5-Pentanoic acid metabolite XLR-11 APINACA (AKB-48) 5-Hydroxypentyl metabolite Melatonin MAB-CHMINACA AB-CHMINACA LYSERGIC ACID DIETHYLAMIDE (LSD) D-lysergic acid diethylamide Fentanyl	3 3 50,000 5000 40,000 2 70,000 25,000 500,000 2,250 750
AB-PINACA 4-Hydroxypentyl metabolite UR-144 S-Hydropentyl metabolite UR-144 S-Pentanoic Acid metabolite UR-144 4-Hydroxypentyl metabolite UR-144 4-Hydroxypentyl metabolite AB-PINACA 5-Pentanoic acid metabolite XLR-11 APINACA (AKB-48) 5-Hydroxypentyl metabolite Melatonin MAB-CHMINACA AB-CHMINACA LYSERGIC ACID DIETHYLAMIDE (LSD) D-lysergic acid diethylamide Fentanyl	3 3 50,000 5000 40,000 2 70,000 25,000 500,000 2,250 750
AB-PINACA 4-Hydroxypentyl metabolite UR-144 S-Hydropentyl metabolite UR-144 S-Pentanoic Acid metabolite UR-144 4-Hydroxypentyl metabolite UR-144 4-Hydroxypentyl metabolite AB-PINACA 5-Pentanoic acid metabolite XLR-11 APINACA (AKB-48) 5-Hydroxypentyl metabolite Melatonin MAB-CHMINACA AB-CHMINACA LYSERGIC ACID DIETHYLAMIDE (LSD) D-lysergic acid diethylamide Fentanyl Norfentanyl	3 3 50,000 5000 40,000 2 70,000 25,000 500,000 2,250 750
AB-PINACA 4-Hydroxypentyl metabolite UR-144 S-Hydropentyl metabolite UR-144 S-Pentanoic Acid metabolite UR-144 4-Hydroxypentyl metabolite UR-144 4-Hydroxypentyl metabolite AB-PINACA 5-Pentanoic acid metabolite XLR-11 APINACA (AKB-48) 5-Hydroxypentyl metabolite Melatonin MAB-CHMINACA AB-CHMINACA LYSERGIC ACID DIETHYLAMIDE (LSD) D-lysergic acid diethylamide Fentanyl Norfentanyl MARIJUANA (THC)	3 3 50,000 5000 40,000 2 70,000 25,000 500,000 2,250 750 20 75 300
AB-PINACA 4-Hydroxypentyl metabolite UR-144 S-Hydropentyl metabolite UR-144 S-Pentanoic Acid metabolite UR-144 4-Hydroxypentyl metabolite UR-144 4-Hydroxypentyl metabolite AB-PINACA 5-Pentanoic acid metabolite XLR-11 APINACA (AKB-48) 5-Hydroxypentyl metabolite Melatonin MAB-CHMINACA AB-CHMINACA LYSERGIC ACID DIETHYLAMIDE (LSD) D-lysergic acid diethylamide Fentanyl Norfentanyl MARIJUANA (THC) Delta-9-Tetrahydrocannabinol	3 3 50,000 5000 40,000 2 70,000 25,000 500,000 2,250 750 20 75 300

	1
Drug	Concentration (ng/ml)
11-Hydroxy-Δ9-Tetrahydrocannabinol	5,000
11-Nor-Δ ⁸ -Tetrahydrocannabinol	50
Δ ⁸ -THC-COOH	50,000
MARIJUANA (THC40)	
Delta-9-Tetrahydrocannabinol	40,000
11-nor-delta-9-THC-carboxyglucuronide	60
(-)-11-nor-9-carboxy-delta9-THC	60
11-Nor-Δ ⁹ -Tetrahydrocannabinol	40
11-Hydroxy-Δ ⁹ -Tetrahydrocannabinol	4,000
11-Nor-Δ ⁸ -Tetrahydrocannabinol Δ ⁸ -THC-COOH	40
Δ°-THC-COOH	40,000
MADINIANA (THIC25)	
MARIJUANA (THC25) Delta-9-Tetrahydrocannabinol	25,000
11-nor-delta-9-THC-carboxyglucuronide	25,000 37.5
(-)-11-nor-9-carboxy-delta9-THC	37.5
11-Nor-Δ ⁹ -Tetrahydrocannabinol 11-Hydroxy-Δ ⁹ -Tetrahydrocannabinol	25 2,500
11-Nor- Δ^8 -Tetrahydrocannabinol	2,300
Δ8-THC-COOH	25,000
A-IIIC-COOII	25,000
MARIJUANA (THC20)	
Delta-9-Tetrahydrocannabinol	20,000
11-nor-delta-9-THC-carboxyglucuronide	30
(-)-11-nor-9-carboxy-delta9-THC	30
11-Nor-Δ ⁹ -Tetrahydrocannabinol	20
11-Hydroxy-Δ ⁹ -Tetrahydrocannabinol	2,000
11-Nor-Δ ⁸ -Tetrahydrocannabinol	20
Δ8-THC-COOH	20,000
METHADONE (MTD)	
Methadone	300
Doxylamine	5,000
METHADONE (MTD200)	
Methadone	200
PCP (Phencyclidine)	140,000
Diphenhydramine HCI	200,000
Doxylamine	40,000
EDDP perchlorate	100,000
Disopyramide	30,000
METHA DONE (MED 50)	
METHADONE (MTD 50) Methadone	50
PCP (Phencyclidine)	35,000
· ·	50,000
Diphenhydramine HCI Doxylamine	10,000
EDDP perchlorate	25,000
Disopyramide Disopyramide	7,500
Disopyrumue	. ,
EDDP (Methadone Metabolites)	
EDDP	300
Disopyramide	50,000
Methadone	>100,000
EMDP	500
EDDP100 (Methadone Metabolites)	
EDDP	100
· · · · · · · · · · · · · · · · · · ·	

Drug	Concentration (ng/ml)
Disopyramide	20,000
Methadone	>100,000
EMDP	200
METHAMPHETAMINE (mAMP)	
D-Methamphetamine	1,000
(+/-) 3,4-Methylenedioxy-n-ethylamphetamine (MDEA)	20,000
Procaine (Novocaine)	60,000
Trimethobenzamide	20,000
Methamphetamine	1,000
Ranitidine (Zantac)	50,000
(+/-) 3,4-Methylenedioxymethamphetamine (MDMA)	2,500
Chloroquine	50,000
Ephedrine	100,000
Fenfluramine	50,000
p-Hydroxymethamphetamine	10,000
METHAMBHETAMINE (MET500)	
METHAMPHETAMINE (MET500) p. Hydroxymethamphetamine	15 000
p-Hydroxymethamphetamine	15,000
I-Methamphetamine Mephentermine	4,000 25,000
d,l-Amphetamine	75,000
(1R,2S)-(-)-Ephedrine	50,000
β-Phenylethylamine	75,000
d-Methamphetamine	500
3,4-Methylenedioxymethamphetamine (MDMA)	1,000
d-Amphetamine	50,000
Chloroquine	12,500
(+/-) 3,4-Methylenedioxy-n-ethylamphetamine (MDEA)	20,000
Procaine (Novocaine)	50,000
Trimethobenzamide	20,000
Ranitidine (Zantac)	50,000
Fenfluramine	50,000
METHAMPHETAMINE (MET300)	
p-Hydroxymethamphetamine	10,000
l-Methamphetamine	3,000
Mephentermine	15,000
d,l-Amphetamine	50,000
(1R,2S)-(-)-Ephedrine	50,000
β-Phenylethylamine	50,000
d-Methamphetamine	300
3,4-Methylenedioxymethamphetamine (MDMA)	1,000
d-Amphetamine	30,000
Chloroquine	7,500
(/) 2 4 Mathalana Bannan adhalanah atamina (MDEA)	12,000
(+/-) 3,4-Methylenedioxy-n-ethylamphetamine (MDEA)	
Procaine (Novocaine)	30,000
Procaine (Novocaine) Trimethobenzamide	12,000
Procaine (Novocaine) Trimethobenzamide Ranitidine (Zantac)	12,000 30,000
Procaine (Novocaine) Trimethobenzamide	12,000
Procaine (Novocaine) Trimethobenzamide Ranitidine (Zantac) Fenfluramine	12,000 30,000
Procaine (Novocaine) Trimethobenzamide Ranitidine (Zantac) Fenfluramine METHAQUALONE (MQL)	12,000 30,000 30,000
Procaine (Novocaine) Trimethobenzamide Ranitidine (Zantac) Fenfluramine	12,000 30,000
Procaine (Novocaine) Trimethobenzamide Ranitidine (Zantac) Fenfluramine METHAQUALONE (MQL) Methaqualone	12,000 30,000 30,000
Procaine (Novocaine) Trimethobenzamide Ranitidine (Zantac) Fenfluramine METHAQUALONE (MQL) Methaqualone METHYLENEDIOXYPYROVALERONE (MDPV)	12,000 30,000 30,000 30,000
Procaine (Novocaine) Trimethobenzamide Ranitidine (Zantac) Fenfluramine METHAQUALONE (MQL) Methaqualone METHYLENEDIOXYPYROVALERONE (MDPV) 3,4-Methylenedioxypyrovalerone	12,000 30,000 30,000 30,000 300
Procaine (Novocaine) Trimethobenzamide Ranitidine (Zantac) Fenfluramine METHAQUALONE (MQL) Methaqualone METHYLENEDIOXYPYROVALERONE (MDPV)	12,000 30,000 30,000 30,000

Drug	Concentration (ng/ml)
METHAN DIVENDATE (MDD)	
METHYLPHENIDATE (MPD)	200
Methylphenidate	300
6-MONOACETYLMORPHINE (6-MAM)	+
6-Moonacetylmorphine	10
Morphine	>500,000
Codeine	>600,000
Dextromethorphan	>100,000
Dihydrocodeine	>100,000
Heroin HCl	250
Hydrocodone	>100,000
Hydromorphone	>100,000
Imipramine	>100,000
Levorphanol	>10,000
NorMeperidine	>10,000
Normorphine	>100,000
Nalorphine	>100,000
Naloxone	>100,000
Naltrexone	>100,000
Norcodeine	>100,000
Oxycodone	>100,000
Oxymorphone	>100,000
OPTIMIZE GEORY	
OPIATES (MOP)	
Morphine	300
O6-Acetylmorphine	400
Codeine	300 100
EthylMorphine Heroin	600
Hydromorphone	500
Hydrocodone	50,000
Levorphanol	1,500
Oxycodone	30,000
Procaine	15,000
Thebaine	6,240
OPIATES (MOP100)	
Morphine	100
O6-Acetylmorphine	130
Codeine	100
EthylMorphine	30
Heroin	200
Hydromorphone	160
Hydrocodone	16,000
Levorphanol	500
Oxycodone	10,000
Procaine	5,000
Thebaine	2,080
OPIATES (OPI, MOP2000)	2.000
Morphine	2,000
O6-Acetylmorphine	2,500
Codeine	1,000
EthylMorphine	250
Heroin	5,000
Undramarahana	2.500
Hydromorphone Hydrocodone	2,500 5,000

Drug	Concentration (ng/ml)
Thebaine	13,000
OXYCODONE (OXY)	
Naloxone hydrochloride	10,000
Naltrexone hydrochloride	50,000
Oxycodone	100
Hydrocodone	5,000
Hydromorphone	5,000
Oxymorphone-D3	5,000
Oxymorphone	200
N-Benzylisopropylamine	2,500
OXYCODONE (OXY300)	
Naloxone hydrochloride	30,000
Naltrexone hydrochloride	>100,000
Oxycodone	300
Hydrocodone	15,000
Hydromorphone	15,000
Oxymorphone-D3	15,000
Oxymorphone	600
N-Benzylisopropylamine	7,500
PHENCYCLIDINE (PCP)	
Phencyclidine	25
4-Hydroxy Phencyclidine	90
PROPOXYPHENE (PPX)	
Norpropoxyphene	300
d-Propoxyphene	300
Tricyclic Antidepressants (TCA)	
Nortriptyline	1,000
Amitriptyline	1,500
Clomipramine	50,000
Desipramine	5,000
Doxepine	10,000
Imipramine	10,000
Maprotiline	100,000
Nordoxepin	10,000
Promazine	50,000
Promethazine	2,500
Trimipramine Cyclobaryanina Hydrochlorida	50,000
Cyclobenzaprine Hydrochloride	5,000 50,000
Norclomipramine	50,000
TRAMADOL (TRA)	
Tramadol Tramadol	200
N-desmethyl-tramadol	500
O-desmethyl-tramadol	20,000
o desinentyi-traniadoi	20,000
TDAMADOL (TDA100)	
TRAMADUL (TRATOO)	
TRAMADOL (TRA100) Tramadol	100
Tramadol N-desmethyl-tramadol	100 250

Precision

This study is performed 2 runs/day and lasts 25 days for each format with three lots. Three operators who don't know the sample number system participate in the study. Each of the 3 operators tests 2 aliquots at each concentration for each lot per day (2 runs/day). A total of 50 determinations by each operator, at each concentration, were made. The results are given below:

Drug Conc.	Al	ИP	AM	P500	AM	P300	BA	١R	BAF	R200	BZ	O	BZC	200	BZC)150
(Cut-off range)		+	-	+	-	+		+		+	-	+		+		+
0% Cut-off	50	0	50	0	50	0	50	0	50	0	50	0	50	0	50	0
-75% Cut-off	50	0	50	0	50	0	50	0	50	0	50	0	50	0	50	0
-50% Cut-off	50	0	50	0	50	0	50	0	50	0	50	0	50	0	50	0
-25% Cut-off	50	0	50	0	50	0	50	0	50	0	50	0	50	0	50	0
Cut-off	22	28	20	30	22	28	23	27	23	27	18	32	24	26	29	21
+25% Cut-off	0	50	0	50	0	50	0	50	0	50	0	50	0	50	0	50
+50% Cut-off	0	50	0	50	0	50	0	50	0	50	0	50	0	50	0	50
+75% Cut-off	0	50	0	50	0	50	0	50	0	50	0	50	0	50	0	50
+100% Cut-off	0	50	0	50	0	50	0	50	0	50	0	50	0	50	0	50
Drug Conc.	Bl	UP	BU	J P 5	C	OC	CO	C150	co	C100) C	от	MD	MA	E	ľG
(Cut-off range)	-	+	-	+	-	+	-	+	-	+	-	+	-	+	-	+

Drug Conc.	BU	JР	BU	P5	CO	С	COO	C150	COO	C100	CO	TC	MD	MA	ET	G
(Cut-off range)	-	+	-	+	-	+	-	+	-	+	•	+		+		+
0% Cut-off	50	0	50	0	50	0	50	0	50	0	50	0	50	0	50	0
-75% Cut-off	50	0	50	0	50	0	50	0	50	0	50	0	50	0	50	0
-50% Cut-off	50	0	50	0	50	0	50	0	50	0	50	0	50	0	50	0
-25% Cut-off	50	0	50	0	50	0	50	0	50	0	50	0	50	0	44	6
Cut-off	28	22	22	28	20	30	24	26	24	26	20	30	24	26	23	27
+25% Cut-off	0	50	0	50	0	50	0	50	0	50	0	50	0	50	8	42
+50% Cut-off	0	50	0	50	0	50	0	50	0	50	0	50	0	50	0	50
+75% Cut-off	0	50	0	50	0	50	0	50	0	50	0	50	0	50	0	50
+100% Cut-off	0	50	0	50	0	50	0	50	0	50	0	50	0	50	0	50

Drug Conc.	ETG	300	FI	EΝ	FEN	1200	FEN	1100	FEI	N20	FE	N50	FE	N10	GA	AΒ
(Cut-off range)	-	+	-	+	-	+	-	+	-	+	-	+	-	+	-	+
0% Cut-off	50	0	50	0	50	0	50	0	50	0	50	0	50	0	50	0
-75% Cut-off	50	0	50	0	50	0	50	0	50	0	50	0	50	0	50	0
-50% Cut-off	50	0	50	0	50	0	50	0	50	0	50	0	50	0	50	0
-25% Cut-off	42	8	50	0	46	4	43	7	50	0	50	0	50	0	48	2
Cut-off	23	27	22	28	28	22	20	30	22	28	23	27	25	25	22	28
+25% Cut-off	4	46	0	50	5	45	2	48	0	50	0	50	0	50	5	45
+50% Cut-off	0	50	0	50	0	50	0	50	0	50	0	50	0	50	0	50
+75% Cut-off	0	50	0	50	0	50	0	50	0	50	0	50	0	50	0	50
+100% Cut-off	0	50	0	50	0	50	0	50	0	50	0	50	0	50	0	50

Drug Conc.	GAB	2000	Н	CD	HN	Ю	Kl	EΤ	KET	Γ100	KI	RA	K	2	K2	25
(Cut-off range)		+	ı	+	١	+	-	+		+	١	+	١	+	١	+
0% Cut-off	50	0	50	0	50	0	50	0	50	0	50	0	50	0	50	0
-75% Cut-off	50	0	50	0	50	0	50	0	50	0	50	0	50	0	50	0
-50% Cut-off	50	0	50	0	50	0	50	0	50	0	50	0	50	0	50	0
-25% Cut-off	50	0	50	0	50	0	45	5	44	6	45	5	50	0	50	0
Cut-off	29	21	22	28	23	27	18	32	30	20	22	28	18	32	22	28
+25% Cut-off	1	49	0	50	5	45	6	44	3	47	4	46	0	50	0	50
+50% Cut-off	0	50	0	50	0	50	0	50	0	50	0	50	0	50	0	50
+75% Cut-off	0	50	0	50	0	50	0	50	0	50	0	50	0	50	0	50
+100% Cut-off	0	50	0	50	0	50	0	50	0	50	0	50	0	50	0	50

Drug Conc.	K	3	L	SD	TI	łС	TH	C40	TH	C25	TH	C20	M	TD	MTI	D200
(Cut-off range)	-	+	-	+	-	+	-	+	-	+	-	+	-	+	-	+
0% Cut-off	50	0	50	0	50	0	50	0	50	0	50	0	50	0	50	0
-75% Cut-off	50	0	50	0	50	0	50	0	50	0	50	0	50	0	50	0
-50% Cut-off	50	0	50	0	50	0	50	0	50	0	50	0	50	0	50	0
-25% Cut-off	48	2	44	6	50	0	50	0	50	0	50	0	50	0	50	0
Cut-off	23	27	21	29	20	30	20	30	23	27	25	25	28	22	28	22
+25% Cut-off	3	47	5	45	0	50	0	50	0	50	0	50	0	50	0	50
+50% Cut-off	0	50	0	50	0	50	0	50	0	50	0	50	0	50	0	50
+75% Cut-off	0	50	0	50	0	50	0	50	0	50	0	50	0	50	0	50
+100% Cut-off	0	50	0	50	0	50	0	50	0	50	0	50	0	50	0	50

Drug Conc.	MT	D 50	ED	DP	EDD	P100	M	EΤ	ME	Γ500	ME	Г300	M	QL	MD	PV
(Cut-off range)	-	+	-	+	-	+	-	+	-	+	-	+	-	+	-	+
0% Cut-off	50	0	50	0	50	0	50	0	50	0	50	0	50	50	50	0
-75% Cut-off	50	0	50	0	50	0	50	0	50	0	50	0	50	50	50	0

-50% Cut-off	50	0	50	0	50	0	50	0	50	0	50	0	50	50	50	0
-25% Cut-off	50	0	50	0	41	9	50	0	50	0	50	0	48	50	48	2
Cut-off	28	22	21	29	30	20	24	26	25	25	25	25	24	22	24	26
+25% Cut-off	0	50	0	50	3	47	0	50	0	50	0	50	6	0	7	43
+50% Cut-off	0	50	0	50	0	50	0	50	0	50	0	50	0	0	0	50
+75% Cut-off	0	50	0	50	0	50	0	50	0	50	0	50	0	0	0	50
+100% Cut-off	0	50	0	50	0	50	0	50	0	50	0	50	0	0	0	50

Drug Conc.	M	PD	6-M	IAM	M	OP	MO	P100	О	PΙ	O	XY	OX	Y300	P	CP
(Cut-off range)	-	+	-	+		+	-	+		+		+	-	+		+
0% Cut-off	50	0	50	0	50	0	50	0	50	0	50	0	50	0	50	0
-75% Cut-off	50	0	50	0	50	0	50	0	50	0	50	0	50	0	50	0
-50% Cut-off	50	0	50	0	50	0	50	0	50	0	50	0	50	0	50	0
-25% Cut-off	50	0	50	0	50	0	50	0	50	0	50	0	50	0	50	0
Cut-off	23	27	22	27	22	28	24	26	22	28	24	26	26	24	22	28
+25% Cut-off	0	50	5	45	0	50	0	50	0	50	0	50	0	50	0	50
+50% Cut-off	0	50	0	50	0	50	0	50	0	50	0	50	0	50	0	50
+75% Cut-off	0	50	0	50	0	50	0	50	0	50	0	50	0	50	0	50
+100% Cut-off	0	50	0	50	0	50	0	50	0	50	0	50	0	50	0	50

Drug Conc.	Pl	PX	TO	CA	MDM	IA150	MDM	IA300	TI	RA	TRA	100
(Cut-off range)	1	+	1	+	,	+	,	+	1	+	1	+
0% Cut-off	50	0	50	0	50	0	50	0	50	0	50	0
-75% Cut-off	50	0	50	0	50	0	50	0	50	0	50	0
-50% Cut-off	50	0	50	0	50	0	50	0	50	0	50	0
-25% Cut-off	50	0	50	0	50	0	50	0	47	3	50	0
Cut-off	26	24	22	28	25	25	23	27	25	25	22	28
+25% Cut-off	0	50	0	50	0	50	0	50	1	49	0	50
+50% Cut-off	0	50	0	50	0	50	0	50	0	50	0	50
+75% Cut-off	0	50	0	50	0	50	0	50	0	50	0	50
+100% Cut-off	0	50	0	50	0	50	0	50	0	50	0	50

Effect of Urinary Specific Gravity

Fifteen (15) urine samples of normal, high, and low specific gravity from 1.000 to 1.035 were spiked with drugs at 25% below and 25% above cut-off levels respectively. The **One Step Multi-Drug Screen Test Dip Card (Urine)** was tested in duplicate using ten drug-free urine and spiked urine samples. The results demonstrate that varying ranges of urinary specific gravity do not affect the test results.

Effect of Urinary pH

The pH of an aliquot of negative urine pool is adjusted in the range of 4.00 to 9.00 in 1 pH unit increment and spiked with the target drug at 25% below and 25% above Cutoff levels. The spiked, pH-adjusted urine was tested with the **One Step Multi-Drug Screen Test Dip Card (Urine)**. The results demonstrate that varying ranges of pH do not interfere with the performance of the test.

Cross-Reactivity

A study was conducted to determine the cross-reactivity of the test with compounds in either drug-free urine or Amphetamine, Barbiturates, Benzodiazepines, Buprenorphine, Cocaine, Cotinine, Ecstasy, Ethyl Glucuronide, Fentanyl, Gabapentin, Hydrocodone, Hydromorphone, Ketamine, Kratom, K2 (Synthetic Cannabinoid), K3 (AB-Pinaca), Lysergic acid diethylamide, Marijuana, Methadone, EDDP (Methadone Metabolites), Methamphetamine, Methaqualone, Methylenedioxypyrovalerone, Methylphenidate, 6-Monoacetylmorphine, Opiates, Oxycodone, Phencyclidine, Propoxyphene, Tricyclic Antidepressants and Tramadol positive urine. The following compounds show no cross-reactivity when tested with the **One Step Multi-Drug Screen Test Dip Card (Urine)** at a concentration of 100 μg/mL.

Non Cross-Reacting Compounds

Acetophenetidin	Cortisone	Pseudoephedrine	Quinidine
N-Acetylprocainamide	Creatinine	Kynurenic Acid	Quinine
Acetylsalicylic acid	Dexamethasone	Labetalol	Salicylic acid
Amiloride	Dextromethorphan	Loperamide	Serotonin
Amoxicillin	Desipramine	Meprobamate	Sulfamethazine
Ampicillin	Diflunisal	Methoxyphenamine	Sulindac
l-Ascorbic acid	Digoxin	Methylphenidate	Tetracycline
Apomorphine	Droperidol	Nalidixic acid	Tetrahydrocortisone
Aspartame	Ethyl-p-aminobenzoate	Naproxen	3-Acetate

Atropine	Ethopropazine	Niacinamide	Theobromine
Benzilic acid	Estrone-3-sulfate	Nifedipine	Tolazamide
p-Aminobenzoic Acid	Erythromycin	Norethindrone	Tetrahydrozoline
Bilirubin	Fenoprofen	Noscapine	Thiamine
Beclomethasone	Furosemide	Octopamine	Thioridazine Hydrochloride
Caffeine	Gentisic acid	Oxalic acid	D/L-Tyrosine
Cannabidiol	Hemoglobin	Oxyphenbutazone	Tolbutamide
Carbamazepine	Hydralazine	Oxymetazoline	Triamterene
Chloramphenicol	Hydrochlorothiazide	Papaverine	Trifluoperazine
Chlorothiazide	Hydrocortisone	Paclitaxel	Trimethoprim
Chlorpheniramine	α-Hydroxyhippuric acid	Perphenazine	D,L-Tryptophan
Chlorpromazine	Hydroxyprogesterone	Phenelzine	Uric acid
Cholesterol	Isoproterenol-(+/-)	Prednisone	Verapamil
Clonidine	Isoxsuprine	Prilocaine	Zomepirac

BIBLIOGRAPHY

- Stewart DJ, Inaba T, Lucassen M, Kalow W. Clin. Pharmacol. Ther. April 1979; 25 ed: 464, 264-8.
- 2. Ambre J. J. Anal. Toxicol. 1985; 9:241.
- Hawks RL, CN Chiang. Urine Testing for Drugs of Abuse. National Institute for Drug Abuse (NIDA), Research Monograph 73, 1986.
- 4. Tietz NW. Textbook of Clinical Chemistry. W.B. Saunders Company. 1986; 1735.
- FDA Guidance Document: Guidance for Premarket Submission for Kits for Screening Drugs of Abuse to be Used by the Consumer, 1997.

Manufactured for:

Healgen Scientific LLC

Address: 3818 Fuqua Street, Houston, TX 77047, USA.

TEL: +1 713-733-8088 FAX: +1 713-733-8848 Website: <u>www.healgen.com</u>

Revision date: 2022-10-10

B21952-03











Product Description	Format	Cut-off Value	Qualification
Acetaminophen (ACE) Test	Strip/Cassette/Dip Card/Cup	5000 ng/mL	CE
Amphetamine (AMP) Test	Strip/Cassette/Dip Card/Cup	2000/1000/500/300/250 ng/mL	CE 510(k)
Barbiturates (BAR) Test	Strip/Cassette/Dip Card/Cup	2000/600/300/200 ng/mL	CE 510(k)
Benzodiazepines (BZO) Test	Strip/Cassette/Dip Card/Cup	600/400/300/200/100 ng/mL	CE 510(k)
Buprenorphine (BUP) Test	Strip/Cassette/Dip Card/Cup	10/5 ng/mL	CE 510(k)
Caffeine (CAF) Test	Strip/Cassette/Dip Card/Cup	6000 ng/mL	1
Carisoprodol (SOMA) Test	Strip/Cassette/Dip Card/Cup	1000 ng/mL	CE
Clonazepam (CLO) Test	Strip/Cassette/Dip Card/Cup	500/100 ng/mL	CE
Cocaine (COC) Test	Strip/Cassette/Dip Card/Cup	600/300/150/100 ng/mL	CE 510(k)
Codeine (COD) Test	Strip/Cassette/Dip Card/Cup	2000 ng/mL	CE
Cotinine (COT) Test	Strip/Cassette/Dip Card/Cup	400/300/200/100/50 ng/mL	CE
Ecstasy (MDMA) Test	Strip/Cassette/Dip Card/Cup	2000/1000/500/300/250/150 ng/mL	CE 510(k)
Ethyl Glucuronide (EtG) Test	Strip/Cassette/Dip Card/Cup	500/300ng/mL	CE
Fentanyl (FEN) Test	Strip/Cassette/Dip Card/Cup	300/200/100/50 ng/mL	CE
Norfentanyl (FEN) Test	Strip/Cassette/Dip Card/Cup	200/50/20/10/5 ng/mL	CE
Gabapentin (GAB) Test	Strip/Cassette/Dip Card/Cup	3750/2000/1000 ng/mL	CE
Hydrocodone (HCD) Test	Strip/Cassette/Dip Card/Cup	300/10 ng/mL	CE
Hydromorphone (HMO) Test	Strip/Cassette/Dip Card/Cup	300 ng/mL	CE
Ketamine (KET) Test	Strip/Cassette/Dip Card/Cup	3000/2000/1000/500/100 ng/mL	CE
Kratom (KRA) Test	Strip/Cassette/Dip Card/Cup	250/150/100 ng/mL	CE
Lysergic acid diethylamide (LSD) Test	Strip/Cassette/Dip Card/Cup	20 ng/mL	CE
Marijuana (THC) Test	Strip/Cassette/Dip Card/Cup	600/300/200/150/100/50/40/25/20/18/15 ng/mL	CE 510(k)
Methadone Metabolite (EDDP) Test	Strip/Cassette/Dip Card/Cup	300/100 ng/mL	CE 510(k)
Methadone (MTD) Test	Strip/Cassette/Dip Card/Cup	1000/600/300/200/50 ng/mL	CE 510(k)
Methamphetamine (MET) Test	Strip/Cassette/Dip Card/Cup	2000/1000/500/300/250 ng/mL	CE 510(k)
Methaqualone (MQL) Test	Strip/Cassette/Dip Card/Cup	300/1000 ng/mL	CE
Methcathinone (MTC) Test	Strip/Cassette/Dip Card/Cup	500/300 ng/mL	CE
3,4-Methylenedioxypyrovalerone (MDPV) Test	Strip/Cassette/Dip Card/Cup	1000/500/300 ng/mL	CE
Methylphenidate (MPD) Test	Strip/Cassette/Dip Card/Cup	300 ng/mL	CE
6-Monoacetylmorphine (6-MAM) Test	Strip/Cassette/Dip Card/Cup	20/10 ng/mL	CE
Morphine (MOP) Test	Strip/Cassette/Dip Card/Cup	2000/600/300/150/100 ng/mL	CE 510(k)
Opiate (OPI) Test	Strip/Cassette/Dip Card/Cup	2000/300/100 ng/mL	CE 510(k)
Oxycodone (OXY) Test	Strip/Cassette/Dip Card/Cup	300/100 ng/mL	CE 510(k)
Phencyclidine (PCP) Test	Strip/Cassette/Dip Card/Cup	50/25 ng/mL	CE 510(k)
Pinaca Ab (K3) Test	Strip/Cassette/Dip Card/Cup	10 ng/mL	CE
Pregabalin (PGB) Test	Strip/Cassette/Dip Card/Cup	2000/1000/500 ng/mL	CE
Propoxyphene (PPX) Test	Strip/Cassette/Dip Card/Cup	600/300 ng/mL	CE 510(k)
Synthetic Marijuana (K2) Test	Strip/Cassette/Dip Card/Cup	75/50/25/20/10 ng/mL	CE
Tramadol (TRA) Test	Strip/Cassette/Dip Card/Cup	200/100 ng/mL	CE
Tricyclic Antidepressants (TCA) Test	Strip/Cassette/Dip Card/Cup	1000/300 ng/mL	CE 510(k)
UR-144 Test	Strip/Cassette/Dip Card/Cup	50 ng/mL	CE
Zolpidem (ZOL) Test New	Strip/Cassette/Dip Card/Cup	50 ng/mL	/
Zopiclone (ZOP) Test ^{New}	Strip/Cassette/Dip Card/Cup	50 ng/mL	/











Product Description	Format	Cut-off Value	Qualification
7-Aminonclnozepam (ACL) Test New	Device	100 ng/mL	/
Amphetamine (AMP) Test	Device	50/40 ng/mL	CE
Barbiturates (BAR) Test	Device	300/50/30 ng/mL	CE
Benzodiazepines (BZO) Test	Device	50/20/10 ng/mL	CE
Buprenorphine (BUP) Test	Device	10/5 ng/mL	CE
Carisoprodol (SOMA) Test	Device	300 ng/mL	/
Cocaine (COC) Test	Device	50/20 ng/mL	CE
Codeine (COD) Test	Device	10 ng/mL	CE
Cotinine (COT) Test	Device	50/30/10 ng/mL	CE
Diphenhydramine (DIP) Test New	Device	150/100 ng/mL	/
Ecstasy (MDMA) Test	Device	60/50 ng/mL	CE
Ethyl Glucuronide (EtG) Test New	Device	150/100 ng/mL	/
Fentanyl (FEN) Test	Device	10 ng/mL	CE
Hydrocodone (HCD) Test New	Device	10 ng/mL	/
Hydromorphone (HMO) Test New	Device	300/150 ng/mL	/
Ketamine (KET) Test	Device	100/50 ng/mL	CE
Lysergic acid diethylamide (LSD) Test	Device	25/10 ng/mL	CE
Marijuana (THC) Test	Device	50/40/30/25/15/12/10/5/4/3 ng/mL	CE
Methadone Metabolite (EDDP) Test	Device	20 ng/mL	CE
Mephedrone (MEP) Test New	Device	50 ng/mL	/
Methadone (MTD) Test	Device	75/50/30 ng/mL	CE

Methamphetamine (MET) Test	Device	50 ng/mL	CE
Methaqualone (MQL) Test	Device	150/100 ng/mL	CE
Methcathinone (MTC) Test	Device	50 ng/mL	/
3,4-Methylenedioxypyrovalerone (MDPV) Test	Device	200/100/50 ng/mL	CE
Methylphenidate (MPD) Test	Device	50 ng/mL	/
6-Monoacetylmorphine (6-MAM) Test	Device	25/15/10/5/4 ng/mL	CE
Morphine (MOP) Test	Device	15 ng/mL	CE
Opiate (OPI) Test	Device	50/40 ng/mL	CE
Oxycodone (OXY) Test	Device	50/40/20 ng/mL	CE
Phencyclidine (PCP) Test	Device	10 ng/mL	CE
Phenytoin (PHEN) Test New	Device	150/100 ng/mL	/
Pinaca Ab (K3) Test New	Device	10 ng/mL	/
Pregabalin (PGB) Test New	Device	100 ng/mL	/
Propoxyphene (PPX) Test	Device	50/20 ng/mL	CE
Synthetic Marijuana (K2) Test	Device	25/10/5 ng/mL	CE
Tramadol (TRA) Test	Device	100/50 ng/mL	CE
Tricyclic Antidepressants (TCA) Test	Device	100 ng/mL	CE
XLR-11 Test New	Device	100 ng/mL	/
Zolpidem (ZOL) Test New	Device	25 ng/mL	/
Zopiclone (ZOP) Test New	Device	25 ng/mL	/
Alcohol (ALC) Test	Device	0.05/0.02%	CE

Toxicology Hair Test





Product Description	Format	Label	Cut-off Value	Qualification
Amphetamine (AMP) Test	Cassette	Fluorescence	0.5/0.2 ng/mg	CE
Amprietamine (AMP) Test	Cassette	Gold	5 ng/mg	/
Benzodiazepines (BZO) Test	Cassette	Fluorescence	0.2 ng/mg	/
berizodiazepines (b2O) Test	Cassette	Gold	1 ng/mg	/
Cocaine (COC) Test	Cassette	Fluorescence	0.5/0.2 ng/mg	CE
Cocaine (COC) Test	Cassette	Gold	5/2 ng/mg	CE
Ecstasy (MDMA) Test	Cassette	Fluorescence	0.2 ng/mg	CE
Lestasy (MDMA) 16st	Cassette	Gold	5 ng/mg	/
2-Fluorodeschloroketamin (FKE) Test	Cassette	Fluorescence	0.2 ng/mg	/
Ketamine (KET) Test	Cassette	Fluorescence	0.2 ng/mg	CE
Notallillo (NE1/ 163t	Casselle	Gold	2/1/0.5 ng/mg	CE
Marijuana (THC) Test	Cassette	Fluorescence	0.05 ng/mg	CE
Manjaana (1116) 163t	Cassette	Gold	2/1.5 ng/mg	CE
Methamphetamine (MET) Test	Cassette	Fluorescence	0.5/0.2 ng/mg	CE
Wethamphetamine (WLT) Test	Casselle	Gold	5/2/1 ng/mg	CE
Methcathinone (MTC) Test	Cassette	Fluorescence	0.2 ng/mg	CE
6-Monoacetylmorphine (6-MAM) Test	Cassette	Fluorescence	0.2 ng/mg	CE
o-Monoacetythorphine (o-MAM) rest	Casselle	Gold	2 ng/mg	CE
Morphine (MOP) Test	Cassette	Fluorescence	0.2 ng/mg	CE
Morphine (MOF) Test	Cassette	Gold	5/2/0.5 ng/mg	CE
Oxycodone (OXY) Test	Cassette	Fluorescence	0.2 ng/mg	CE
Oxycodone (OX1) Test	Casselle	Gold	4 ng/mg	/
Phencyclidine (PCP) Test	Cassette	Fluorescence	0.3 ng/mg	CE
Friencyclidine (FGF) Test	Cassette	Gold	1 ng/mg	CE
Pinaca Ab (K3) Test	Cassette	Fluorescence	0.2 ng/mg	CE
FILIACA AD (NO) TEST	Casselle	Gold	0.5 ng/mg	/
Synthetic Marijuana (K2) Test	Cassette	Fluorescence	0.2 ng/mg	CE
Synthetic Manjuana (KZ) 16St	Gasselle	Gold	1 ng/mg	/
Tramadol (TRA) Test	Cassette	Fluorescence	0.2 ng/mg	/
UR-144 Test	Cassette	Fluorescence	0.05 ng/mg	/





Specimen	Catalog No.	Format	Cut-off Value	Kit Size
Swab	GCADE-502a√	Cassette	/	20 Tests/Kit
Feces	GCADE-602a√	Cassette	/	20 Tests/Kit
WB/S/P	GCBRU-402a√	Cassette	/	25 Tests/Kit
Vaginal Secretion	GCCA-502a√	Cassette	105 CFU/mL	20 Tests/Kit
S/P	GCCHA-302a√	Cassette	/	25 Tests/Kit
WB/S/P	GCCHA-402a√	Cassette	/	25 Tests/Kit
Feces	GCCD(GDH)-602a√	Cassette	2 ng/mL	20 Tests/Kit
Feces	GCCD(Toxin A/B)-602a√	Cassette	Toxin A: 2 ng/mL Toxin B: 2 ng/mL	20 Tests/Kit
Feces	GCCD-625a√	Cassette	GDH: 2 ng/mL Toxin A: 2 ng/mL Toxin B: 2 ng/mL	20 Tests/Kit
S/P	GCCHK(IgM)-302a√	Cassette	/	25 Tests/Kit
WB/S/P	GCCHK(IgM)-402a/	Cassette	/	25 Tests/Kit
	Swab Feces WB/S/P Vaginal Secretion S/P WB/S/P Feces Feces Feces	Swab GCADE-502a√ Feces GCADE-602a√ WB/S/P GCBRU-402a√ Vaginal Secretion GCCA-502a√ S/P GCCHA-302a√ WB/S/P GCCHA-402a√ Feces GCCD(GDH)-602a√ Feces GCCD(Toxin A/B)-602a√ Feces GCCD-625a√ S/P GCCHK(IgM)-302a√	Swab GCADE-502a√ Cassette Feces GCADE-602a√ Cassette WB/S/P GCBRU-402a√ Cassette Vaginal Secretion GCCA-502a√ Cassette S/P GCCHA-302a√ Cassette WB/S/P GCCHA-402a√ Cassette Feces GCCD(GDH)-602a√ Cassette Feces GCCD(Toxin A/B)-602a√ Cassette Feces GCCD-625a√ Cassette S/P GCCHK(IgM)-302a√ Cassette	Swab GCADE-502a√ Cassette / Feces GCADE-602a√ Cassette / WB/S/P GCBRU-402a√ Cassette / Vaginal Secretion GCCA-502a√ Cassette 10⁵ CFU/mL S/P GCCHA-302a√ Cassette / WB/S/P GCCHA-402a√ Cassette / Feces GCCD(GDH)-602a√ Cassette 2 ng/mL Toxin A: 2 ng/mL Feces GCCD(Toxin A/B)-602a√ Cassette Toxin A: 2 ng/mL Feces GCCD-625a√ Cassette Toxin A: 2 ng/mL Toxin B: 2 ng/mL Toxin B: 2 ng/mL Toxin B: 2 ng/mL

ikungunya IgG/IgM Test	WB/S/P	GCCHK(IgG/IgM)-402a	Cassette	/	25 Tests/Kit
amydia Test	Swab/Urine	GCCHL-502a√	Cassette	4.8×103 IFU/mL	20 Tests/Kit
IV IgG Test	S/P	GCCMV(IgG)-302a	Cassette	/	25 Tests/Kit
	WB/S/P	GCCMV(lgG)-402a	Cassette	/	25 Tests/Kit
IV IgM Test —	S/P	GCCMV(IgM)-302a	Cassette	/	25 Tests/Kit
	WB/S/P	GCCMV(IgM)-402a	Cassette	/	25 Tests/Kit
IV IgG/IgM Test —	S/P	GCCMV(IgG/IgM)-302a	Cassette		25 Tests/Kit
	WB/S/P	GCCMV(IgG/IgM)-402a	Cassette	/	25 Tests/Kit
VID-19 IgM/IgG Test	WB/S/P	GCCOV-402a	Cassette	/	25 Tests/Kit
VID-19 Neutralizing Antibody Test	WB/S/P	GCCOV(NAb)-402b√	Cassette Cassette	/	25 Tests/Kit
	Nasopharyngeal Swab	GCCOV-502a√ GCCOV-502Ca√	Cassette	/	20 Tests/Kit 20 Tests/Kit
_		GCCOV-502Ca√	Strip	/	20 Tests/Kit
VID-19 Antigen Test	Nasal Swab	GCCOV-501a√	Cassette	/	1/2/3/5/7/10/15/20 Test(s)/Ki
VID-19 Antigen Test	Masat SWaD	GCCOV-503a√New	Device	/	1/2/5/10 Tests/Kit
	NA & NP Swab	GCCOV-502a-NN√	Cassette	/	20 Tests/Kit
	Oral Fluid	GCCOV-702a√	Cassette	/	20 Tests/Kit
		GCCOV-502a-Hxx√	Cassette	/	1/2/3/5/7/10/15/20 Test(s)/Ki
VID-19 Antigen Self-Test	Nasal Swab	GCCOV-502a-HxxOGE√	Cassette	/	1/2/3/5/7/8/10/15/20/25 Test(s)/Ki
_	Oral Fluid	GCCOV-702a-Hxx√New	Cassette	/	1/2/3/5/7/10/15/20 Test(s)/Ki
ital COVID-19 Antigen Test	Nasal Swab	GCCOV-D503a√ New	Reader	/	1/2/3/5/7/10/15/20 Test(s)/K
VID-19 Antigen & B.1.1.7 Mutant Strain Combo Test	Nasal Swab	GCCOV(B117)-525a√	Cassette	/	20 Tests/Kit
VID-19/Flu A&B /RSV Antigen Combo Test	Nasal Swab	GCFCR-T525a√ New	Cassette	/	20 Tests/Kit
RS-CoV-2 Delta-series Mutant Strain Antigen Test	Nasal Swab	GCCOV(Del)-T502a√	Cassette	/	20 Tests/Kit
RS-CoV-2 Ag Fluorescence Rapid Test	Nasal Swab	FCCOV-502a√ New	Cassette	/	20 Tests/Kit
ngue IgG/IgM Antibody Test	WB/S/P	GCDEN(ab)-402c√	Cassette	/	25 Tests/Kit
ngue NS 1 Antigen Test	WB/S/P	GCDEN(NS)-402c√	Cassette	/	25 Tests/Kit
ngue NS1 & IgG/IgM Combo Test	WB/S/P	GCDEN-425a√	Cassette		20 Tests/Kit
	S/P	GCEV71(IgM)-302a√	Cassette	/	25 Tests/Kit
71 IgM Test —	WB/S/P	GCEV71(IgM)-402a√	Cassette	/	25 Tests/Kit
rdia lamblia Test	Feces	GCGIA-602a√	Cassette	/	20 Tests/Kit
norrhoeae Test	Swab	GCGON-502b	Cassette	1.0E*7	20 Tests/Kit
V IgM Test	S/P	GCHAV(IgM)-302Ba√	Cassette	/	25 Tests/Kit
V IgG/IgM Test	WB/S/P	GCHAV(lgG/lgM)-402a√	Cassette	/	25 Tests/Kit
V AntigenTest	Feces	GCHAV-602a√	Cassette	/	25 Tests/Kit
•	0/0	GCHBcb-302a	Cassette	2 NCU	25 Tests/Kit
cAb Hepatitis B Core Antibody Test	S/P	GCHBcb-302b	Cassette	8 NCU	25 Tests/Kit
· -	WB/S/P	GCHBcb-402a	Cassette	2 NCU	25 Tests/Kit
		GCHBeb-302a	Cassette	2 NCU	25 Tests/Kit
eAb Hepatitis B Envelope Antibody Test	S/P	GCHBeb-302b	Cassette	8 NCU	25 Tests/Kit
_	WB/S/P	GCHBeb-402a	Cassette	2 NCU	25 Tests/Kit
An Hanatikia D Envelore Anti-en T	S/P	GCHBeg-302a	Cassette	0.5 NCU	25 Tests/Kit
eAg Hepatitis B Envelope Antigen Test —	WB/S/P	GCHBeg-402a	Cassette	0.5 NCU	25 Tests/Kit
		GCHBsb-301a	Strip	30 mIU/mL	50 Tests/Kit
	S/P	GCHBsb-302a	Cassette	30 mIU/mL	25 Tests/Kit
sAb Hepatitis B Surface Antibody Test		GCHBsb-401a	Strip	30 mIU/mL	50 Tests/Kit
	WB/S/P	GCHBsb-402a	Cassette	30 mIU/mL	25 Tests/Kit
		GCHBsb-402b	Cassette	20 mIU/mL	25 Tests/Kit
	0.15	GCHBsg-301a	Strip	1 ng/mL	50 Tests/Kit
A a Llamatitia D. Confess Autimore Damid Toot	S/P	GCHBsg-302a	Cassette	1 ng/mL	25 Tests/Kit
sAg Hepatitis B Surface Antigen Rapid Test —	W/D/C/D	GCHBsg-401a	Strip	1 ng/mL	50 Tests/Kit
	WB/S/P	GCHBsg-402a	Cassette	1 ng/mL	25 Tests/Kit
sAg/HCV Combo Test	WB/S/P	GCHBC-402a	Cassette	/	25 Tests/Kit
	S/P	GCHBCISY-345a	Cassette	/	20 Tests/Kit
sAg/HCV/HIV/Syphilis Combo Test —	WB/S/P	GCHBCISY-445a	Cassette	/	20 Tests/Kit
V HBcAb/HBeAb/HBeAg/HBsAb	S/P	GCHBV-355a	Cassette	/	20 Tests/Kit
BsAg Combo Test	WB/S/P	GCHBV-455a	Cassette	/	20 Tests/Kit
	C/D	GCHCV-301a	Strip	/	50 Tests/Kit
V Hanatitie C Virus Tast	S/P	GCHCV-302a√	Cassette	/	25 Tests/Kit
V Hepatitis C Virus Test —	M/D/C/D	GCHCV-401a	Strip	/	50 Tests/Kit
	WB/S/P	GCHCV-402a√	Cassette	/	25 Tests/Kit
V/HIV Combo Test	WB/S/P	GCHCI-402a	Cassette		25 Tests/Kit
V Hepatitis E Virus IgM Test	S/P	GCHEV-302a√	Cassette	/	25 Tests/Kit
	0/0	GCHIV-301a	Strip	/	50 Tests/Kit
11/2 Antibody Toot	S/P	GCHIV-302a√	Cassette	/	25 Tests/Kit
/ 1/2 Antibody Test —	MID/C/D	GCHIV-401a	Strip	/	50 Tests/Kit
	WB/S/P	GCHIV-402a√	Cassette	/	25 Tests/Kit
1/2 Antibody Tri-line Test	WB/S/P	GCHIV-GT402a	Cassette	/	25 Tests/Kit
·	S/P	GCHIV-T302b	Cassette	/	25 Tests/Kit
1/2/O Antibody Test —	WB/S/P	GCHIV-T402a	Cassette	/	25 Tests/Kit
Antigen/Antibody Combo Test	WB/S/P	GCHIV(Ag/Ab)-402a	Cassette	/	25 Tests/Kit
	S/P	GCHSV(IgG)-302a√	Cassette	/	25 Tests/Kit
/ IgG Test —	WB/S/P	GCHSV(IgG)-402a√	Cassette	/	25 Tests/Kit
	S/P	GCHSV(IgM)-302a√	Cassette	/	25 Tests/Kit
/ IgM Test —	WB/S/P	GCHSV(IgM)-402a√	Cassette		25 Tests/Kit
V IgG/IgM Test	S/P	GCHSV(lgG/lgM)-302a	Cassette	,	25 Tests/Kit
- 190/1910 100t	WB/S/P	GCHSV(lgG/lgM)-402a	Cassette	1	25 Tests/Kit
		GCHP-301a√	Strip	/	50 Tests/Kit
	S/P	GCHP-302a√	Cassette	/	25 Tests/Kit
pylori Antibody Test —		GCHP-302a√ GCHP-401a√	Strip	/	
	WB/S/P	GCHP-401a√ GCHP-402a√	· · · · · · · · · · · · · · · · · · ·		50 Tests/Kit
		GONE-402dy	Cassette	/	25 Tests/Kit

		GCHP-601a√	Strip	/	25 Tests/Kit
Handad Anthon Tool	F	GCHP-601Ca√	Strip	/	25 Tests/Kit
H. pylori Antigen Test	Feces	GCHP-602a√	Cassette	/	20 Tests/Kit
		GCHP-602Ca√	Cassette	/	20 Tests/Kit
	N 1071 . O 1	GCFLU(A)-501a√	Strip	1.5 x 104 TCID ₅₀	25 Tests/Kit
Influenza A Antigen Test	Nasal/Throat Swabs	GCFLU(A)-502a√	Cassette	1.5 x 10⁴ TCID ₅₀	20 Tests/Kit
		GCFLU(A/B)-501a√	Strip	1.5x 10 ⁴ TCID ₅₀ / 1.5 x 10 ⁵ TCID ₅₀	25 Tests/Kit
Influenza A/B Antigen Test	Nasal/Throat Swabs	GCFLU(A/B)-502a√	Cassette	1.5x 10 ⁴ TCID ₅₀ / 1.5 x 10 ⁵ TCID ₅₀	20 Tests/Kit
		GCFLU(A/B)-502Ca√	Cassette	1.5x 10 ⁴ TCID ₅₀ / 1.5 x 10 ⁵ TCID ₅₀	20 Tests/Kit
	Nasopharyngeal Swab	GCFC-525a√	Cassette	/	20 Tests/Kit
_	NA & NP Swab	GCFC-525a-NN√	Cassette	/	20 Tests/Kit
Influenza & COVID-19 Antigen Combo Test		GCFC-525a-NA√	Cassette	/	20 Tests/Kit
	Nasal Swab	GCFC-T502a√New	Cassette	/	1/5/20 Tests/Kit
		GCFC-T503a√New	Device	/	1/2/5/10 Test(s)/Kit
Flu, COVID-19, RSV & Adeno Antigen Combo Test —	Nasopharyngeal Swab	GCFCRA-545a√	Cassette	/	20 Tests/Kit
rtu, covib-19, nov a Adeno Antigen combo rest	Nasal Swab	GCFCRA-T525a√ New	Cassette	/	20 Tests/Kit
	S/P	GCKal-301a	Strip	/	50 Tests/Kit
_		GCKal-302a	Cassette	/	25 Tests/Kit
Leishmania Antibody Test		GCKal-401a√	Strip	/	50 Tests/Kit
	WB/S/P	GCKal-402a	Cassette	/	25 Tests/Kit
		GCKal-T402a√	Cassette	/	25 Tests/Kit
Malaria Pan Antigen Test	Whole Blood	GCMAL(pan)-402a√	Cassette	200 parasites	25 Tests/Kit
Malaria P.f. Antigen Test	Whole Blood	GCMAL(pf)-402a√	Cassette	200 parasites	25 Tests/Kit
Malaria P.f./Pan Antigen Test	Whole Blood	GCMAL(pf/pan)-402a√	Cassette	200 parasites	25 Tests/Kit
Malaria P.f./P.v. Antigen Test	Whole Blood	GCMAL(pf/pv)-402a√	Cassette	200 parasites	25 Tests/Kit
Malaria P.f./P.v. Antibody Test	S/P	GCMAL(pf/pv Ab)-302a√	Cassette	/	25 Tests/Kit
Watana 1 .1./1 . v. / titlbody 103t	WB/S/P	GCMAL(pf/pv Ab)-402a√	Cassette	/	25 Tests/Kit
Monkeypox IgG/IgM Antibody Test	WB/S/P	GCMKP-402a√ New	Cassette	/	25 Tests/Kit
Monkeypox Antigen Test	WB/S/P or Throat swab	GCMKP-502a√ New	Cassette	/	25 Tests/Kit
_	S/P	GCMON-325a√	Cassette	/	25 Tests/Kit
Mononucleosis Test	WB/S/P	GCMON-402a√	Cassette	/	25 Tests/Kit
	VV D/ 3/ F	GCMON-425a√	Cassette	/	25 Tests/Kit
M. pneumonia IgM Test	S/P	GCMP(IgM)-302a√	Cassette	/	25 Tests/Kit
Respiratory Syncytial Virus Antigen Test	Swab	GCRSV-502a√	Cassette	/	20 Tests/Kit
Rotavirus Test	Feces	GCROA-602a√	Cassette	/	25 Tests/Kit
Rotavirus/Adenovirus Test		GCROA/ADE-602a√	Cassette	/	25 Tests/Kit
Rubella IgG Test —	S/P	GCRUB(IgG)-302a	Cassette	/	25 Tests/Kit
nubella igu Test —	WB/S/P	GCRUB(IgG)-402a	Cassette	/	25 Tests/Kit
Rubella IgM Test —	S/P	GCRUB(IgM)-302a	Cassette	/	25 Tests/Kit
nubella igivi Test	WB/S/P	GCRUB(IgM)-402a	Cassette	/	25 Tests/Kit
	S/P	GCRUB(IgG/IgM)-302a	Cassette	/	25 Tests/Kit
Rubella IgG/IgM Test	WB/S/P	GCRUB(IgG/IgM)-402a	Cassette	/	25 Tests/Kit
	VV D/ 3/ F	GCRUB(IgG/IgM)-T402a	Cassette	/	25 Tests/Kit
		GCSTR-501a√	Strip	/	25 Tests/Kit
Strop A Toot	Throat Swab	GCSTR-501Caà	Strip	/	25 Tests/Kit
Strep A Test	THOat Swap	GCSTR-502a√	Cassette	/	20 Tests/Kit
		GCSTR-502Ca√	Cassette	/	20 Tests/Kit
	S/P	GCSYP-301a√	Strip	/	50 Tests/Kit
Syphilis Test —	3/1	GCSYP-302a√	Cassette	/	25 Tests/Kit
Syprillis rest	WB/S/P	GCSYP-401a√	Strip	/	50 Tests/Kit
	VV D/ 3/ F	GCSYP-402a√	Cassette	/	25 Tests/Kit
S. typhi Antigen Test	S/P/Feces	GCSAL(ST)-602a√	Cassette	/	20 Tests/Kit
TOXO IgG Test —	S/P	GCTOX(IgG)-302a√	Cassette	/	25 Tests/Kit
TOXO Iga Tost	WB/S/P	GCTOX(IgG)-402a	Cassette	/	25 Tests/Kit
TOXO IgM Test	S/P	GCTOXO(lgM)-302a√	Cassette	/	25 Tests/Kit
TOXO IGINI Test	WB/S/P	GCTOXO(IgM)-402a	Cassette	/	25 Tests/Kit
	S/P	GCTOX-302b	Cassette	/	25 Tests/Kit
Toxo lgG/lgM Test	5/1	GCTOX(IgG/IgM)-302a√	Cassette	/	20 Tests/Kit
	WB/S/P	GCTOX-402b	Cassette	/	25 Tests/Kit
ToRCH Toxo/Rubella/CMV/HSV IgG Combo Test	S/P	GCTOG-345a	Cassette	/	20 Tests/Kit
ToRCH Toxo/Rubella/CMV/HSV IgM Combo Test	S/P	GCTOM-345a	Cassette	/	20 Tests/Kit
Trichomonas vaginalis Test	Vaginal Swab	GCTV-502a√	Cassette	/	20 Tests/Kit
Tuberculosis IgG/IgM Test —	S/P	GCTB-302a√	Cassette	1	25 Tests/Kit
	WB/S/P	GCTB-402a√	Cassette	/	25 Tests/Kit
Typhoid IgG/IgM Test	S/P	GCTYP-301a	Strip	/	50 Tests/Kit
		GCTYP-302a√	Cassette	/	25 Tests/Kit
V. cholerae O1 Antigen Test	Feces	GCVCH(O1)-602a√	Cassette	/	25 Tests/Kit
V. cholerae O1/O139 Antigen Test	Feces	GCVCH(O1/O9)-602a√	Cassette	/	25 Tests/Kit
ZIKA IgM Test	WB/S/P	GCZIK(IgM)-402a	Cassette	1	25 Tests/Kit
ZIKA IgG Test	WB/S/P	GCZIK(IgG)-402a	Cassette	/	25 Tests/Kit
ZIKA NS1 Test	WB/S/P	GCZIK(NS1)-402a	Cassette	1	25 Tests/Kit







Product Description	Specimen	Catalog No.	Format	Cut-off Value	Kit Size
		GAHCG-101aà	Strip	25 mIU/mL	100 Tests/Kit
	_	GAHCG-101b√	Strip	10 mIU/mL	100 Tests/Kit
	-	GAHCG-101d√	Strip	20 mIU/mL	100 Tests/Kit
	_	GAHCG-102aà	Cassette	25 mIU/mL	25 Tests/Kit
	Urine -	GAHCG-102b√	Cassette	10 mIU/mL	25 Tests/Kit
	onne -	GAHCG-102d√	Cassette	20 mIU/mL	25 Tests/Kit
h OO Dramman Tast	_	GAHCG-103aà	Midstream	25 mIU/mL	1/2 Test(s)/Kit
hCG Pregnancy Test	_	GAHCG-103b√	Midstream	10 mIU/mL	1/2 Test(s)/Kit
	_	GAHCG-103d√	Midstream	20 mIU/mL	1/2 Test(s)/Kit
	_	GAHCG-105a	Panel	25 mIU/mL	25 Tests/Kit
		GAHCG-201a√	Strip	25 mIU/mL	100 Tests/Kit
	Urine/Serum -	GAHCG-201b√	Strip	10 mIU/mL	100 Tests/Kit
	ome/serum —	GAHCG-202a√	Cassette	25 mIU/mL	25 Tests/Kit
	_	GAHCG-202b√	Cassette	10 mIU/mL	25 Tests/Kit
Digital Pregnancy Test	Urine	GAHCG-D103a√	Midstream	25 mIU/mL	1/2 Test(s)/Kit
		GALH-101a√	Strip	25 mIU/mL	100 Tests/Kit
	_	GALH-101b√	Strip	40 mIU/mL	100 Tests/Kit
	-	GALH-101d	Strip	30 mIU/mL	100 Tests/Kit
LH Ovulation Test	Urine -	GALH-102a√	Cassette	25 mIU/mL	25 Tests/Kit
LH Ovulation Test	onne	GALH-102b√	Cassette	40 mIU/mL	25 Tests/Kit
	_	GALH-103a√	Midstream	25 mIU/mL	1/5 Test(s)/Kit
	-	GALH-103b√	Midstream	40 mIU/mL	1/5 Test(s)/Kit
		GALH-103d	Midstream	30 mIU/mL	1/5 Test(s)/Kit
FSH Menopause Test	Urine -	GAFSH-101a√	Strip	25 mIU/mL	100 Tests/Kit
ran ivieriopause fest	UIIIIe -	GAFSH-102a√	Cassette	25 mIU/mL	25 Tests/Kit
IGFBP-1 PROM Test	Cervical Secretion -	GAIGF1-501a√	Strip	25 ng/mL	25 Tests/Kit
IGEBE- I ENOIVI 16SL	Cervical Secretion -	GAIGF1-502a√	Cassette	25 ng/mL	20 Tests/Kit
Male Fertility Test	Semen	GASPE-902a√	Cassette	15M/mL	1 Test/Kit

Cardiac Marker



Product Description	Specimen	Catalog No.	Format	Cut-off Value	Kit Size
CK-MB Test	S/P	GDCKM-302a√	Cassette	5 ng/mL	25 Tests/Kit
CK-IVID TEST	WB/S/P	GDCKM-402a√	Cassette	5 ng/mL	25 Tests/Kit
CRP C-Reactive Protein Semi	WB/S/P	GDCRP-402a√	Cassette	1~3~10 mg/L	25 Tests/Kit
-Quantitative Test	VV D/ 3/ F	GDCRP-T402b√	Cassette	10~40~80 mg/L	25 Tests/Kit
D-dimer Test	WB/P	GDDDI-402b√	Cassette	500 ng/mL	25 Tests/Kit
Myoglobin Test	WB/S/P	GDMYO-402a√	Cassette	50 ng/mL	25 Tests/Kit
Procalcitonin Test	WB/S/P	GDPCT-T402a√	Cassette	0.5~2~10 ng/mL	25 Tests/Kit
	S/P	GDTRO-302a√	Cassette	0.5 ng/mL	25 Tests/Kit
Troponin I Test	WB/S/P	GDTRO-402a√	Cassette	0.5 ng/mL	25 Tests/Kit
	VVD/3/P	GDTRO-402b√	Cassette	0.5 ng/mL	25 Tests/Kit
Cardina Mugalahin/CV	S/P	GDCAR-335a√	Cassette	50/5/0.5 ng/mL	25 Tests/Kit
Cardiac Myoglobin/CK - MB/cTnl Combo Test	WB/S/P	GDCAR-435a√	Cassette	50/5/0.5 ng/mL	25 Tests/Kit
- MB/C IIII COIIIDO Test	VV D/3/P	GDCAR-W435a√	Cassette	50/5/0.5 ng/mL	20 Tests/Kit



Product Description	Specimen	Format	Cut-off Value	Kit Size
Ascorbateà	Urine	Strip	0.5-0.6 mmol/L	100 Tests/Canister
Bilirubinà	Urine	Strip	8.6-17 μmol/L	100 Tests/Canister
Bloodà	Urine	Strip	5-15 Ery/μL	100 Tests/Canister
Ca√	Urine	Strip	2.5 mmol/L	100 Tests/Canister
Creatinine√	Urine	Strip	50 mg/dL	100 Tests/Canister
Gluoseà	Urine	Strip	2.8~5.5 mmol/L	100 Tests/Canister
Ketoneà	Urine	Strip	0.5~1.0 mmol/L	100 Tests/Canister
Leukocytesà	Urine	Strip	5-15 Leuko/μL	100 Tests/Canister
Micro Albumin√	Urine	Strip	0.08~0.15 mg/dL	100 Tests/Canister
Nitriteà	Urine	Strip	13~22 μmol/L	100 Tests/Canister
pHà	Urine	Strip	0.5	100 Tests/Canister
Proteinà	Urine	Strip	0.15~0.3 g/L	100 Tests/Canister
Specific Gravityà	Urine	Strip	0.005	100 Tests/Canister
Urobilinogenà	Urine	Strip	3.3-16 μmol/L	100 Tests/Canister
Urinary Tract Infection Test Strip	Urine	Strip	LEU: 10-15 Leuko/μL NIT: 13~22 μmol/L	3 Tests/Kit



Product Description	Specimen	Catalog No.	Format	Cut-off Value	Kit Size
	S/P	GEAFP-301a	Strip	20 ng/mL	50 Tests/Kit
AFP Alpha Fetal Protein Test	3/P	GEAFP-302a√	Cassette	20 ng/mL	25 Tests/Kit
	WB/S/P	GEAFP-401a√	Strip	20 ng/mL	50 Tests/Kit
	WD/3/P	GEAFP-402a√	Cassette	20 ng/mL	25 Tests/Kit
	S/P	GECEA-301a	Strip	5 ng/mL	50 Tests/Kit
EA Carcinoembryonic Antigen Test	3/P	GECEA-302a	Cassette	5 ng/mL	25 Tests/Kit
EA Carcinoembryonic Antigen Test	WB/S/P	GECEA-401a√	Strip	5 ng/mL	50 Tests/Kit
	WD/3/P	GECEA-402a√	Cassette	5 ng/mL	25 Tests/Kit
		GEFOB-601bà	Strip	50 ng/mL	25 Tests/Kit
		GEFOB-601Cb√	Strip	50 ng/mL	25 Tests/Kit
		GEFOB-601c√	Strip	100 ng/mL	25 Tests/Kit
		GEFOB-601d	Strip	200 ng/mL	25 Tests/Kit
OB Fecal Occult Blood Test	Feces	GEFOB-602bà	Cassette	50 ng/mL	20 Tests/Kit
OB Fecal Occult blood Test	reces	GEFOB-602Cb√	Cassette	50 ng/mL	20 Tests/Kit
		GEFOB-602c√	Cassette	100 ng/mL	20 Tests/Kit
		GEFOB-602d	Cassette	200 ng/mL	20 Tests/Kit
		GEFOB-602h	Cassette	150 ng/mL	20 Tests/Kit
		GEFOB-602j√	Cassette	10 ng/mL	20 Tests/Kit
OB/Transferrin Combo Test	Feces	GEFOB/TF-602a√	Cassette	50/10 ng/mL	20 Tests/Kit
luclear Matrix Protein 22 Test	Urine	GENMP22-102a√ New	Cassette	10 U/mL	25 Tests/Kit
		GEPSA-301a√	Strip	4 ng/mL	50 Tests/Kit
SA Prostate Specific Antigen Test	S/P	GEPSA-302a√	Cassette	4 ng/mL	25 Tests/Kit
on Flosiale specific Affiligen Test	WB/S/P	GEPSA-401a√	Strip	4 ng/mL	50 Tests/Kit
	V V D/ O/ I	GEPSA-402a√	Cassette	4 ng/mL	25 Tests/Kit
SA Prostate Specific Antigen	S/P	GEPSA-302b	Cassette	4 ng/mL, 10 ng/mL	25 Tests/Kit
emi-QuantitativeTest	WB/S/P	GEPSA-402b	Cassette	4 ng/mL, 10 ng/mL	25 Tests/Kit
ransferrin Test	Feces	GETF-601a√	Strip	10 ng/mL	25 Tests/Kit
Talisletilii Test	reces	GETF-602a√	Cassette	10 ng/mL	20 Tests/Kit

Veterinary

Product Description	Specimen	Catalog No.	Format	Label	Cut-off Value	Kit Size
Canine Adenovirus (CAV) Antigen Test	Secretions	GFCAV-502a	Cassette	Gold	/	10 Tests/Kit
Canine Coronavirus (CCV) Antigen Test	Feces	GFCCV-602a	Cassette	Gold	/	10 Tests/Kit
Cariffe Coloriavirus (CCV) Antigeri Test	reces	FFCCV-602a	Cassette	Fluorescence	10 IU	10 Tests/Kit
Canine Coronavirus (CCV) &	Feces	GFCCP-T602a	Cassette	Gold	/	10 Tests/Kit
Parvovirus (CPV) Antigen Combo Test	reces	FFCCP-T602a	Cassette	Fluorescence	10 IU	10 Tests/Kit
Canine C-Reactive Protein (cCRP) Test	WB/S/P	FFCCR-402a	Cassette	Fluorescence	10 mg/L	10 Tests/Kit
Canine Distemper Virus (CDV) Antigen Test	Secretions	GFCDV-502a	Cassette	Gold	/	10 Tests/Kit
Carline Distemper virus (CDV) Artilgen Test	Secretions	FFCDV-502a	Cassette	Fluorescence	10 IU	10 Tests/Kit
Canine Distemper Virus (CDV), Influenza Virus (CIV) & Adenovirus (CAV) Antigen Combo Test	Secretions	GFCDIA-532a	Cassette	Gold	/	10 Tests/Kit
Canine Influenza Virus (CIV) Antigen Test	Secretions	GFCIV-502a	Cassette	Gold	/	10 Tests/Kit
Coning Democrising (OD) () Antinga Toot	F	GFCPV-602a	Cassette	Gold	/	10 Tests/Kit
Canine Parvovirus (CPV) Antigen Test	Feces —	FFCPV-602a	Cassette	Fluorescence	10 IU	10 Tests/Kit
Canine Progesterone (cProg) Test	WB/S/P	FFCPR-402a	Cassette	Fluorescence	15 ng/mL	10 Tests/Kit
Feline Calicivirus (FCV) Antigen Test	Secretions	GFFCV-502a	Cassette	Gold	/	10 Tests/Kit
retirie Caticivirus (FCV) Artitigen Test	Secretions	FFFCV-502a	Cassette	Fluorescence	10 IU	10 Tests/Kit
Feline Coronavirus (FCoV) Antigen Test	Feces	GFFCO-602a	Cassette	Gold	/	10 Tests/Kit
Feline Herpes Virus (FHV) Antigen Test	Secretions	GFFHV-502a	Cassette	Gold	/	10 Tests/Kit
retine herpes virus (FHV) Antigen Test	Secretions	FFFHV-502a	Cassette	Fluorescence	10 IU	10 Tests/Kit
Foling Denyovirus (FDV) Antigen Test	Feces	GFFPV-602a	Cassette	Gold	/	10 Tests/Kit
Feline Parvovirus (FPV) Antigen Test	reces	FFFPV-602a	Cassette	Fluorescence	10 IU	10 Tests/Kit
Feline Parvovirus (FPV) & Coronavirus (FCoV) Antigen Combo Test	Feces	GFFPC-622a	Cassette	Gold	/	10 Tests/Kit
Feline Serum Amyloid A (fSAA) Test	WB/S/P	FFFSA-402a	Cassette	Fluorescence	5 mg/L	10 Tests/Kit
Toxoplasma (Toxo) IgG/IgM Test	WB/S/P	GFTOX-402a	Cassette	Gold	/	10 Tests/Kit

Non-Infectious Disease

Product Description	Specimen	Catalog No.	Format	Cut-off Value	Kit Size
Micro-Albumin Test	Urine	GIHSA-101a√	Strip	20 μg/mL	100 Tests/Kit
WICIO-Albumin Test	Offile	GIHSA-102a	Cassette	20 μg/mL	25 Tests/Kit
Vaginal pH Test	Vaginal Secretion	VPH-501a ^{New}	Strip	3.8-4.4	100 Tests/Canister

Autoimmunity

Product Des	cription	Specimen	Catalog No.	Format	Kit Size
Rheumatoid Fact	tor IgM Test	S/P	GCRF(IgM)-302a	Cassette	25 Tests/Kit
Total IgE Test		S/P	GCIGE-302a	Cassette	25 Tests/Kit





Product Description	Model			
Urine Analyzer	Healgen 500√			
Urine Analyzer	Healgen 501√			
Colloidal Gold Test Reader	OG-D180			
Handheld Oral Fluid Drug Test Reader	OG-D200			
Multi-Function Colloidal Gold Test Reader	OG-D600			
Fluorescence Immunoassay Analyzer	OG-G200			
Handheld Fluorescence Immunoassay Analyzer	OG-G300			
Mini Immunofluorescence Analyzer	OG-H100√			
Veterinary Fluorescence Immunoassay Analyzer	OG-V100			
√CE Marked †Cleared for US 510(k)	In Specimen column: \	NB: Whole Blood	S: Serum	P: Plasma



Zhejiang Orient Gene Biotech Co., Ltd was founded in December 2005 and listed on the SEE STAR Market on February 5, 2020 (securities code: 688298).

Orient Gene specializes in R&D, production and sales of in vitro diagnostic products, mainly covering infectious diseases (including COVID-19 test series), toxicology, tumor markers, cardiac markers and fertility testing, etc. Through 16 years of technology accumulation and continuous investment in R&D, the Company has independently developed hundreds of products. The company own more than 200 authorized patents, and has obtained more than 500 product medical device certifications at home and abroad. The Company's sales network covers more than 100 countries, products are mainly sold to Europe, America and other developed countries.

Healgen Scientific LLC, a wholly owned subsidiary of Zhejiang Orient Gene Biotech Co., Ltd develops, manufactures and commercializes in vitro diagnostic test systems worldwide. Our product portfolio spans multiple testing categories and analytes to meet various clinical and laboratory needs.

> Healgen Scientific Limited Liability Company Add: 3818 Fuqua Street, Houston, TX77047, USA. Tel: +1 713-733-8088 Toll free: 866 982 3818 Fax: +1713-733-8848

E-mail: <u>Healgensales@healgen.us</u> (For South America and North America) Web: http://www.healgen.com

> Zhejiang Orient Gene Biotech Co., Ltd Add: 3787#, East Yangguang Avenue, Dipu Street, Anji, Huzhou, Zhejiang, China. P.C.: 313300 Tel: +86-572-5303755/5303756 Fax: +86-572-5226222

E-mail: sales@orientgene.com (For rest of world) Web: http://www.orientgene.com

Rev.08/2022

PRODUCT CATALOG

Enhancing Global Health



