NC EMERGE™

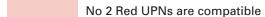
PTCA Dilatation Catheter

Improved Profiles for Simultaneous Use of Two Balloons in a 6F* Guide²

Ø	Length (mm)					
(mm)	6	8	12	15	20	30
2.00	H749 3927606200	H749 3927608200	H749 3927612200	H749 3927615200	H749 3927620200	H749 3927630200
2.25	H749 3927606220	H749 3927608220	H749 3927612220	H749 3927615220	H749 3927620220	H749 3927630220
2.50	H749 3927606250	H749 3927608250	H749 3927612250	H749 3927615250	H749 3927620250	H749 3927630250
2.75	H749 3927606270	H749 3927608270	H749 3927612270	H749 3927615270	H749 3927620270	H749 3927630270
3.00	H749 3927606300	H749 3927608300	H749 3927612300	H749 3927615300	H749 3927620300	H749 3927630300
3.25	H749 3927606320	H749 3927608320	H749 3927612320	H749 3927615320	H749 3927620320	H749 3927630320
3.50	H749 3927606350	H749 3927608350	H749 3927612350	H749 3927615350	H749 3927620350	H749 3927630350
3.75	H749 3927606370	H749 3927608370	H749 3927612370	H749 3927615370	H749 3927620370	H749 3927630370
4.00	H749 3927606400	H749 3927608400	H749 3927612400	H749 3927615400	H749 3927620400	H749 3927630400
4.50	H749 3927606450	H749 3927608450	H749 3927612450	H749 3927615450	H749 3927620450	
5.00	H749 3927606500	H749 3927608500	H749 3927612500	H749 3927615500	H749 3927620500	
5.50		H749 3927608550	H749 3927612550	H749 3927615550	H749 3927620550	
6.00		H749 3927608600	H749 3927612600	H749 3927615600	H749 3927620600	







* 6F - 2 mm

2 Bench and preclinical testing has shown that one 4.00 x 30 mm (or smaller) and one 3.25 x 20 mm (or smaller) Monorail balloon catheters can be inserted simultaneously into a 6F (minimum 0.070 in ID) guide catheter. These tests did not account for all clinical situations and differing anatomy. Care should be used when attempting to use two balloon catheters simultaneously in a guide catheter; this technique was not clinically evaluated for safety and effectiveness in a clinical trial. Balloon catheters with a diameter greater than those mentioned have not been tested for simultaneous use in a single guide catheter.

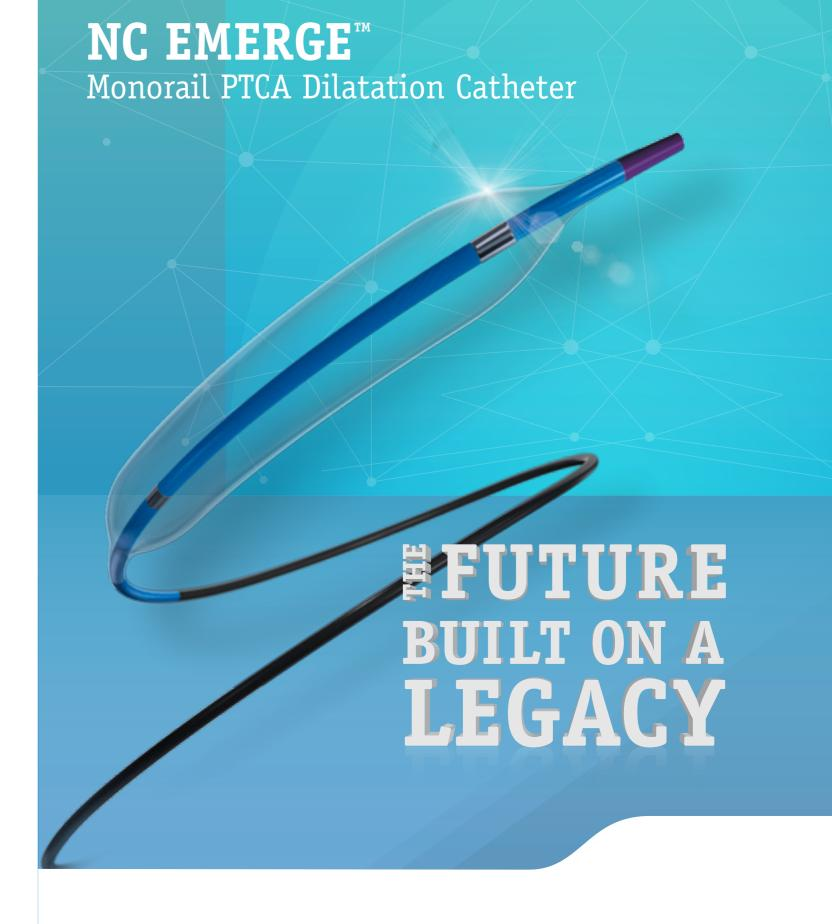
Testing completed by Boston Scientific Corporation. Data on file.

All cited trademarks are the property of their respective owners. CAUTION: The law restricts these devices to sale by or on the order of a physician. Indications, contraindications, warnings and instructions for use can be found in the product labeling supplied with each device. Information for the use only in countries with applicable health authority product registrations.

Information contained herein is for distribution outside the U.S., France & Japan only, Illustrations for information purposes - not indicative of actual



© 2015 Boston Scientific Corporation or its affiliates. All rights reserved.



With NC EMERGE™ you get pre-dilatation deliverability with post-dilatation compliance

Compliance matters. 1-5

Post-dilatation reduces complications and associated costs.1-5

Non-compliant balloon material

- Designed for less balloon growth
- Unique blend of balloon materials* provides excellent re-wrap

Ultra-low lesion entry profile*

Reduced crossing profile[†]

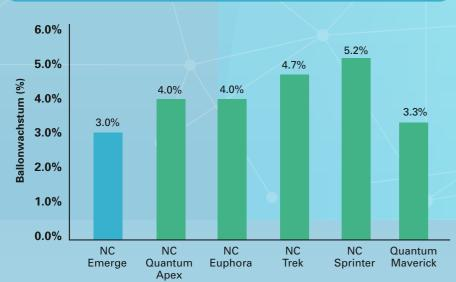
Platinum iridium marker bands

Non-compliant balloon material

Hydrophilic coating

Excellent Balloon Compliance





Non-compliant balloons are required for optimal stent expansion and apposition NC Emerge is the balloon that shows the most "true" non-compliance behaviour with less growth of the devices tested

Leon, M. The basic "tips and tricks" for DES im

Cheneau, et al., Circulation 2003;108;43-47

1 Testing completed by Boston Scientific Corporation (n = 15). Data on file. Bench test results may not necessarily be indicative of clinical performance. 12 - 18 ATM = 1216 - 1824 kPa

Platinum iridium marker bands

Bi-Segment™ inner shaft design

Slope[™] outer shaft

† Crossing profile is defined as the maximum diameter found between the proximal end of the balloon and the distal tip of the cathete

Reduced shaft profile'

Over-the-inner tip design