

X-RAY DOES NOT JOKE!





() 0598

Table of Contents

- About Us 1.
- Information and Recommendations 2.
- Lead / Leadfree and Cover Materials 3.

Radiation Protection Equipments and Accessories

- Coat Apron With Velcro 4.
- 5. Coat Apron For Anesthesia
- Coat Apron With Belt 6.
- 7. Front Apron
- Double Sided Apron 8.
- Double-Sided Apron Wrap Model 10.
- Vest Skirt Apron 11.
- Vest Skirt Apron Wrap Model 12.
- Surgical Apron 13,
- **Dental Apron** 14.
- **Aprons For Children** 15.
- Thyroid Collars 16.
- Gonad Shields Leg Protectors Ovary Shields 17.
- 18 **Exclusive Models**
- 19. **Protective Covers**
- Antibacterial Silver Line Radiation Protectors 20.
- Racks 22.
- 23. Lead Eyewear and Protective Masks
- Lead Surgical Gloves 24. **Radiation Protection Barriers**
- **Protective Curtains** 25.
- 26. Leaded Doors and Protective Barriers
- 27. Lead Glass
- 28. Protective Shields and Ceiling Mounted Systems
- Lead Shielding 29.
- 30. **Rontgen Accessories**
- 31. Negatoscopes
- 32. Colon Set

Preface

Aktif Dis Ticaret was established in 1993 by the purpose of serving the medical sector.

Out first commercial activity was importing the document microfilm recorder which lets archiving easy to Turkish market. Started to representate world-famous radiology accessories manufacturers in Turkey in 1995.

Meanwhile we specialized in protective aprons by importing and distributing all over to Turkey. By the experience on this area Aktif Dis Ticaret started to manufacture protective lead and leadfree aprons with its own brand Aktif X-Ray since 2002. You can look into our Aktif X-Ray brand protective aprons and accessories, which manufactured by % 100 Turkish capital in Turkey and exported to world with warrant of Aktif Dis Ticaret, in our catalog.

We are at your service with our prioritized customer satisfaction understanding and total quality policy. Aktif X-Ray is registered to Aktif Dis Ticaret by Turkish Patent Institute.

www.aktifxray.com

Quality Certificates - (SGS-ISO-UBB Authorization Certificate)

A same	IAIAIAIAI	A
	No 1 to 1 to 1 to 1 to 1 to	1 34
the second secon		Jose -
- Heren Caller	~~~~~~~~~~~~~~~~~~~~~~~~~~~~~~~~~~~~~~~	A CONTRACTOR
		6 8
A d	¥	0.15
- Contrado-	() İSTANBUL VALİLİĞİ	-
	İL SAĞLIK MÜDÜRLÜĞÜ	1
· Xa	IL SAGLIK MUDURLUGU	S 200 11
and the	TC. Sağlık Bakanlığı	a la
	ISTANBUL SAĞLIK	and the state
9 8	MÜDÜRLÜĞÜ	10 8
- A O	Beige No 34/TCSM/1895 - 0	08
-diminato	Tarih 07/03/2017	
	TIBBİ CİHAZ SATIŞ MERKEZİ YETKİ BELGESİ	7
• X S	MERKEZİN	(° × +
	Adı AKTİF DIŞ TİCARET İNŞAAT TURİZM VE TIBBİ ÜRÜNLER SAN. LTD. ŞTİ,	@ [.o.
	Adresi Altunizade Mh. Kuşbakışı Cd. No:29D/2 ÜSKÜDAR / İSTANBUL	
· · · · · · · · · · · · · · · · · · ·	IŞLETME SAHİBİ/SAHİPLERİ	S X a
-	Adı ve Soyadı : Aktif Dış Ticaret İnşaat Turizm ve Tibbi Ürünler Sanayi Limited Şirketi	- Color
0.10	SORUMLU MÜDÜRÜN	1
A A A	Mernis No :56098031440 Adi ve Soyadi :Mahmut KARAKUS	C Xe a
	Doğum Yeri ve Tarihi :SARIYER / 27.06.1983	000
	Sorumlu Müdür Yeterlilik Belge Tarihi ve Numarası: 15.11.2015 / SM7997	- Alasta
·	Yukarıda adı ve adresi belirtilen tıbbi cihaz satiş merkezinin sorumlu müdür Mahmut KARAKUŞ sorumluluğunda faaliyet göstermesi uygun görülmüştür.	38 .
-time	Bu Belge 15/05/2014 tarih ve 29001sayılı Resmî Gazete de yayımlanan "Tıbbi Cinaz Satış, Reklam ve Tantım Yönetmeliği" hükümlerine göre düzenlenmişti	-
918	*T co	10 in
- 8 Q	e-imzalidir	08
-dimates	Prof. Dr. Kemal MEMiSOD Hand in Art and	- Col
100	Vali s. Il Sagirk Müdürü	
· 3. S.		St.
	ka laige KYO ngi na mana ngi ng ghong ghong addresali inco fie landenanges. "Berskan eletensis la araw ngan-s-frige ngiki gana n akwalana kilongfh dita-free digi-beliji di tita inak ite engesteleteksis."	-
·		2 8 .
- Colora	a to the and the and the and	and and and and and and and and and and
X	* V * V * V * V * V	All -
175 \$	中美中美中美中美中美	ALCO .
		1

Tel: +90 216 474 46 48 | Fax: +90 216 474 48 19 info@aktifxray.com



Useful Information and Recommendations

General Information about Protective Aprons

Operator should make the right selection for the protective aprons for maximum protection in order to protect his/her body's most affected area by radiation. Especially chest, upper body, gonad and thyroid areas should be protected as a priority.

Aktif X-Ray protective aprons and accessories are manufactured by following the latest technology. With the utilization of advanced radiology

instruments, we manufacture modern, light-weight, flexible, including rubber mixed lead models which have high protectivity. Aktif x-ray protective aprons and accessories are designed to be favorable for long term treatments to patients.

Points to Consider During Order Process

It is highly important to wear an apron that fits on your body size.

Recommended Sizes;

Chest

- Chest dimensions for Small size 80-90 cm
- Chest dimensions for Medium size 90-104 cm
- Chest dimensions for Large size 104-120 cm

Length

- 90 cm apron is for 1.45 to 1.55 cm length
- 100 cm apron is for 1.55 to 1.60 cm length
- 110 cm apron is for 1.65 to 1.70 cm length
- 120 cm apron is for 1.75 to 1.85 cm length
- 130 cm apron is for 1.85 to 1.90 cm length

Please indicate your color preferences. Pocket, name or logo can be added upon request. Additional snap fastener or rubber belt can be added upon request. (For double sided models)

Certification

As it is directly associated with risks that cause very serious consequences such as irreversible harm to health or death, radiation protective aprons and accessories are in the scope of 2016/425 Personal Protection Equipment Regulation/Category 3 (complex design) and have to be certified according to regulation before placing the market.Ê Manufacturer should add approved notified body number beside to CE mark on the product label after getting EC Type Examination and Module C2 or Module D certificates from the notified body.



X-Ray Protection Apron



X-Ray Protection Apron

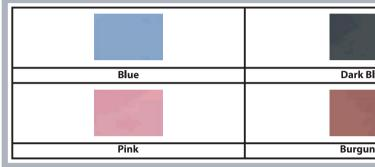


Material Used

Protective Aprons and Accessories' Cover Material

Standard Fabric: Oxford type fabric which is produced especially for x-ray protection aprons with color variations shown below are used in manufacturing. This fabric is long-lasting and easy wiping in term of hygiene.

Color Options



Interior Material

The interior lead or lead free polymer rubber material used for Aktif X-Ray Protective Aprons and Accessories is imported abroad and used in accordance to international standards. Our protective aprons received appreciation in Turkey and many other countries with its high quality materials and perfect workmanship.

Our standard protective aprons and accessories are made out of a light compound which contains polymer and protective material mixture. Besides standard 0,125 mm LE, 0,175 mm LE, 0,25 mm LE protective material thicknesses, upon the customer request, we can produce aprons in different protective values.

Light Weight

This protective product we called as light weight is 22% lighter but has the same protective capability as the other brands' similar products.

Lead Free

We can use nature friendly, easy recyclable lead free material with the same protection level of leaded one in our products upon customer request

Protection Value

Light Weight and Lead Free protective materials' protection value is at 80 kV,

0,50 mm Pb protective material protection ratio %99

0,35 mm Pb protective material protection ratio %97

0,25 mm Pb protective material protection ratio %95

Fabric Color Options



Blue	Gray
ndy	Green



Coat Apron With Velcro

This model is designed for user who are exposed to x-ray for long term. It is an ideal model for protection against scattered x-ray expose. It provides maximum comfort, flexibility and lightness to users by its easy wear and take-off feature.

Thanks to its special design, perfectly covers the shoulder and body and it is adjustable according to user's body for maximum protection even on shoulder bones.

Lead

LightWeight Lead LeadFree (optional)

Lead Front: 0,35 mm Pb or 0,50 mm Pb Back: 0,25 mm Pb

Size	Front (Pb)	Back (Pb)	Length	Article
CAAALI			90 cm	128
SMALL	0,35	0,25	100 cm	129
Shoulder	mm	mm	110 cm	130
Width	11111		120 cm	606
40 cm			130 cm	607
			90 cm	132
Llin Cine	0,50	0,25	100 cm	133
Hip Size 60 cm	mm	mm	110 cm	134
00 Cm			120 cm	608
			130 cm	609
MEDIUM			90 cm	135
Shoulder	0,35	0,25	100 cm	136
Width	-	mm mm	110 cm	137
48 cm			120 cm	138
40 CIII			130 cm	139
			90 cm	140
Hip Size	0,50	0,25	100 cm	141
60 cm	mm	mm	110 cm	142
00 Cm			120 cm	143
			130 cm	144
LARGE			100 cm	145
Shoulder	0,35	0,25	110 cm	146
Width	mm	mm	120 cm	147
53 cm		130 cm	148	
55 Cm			100 cm	149
Hip Size	0,50 mm	0,25 mm	110 cm	150
75 cm			120 cm	151
/5 CM			130 cm	152

-

Coat Apron For Anesthesia

It provides very comfortable usage with its 16cm elastic belt and large velcro bands on back protection extension. Users can keep wearing it during your routine x-ray procedures easily.

Lead LightWeight Lead LeadFree (optional)

Lead Equivalent Front: 0,35 mm Pb or 0,50 mm Pb Back: 0,25 mm Pb



Size	Front (Pb)	Back (Pb)	Length	Ar
CNAALI			90 cm	1.
SMALL	0,35	0,25	100 cm	1
Shoulder	mm	mm	110 cm	1
Width			120 cm	1
40 cm			130 cm	1.
			90 cm	1.
Llin Cine	0,50	0,25	100 cm	1.
Hip Size	mm	mm	110 cm	1
60 cm			120 cm	1
			130 cm	1
MEDIUM			90 cm	1
Shoulder	0,35	0,25	100 cm	1
Width	mm	mm	110 cm	1
48 cm			120 cm	1
48 CM			130 cm	1
			90 cm	1
Him Cine	0,50	0,25	100 cm	1
Hip Size 60 cm	mm	mm	110 cm	1
60 CM			120 cm	1
			130 cm	1
LARGE			100 cm	1
Shoulder	0,35	0,25	110 cm	1
Width	mm	mm	120 cm	1
			130 cm	1
53 cm			100 cm	1
Hin Size	0,50	0,25	110 cm	1
Hip Size 75 cm	mm	mm	120 cm	1
/5 CIII			130 cm	1

Coat Apron With Belt

This model is mounted to extension of back protection and it is ideal to distribute the load on shoulders for long-term use.

Lead LightWeight Lead LeadFree (optional)

Lead Equivalent Front: 0,35 mm Pb or 0,50 mm Pb Back: 0,25 mm Pb



Size	Front (Pb)	Back (Pb)	Length	Article
CNAALL			90 cm	102
SMALL	0,35	0,25	100 cm	103
Shoulder Width	-	mm mm	110 cm	104
			120 cm	600
40 cm			130 cm	601
			90 cm	106
Llin Cine	0,50 0,25	100 cm	107	
Hip Size	mm	mm	110 cm	108
60 cm			120 cm	602
			130 cm	603
MEDIUM			90 cm	109
Shoulder	0,35	0,35 0,25	100 cm	110
Width	mm mm	110 cm	111	
48 cm			120 cm	112
40 CIII			130 cm	113
			90 cm	114
Hip Size	0,50	0,25	100 cm	115
60 cm	mm	mm	110 cm	116
00 CM			120 cm	117
			130 cm	118
LARGE			100 cm	119
Shoulder	0,35	0,25	110 cm	120
Width	mm	mm	120 cm	121
53 cm			130 cm	122
55 CM	0.50	0.25	100 cm	123
Hip Size	0,50	0,25	110 cm	124
75 cm	mm	mm	120 cm	125
75 CIII			130 cm	126



Front Apron

This more preferred model is designed for ones who are exposed to x-ray for long term. This is an ideal model for scattered x-ray from front side of operators. It gives maximum comfort, flexibility and lightness to operators with easy wear and take-off feature

It can be produced with belt and velcro upon customer request.

Lead LightWeight Lead LeadFree (optional)

Lead Equivalent Front : 0,35 mm Pb or 0,50 mm Pb



Size	Front (Pb)	Length	Arti
SMALL		90 cm	35
Shoulder	0,35	100 cm	35
Width	mm	110 cm	35
40 cm		120 cm	35
40 Cm		130 cm	35
		90 cm	35
Hip Size	0,50	100 cm	35
Hip Size 60 cm	mm	110 cm	35
00 Cm		120 cm	35
		130 cm	35
MEDIUM		90 cm	36
Shoulder	0,35 mm	100 cm	36
Width		110 cm	36
48 cm		120 cm	36
40 CM		130 cm	36
		90 cm	36
Hip Size	0,50	100 cm	36
Hip Size 60 cm	mm	110 cm	36
		120 cm	36
		130 cm	36
LARGE		100 cm	37
	0,35	110 cm	37
Shoulder Width	mm	120 cm	37
		130 cm	37
53 cm		100 cm	37
Hip Size	0,50	110 cm	37
Hip Size 75 cm	mm	120 cm	37
/ 5 cm		130 cm	37

Double Sided Aprons

This more preferred model is designed for long term x-ray exposure. It gives maximum comfort, flexibility and lightness to operators with easy wear and take-off feature. It can be produced with belt, thick banded and with Velcro upon customer request.

Lead LightWeight Lead LeadFree (optional)

Lead Equivalent Front : 0,35 mm Pb or 0,50 mm Pb Back: 0,25 mm Pb

Size	Front (Pb)	Back (Pb)	Length	Velcro	Belt	Snap
SMALL			90 cm	228	253	283
Shoulder	0,35	0,25	100 cm	229	254	200
Width	mm	mm	110 cm	230	255	201
40 cm			120 cm	612	256	202
			130 cm	613	257	203
			90 cm	232	258	204
Hip Size	0,50	0,25	100 cm	233	259	205
90-110	mm	mm	110 cm	234	260	206
cm			120 cm	614	261	207
			130 cm	615	262	208
MEDIUM			90 cm	235	263	209
Shoulder	0,35	0,25	100 cm	236	264	210
Width	mm	mm	110 cm	237	265	211
48 cm			120 cm	238	266	212
			130 cm	239	267	213
			90 cm	240	268	214
Hip Size	0,50	0,25	100 cm	241	269	215
110-125	mm	mm	110 cm	242	270	216
cm			120 cm	243	271	217
			130 cm	244	272	218
			100 cm	245	274	220
LARGE Shoulder	0,35	0,25	110 cm	246	275	221
Width	mm	mm	120 cm	247	276	222
53 cm			130 cm	248	277	223
			100 cm	249	279	225
Hip Size	0,50	0,25	110 cm	250	280	226
125-140	mm	mm	120 cm	251	281	227
cm			130 cm	252	282	284





Double Sided Apron with Belt



-9-

Double Sided Apron with Snap

Double-Sided Apron Wrap Model

This wrap model apron provides perfect protection for front side of the body because it covers front completely. For the two sided x-ray expose, overall protection level is keeped as 0,25 mm Pb at single front part, so it gives 0,50 mm Pb protection for long term use by a lighter weight apron.

It gives maximum protection and preferred by operator of Cardiology department and fields where there is too much x-ray. It has two models with belt and without belt giving maximum protection.

It can be weared like a jacket and its cruvaze style overlaps to each other in order to give full protection on front side of human body and gonad region. The shoulder pads decreases the load over the shoulders.

Lead : LightWeight Lead

LeadFree (optional)

Lead Equivalent Front: 0,35 mm Pb or 0,50 mm Pb Back: 0,25 mm Pb



Size	Front (Pb)	Back (Pb)	Length	Article
			90 cm	520
SMALL	0,35	0,25	100 cm	521
Shoulder Width	mm	mm	110 cm	522
40 cm			120 cm	523
40 Cm			130 cm	524
Hip Size			90 cm	525
90-110	0,50	0,25	100 cm	526
cm	mm	mm	110 cm	527
			120 cm	528
			130 cm	529
			90 cm	530
MEDIUM	0,35	0,25	100 cm	531
Shoulder	mm	mm	110 cm	532
Width			120 cm	533
48 cm			130 cm	534
			90 cm	535
Hip Size 110-125	0,50	0,25	100 cm	536
cm	mm	mm	110 cm	537
CIII			120 cm	538
			130 cm	539
LARGE			100 cm	541
Shoulder	0,35	0,25	110 cm	542
Width	mm	mm	120 cm	543
48 cm			130 cm	544
			100 cm	546
Hip Size	0,50	0,25	110 cm	547
125-140	mm	mm	120 cm	548
cm			130 cm	549



Vest Skirt Aprons

This so chick skirt and vest combination model provides ease for movement capability by distributing the weight between shoulders and waist. Skirt and vest model can be produced besides of our standard body size given above according to exact body size of operators upon request.

Lead

LightWeight Lead LeadFree (optional)

Lead Equivalent

Front : 0,25 mm Pb or 0,35 mm Pb (At the overlapped area in front side, the lead value is double) Back: 0,25 mm Pb





402

417

403

65 cm

60 cm

Vest Skirt Apron Wrap Model

This so chick skirt and vest combination model provides ease for movement capability by distributing the weight between shoulders and waist. Vest Skirt Apron Wrap Model provides perfect protection by fully covering front of the body with its overlapping panels (0,175 mm / 0,25 mm Pb). For instance, to provide 0,50 mm Pb protection for front of the body, two 0,25 mm Pb panels are arranged to be overlapped. Besides the light weight in long term usage, wrap models also provides highest level of protection. Vest Skirt Apron Wrap Model can be produced besides of our standard body size given above according to exact body size of operators upon request.

Lead

LightWeight Lead LeadFree (optional)

Lead Equivalent

Front: 0,35 mm Pb or 0,50mm Pb (At the overlapped area in front side, the lead value is double) Back: 0,25 mm Pb



Size	Front (Pb)	Back (Pb)	Vest Length	Skirt Length	Article
CNAALL	0,35 mm	0.25	()		430
SMALL	0,50 mm	0,25 mm	60 cm	55 cm	420
MEDIUM	0,35 mm	0.25 mm	60 cm	60 cm	431
MEDIOM	0,50 mm	0,25 mm	60 CM	00 Cm	421
LARGE	0,35 mm	0,25 mm	60 cm	65 cm	432
LANGE	0,50 mm	0,23 mm	00 Cm	05 Cm	422



Surgical Apron

It can be worn under the surgical gown to provide protection to operators in case of continuous shooting. Doctors do not want to take off it by themselves because they should not risk the hand sterilization. That's why an assistant can take off the velcro band, so the protection apron drop down. No need to use this apron if the shooting is finished.

Lead LightWeight Lead LeadFree (optional)

Lead Equivalent Front : 0,35 mm Pb or 0,50 mm Pb Back : 0,25 mm Pb





Size	Front (Pb)	Article
50 x 80 cm		405
60 x 90 cm		406
60 x 100 cm	0,25	407
60 x 110 cm		408
60 x 120 cm		409
50 x 80 cm		410
60 x 90 cm		411
60 x 100 cm	0,35	412
60 x 110 cm		413
60 x 120 cm		414

Dental Aprons

Dentists uses medical radiological examination technics as Panoramic, Periapical, Sefalometric, Sinus graphics very often for diagnostic. That's why it is necessary to use protective aprons and thyroid collars during the treatment. Specially for children and pregnant it is not allowed to make shooting without protective apron.

Lead

LightWeight LeadFree (optional)

Lead Equivalent Lead Front: 0,35 mm Pb or 0,50 mm Pb Back: 0,25 mm Pb

Size	Front (Pb)	Back (Pb)	Length Width	Article
CMALL	0,35 mm	0.25	60x60	341
SMALL	- 0,50 mm 0,25 mm	cm	320	
MEDIUM	0,35 mm	0.25 mama	70x60	342
	0,25 mm 0,25 mm	cm	321	
	LARGE 0,35 mm 0,25 mm	,35 mm 0.25 mm	75x75	343
LANGE	0,50 mm	0,2311111	cm	322





Patient Protection Apron

This model is produced especially for patient under dental treatment. This model eases the usage and has thyroid protector which provides giving maximum protection to user.

Lead

LightWeight Lead LeadFree (optional)

Lead Equivalent

Front: 0,35 mm Pb or 0,50mm Pb

Size	Pb	Dimensions	Article
STANDARD	0,35 mm	60 x 100 cm	323
JIANDARD	0,50 mm	00 x 100 cm	340

Aprons For Children

Children aprons are produced mostly as front and back protected. They are produced with belt to fit it to the body well and gives maximum safety and ease for usage.

Coat Apron For Children

Lead LightWeight Lead LeadFree (optional) Lead Equivalent Front: 0,50 mm Pb Back: 0,25 mm Pb

Size	Front (Pb)	Back (Pb)	Article
3-5 Years			501
6-8 Years	0,50 mm	0,25 mm	502
9-12 Years			503
Set			504







Double-Sided Apron For Children

The models are ease to wear and take off. They are tightened by Velcro bands. This model gives maximum protection and safety for children.

Lead

LightWeight Lead LeadFree

Lead Equivalent

Front: 0,50 mm Pb Back: 0,25 mm Pb

Size	Front (Pb)	Back (Pb)	Article
3-5 Years	0,50 mm	0,25 mm	505
6-8 Years			506
9-12 Years			507
Set			508

Thyroid Collars

It is produced in order to protect the thyroid region which is one of the most effected part in human body from x-ray. It has 5 models: Standard, Hat Model, Large Hat Model, Panoramic and Children.

It is recommended operators to have their own private thyroid collar as a matter of hygiene (sweating).

The standard model can be mounted to double-sided aprons by snap fastener. It should be sewed to only Front side closed aprons

Lead LightWeight Lead LeadFree(optional)

Lead Equivalent 0,50 mm Pb

Model	Pb	Kod
Panoramic		316
Large Hat Style		317
Standard	0,50 mm	318
Hat Style]	319
For Children		328
Hat Style Children	1	319/1



Hat Style Children



Standard







Hat Style - 16 -



Large Hat Style

Ovary Shields and Gonad Shields

Ovary is the most sensitive regions of our bodies - where our genitals are located – to X-RAY.

AKTIF X-RAY ovary shields provides ease for use, comfort and cleanliness and starts from 1.00 mm Pb lead level to provide the maximum protection.

It is produced as 3 different models for 0-9 years, 9-16 years and over 16 years users.

Lead
LightWeight Lead
LeadFree(optional)

Lead Equivalent 1,00 mm Pb

Size	Pb	Article
Small	1,00 mm	312
Medium		313
Large		314
Set		315



Leg Protectors

Leg protector is produced according to customer request and it has velcro fastener which enables usage for every size.

Size	Pb	Article
Standard	0,50 mm	329







Gonad Shields For Males

It must be used to protect gonad region –where our genitals are located-to X-Ray It is produced as 3 different models for 0-9 years, 9-16 years and over 16 years users.

Lead

LightWeight Lead LeadFree(optional)

Lead Equivalent

1,00 Pb

Size	Pb	Article
Small	1,00 mm	324
Medium		325
Large		326
Set		327

Lead: LightWeight Lead LeadFree (optional)

Lead Equivalent 0,50 mm Pb



Exclusive Models

We offer exclusive production options with high quality materials and perfect workmanship for our customers.

Arm and Wing Protectors

We can provide stitched or snap fastened arm / wing protectors for aprons on demand. It can be produced in six different color options and desired lead equivalent.





Arm Protector

Back Relief Belts

Back Relief Belts are needed due to the heavy weight of protective aprons, disfunctioning of belts in time. Contrary to similar belts' loss of elasticity in time, this design provides long term usage. These belts offer safe hold and ease to wear and take off with its nonslip, adjustable buckle or touch and close fastener. It can be produced in 4 different sizes (S,M,L,XL) and 6 different colors on demand.

Protective Caps

Perfectly fitted to head caps can be produced in a variety of lead equivalent values. They provide ease for usage with the touch and close fasteners.



Beret Model

Bonnet Model

Samurai Model

- 18 -




Half Aprons

Half aprons can be used for gonad/ovary protector or many other purposes. It is easy-to-use and can be tightened to waist by means of velcro belt.

Lead LightWeight Lead LeadFree(optional)

Lead Equivalent 0,50 mm Pb

Size	Pb	Article
20x25 cm		301
30x30 cm	0,50 mm	302
37x40 cm		303
40x50 cm		304
Set		305





Breast Shields

These shields are used in spine shoots. Its length can be adjusted with its touch and close fastener. For full spine shoots, it does not contain lead on neck. So it is ideal for scoliosis treatments.



Protective Covers

Any of the protective covers below can be used for all radiological environments. The important point is that you should select the proper size for your needs.

Lead

LightWeight Lead LeadFree(optional)

Lead Equivalent

0,35 mm Pb or 0,50 mm Pb

Size	Pb	Article
60x60 cm	0,35 mm	306
90x60 cm		307
120x60 cm		308
60x60 cm	0,50 mm	309
90x60 cm		310
120x60 cm		311



ANTIBACTERIAL SIVLER LINE RADIATION PROTECTORS

PURE SILVER AND PURE PERFORMANCE

Rego X-Ray combines x-ray protection with additional protection against bacterias, odour and offers an anti-static performance as well as a cooling effect.



ANTIMICROBIAL

Protection against growth of bacteria and fungus

ANTI-ODOR Eliminates odor in a natural way



ANTI-STATIC

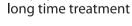
Offers protection against electrostatic charge

THERMOREGULATION

Keeps you cooler during a



t d



DURABLE

Permanent effect during the whole life of X-ray protection cloth



NEW



PURE SILVER AND PURE PERFORMANCE

Our silver line fabrics used in X-Ray protective aprons offers much more advantages when compared with regular ones.

Rego X-Ray silver line fabrics are produced with silver threads as its name suggests.

These silver threads have antimicrobial affect so it provides protection against growth of bacteria and fungus that cause odor. At the same time these threads have anti-static and thermoregulation features.

Fibre surface: no nanotechnology or complex chemical formula, just natural silver

Available in 4 colors: light-blue, navy-blue, emerald green and bordeaux.













Racks

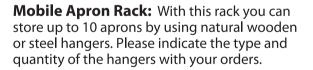
It is important to store aprons in proper condition in order to long last their use life. At the same time, easy reach, user friendliness, small size and easy mounting are essential points of storage conditions.

Wall Mounted Apron Rack : (2 arms -3 arms -5 arms): This user friendly and ergonomic hanger help to long last your apron's life. Special hooks can be mounted to this model for skirts.





Natural Wooden Hanger: Strong wooden body, stainless steel hook part and proper design long lasts your apron's life. Capacity is only one apron. Color is teak.





Steel Rack

Model	Article
Wall Mounted Rack For Gloves	400008
Wall Mounted Rack For Two Aprons	400025
Wall Mounted Rack For Three Aprons	400105
Wall Mounted Rack For Five Aprons	400104
Mobile Rack For Five Aprons Stainless Stee	400011
Mobile Rack For Ten Aprons Stainless Steel	400013
Natural Wooden Hanger	400015
Mobile Apron Rack	400111
Lux Mobile Rack with Shelf	400112

- 22 -

Lead Eyewear and Protective Masks

Lead Eyewear

Our lead eyewear is well-selected and gives the highest protection and comfort of use to operators. Panorama type eyewear is advised to be used in areas where there is radiation expose risk from sides of the head. PS: According to prescription of user, optically corrected lenses can be produced for panorama model.



Model	Pb	Article
Panorama	0,75 mm	700
Ultralite 99	0,75 mm	701
Fitover	0,75 mm	702
Ultralite 9935	0,75 mm	704
Ultralite 9941	0,75 mm	705
Alumilities 99AL	0,75 mm	706

Protective Masks

Panoramic Half Protection Mask

A mask of leaded acrylic protection – covering over to almost complete surface of the face-can be applied. It is ideal for minimum bad –effect of radiation. It can be cleaned very easily. It must be kept away from high pressure and temperature.

Panoramic Full-Face Protection Mask

Leaded acrylic mask protects the complete face from forehead to chin. It has 20cm length.

Adjustable headband gives use of comfort. It must be kept away from high pressure and temperature.

Model	Pb	Article
Panoramic Half Protection Mask	0,10 mm	707
Panoramic Full-Face Protection Mask	0,10 mm	708





Panoramic Half Protection Mask



Panoramic Full-Face Protection Mask

Lead Surgical Gloves

These gloves are made of natural dry rubber mixed with lead oxide. The mix of these two raw materials grants high elasticity and softness combined with the best x-ray protective curve without negative peaks typical of other protective materials. Each single gloves is controlled and tested by specialized operators that verify the full conformity to the Standards requisites and to the strictly requirements defined by our Quality Management System.

Models:

XP-1* Light Type XP-2** Medium Type XP-3*** Heavy Type

Where To Use :

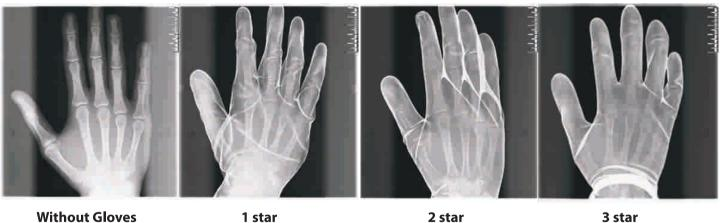
XP-1* Light Type : Gives, maximum touch sense, it is self-lubricated (ease wearing), used more at angiography urology, hematology, gastroenterology, light-simple surgical operations.

XP-2 Medium Type :** Medium thickness, self-lubricated (ease wearing), used more at urology, oncology centers, dentistry, surgery and cardiology.

XP-3*** **Heavy Type :** It has thicker materials and proper for traumatology and nuclear field.

Size	XP-1* Light	XP-2** Medium	XP-3*** Heavy
6 ½	750	756	762
7	751	757	763
7 ½	752	758	764
8	753	759	765
8 ½	754	760	766
9	755	761	767

Absorbtion and Screening Percentage	60 Kv	80 Kv	100 Kv
XP-1* Light	36%	31%	27%
XP-2** Medium	61%	54%	47%
XP-3*** Heavy	72%	65%	59%



Without Gloves

2 star

3 star

Lead Gloves

Aktif X-Ray lead gloves are flexible, homogenous and gives maximum safety to operator with 0,50mm Pb lead value.

Model	Pb	Article	
Leather Gloves	0,50 mm	772	



Protective Curtains

As Aktif X-Ray we produce radiation protective lead curtains which provides ease for apply and usage.

Lead

LightWeight Lead / LeadFree(optional)

Height Adjustable Mobile Protective Shield

This 60x60 cm sized, 0.50 mm Pb panel can be adjusted as 95x160 cm height. With 60 cm diameter aluminum caster system, it provides flexibility and can be immobilized with the 2 brake casters easily. We can produce it in any size and protective value on demand.

Curtains for Tables (Saddle Type)

These curtains can be produced as applicable for all types of tables and with the overlapping panel, it provides ease for usage while opening and closing the curtain. It is suitable for use in surgeries with C arm X-ray units and can be produced in any demanded size.

Lower Body Shields For Operation Tables

It can be mounted to operation table's accessories rail and protecting operator against secondary radiation coming through under secondary table. Table mounted model is designed to protect doctor and other stuff against to radiation during operation. Protective lead material's size is 116 cm x 76 cm , lead equivalent is 0,50mm Pb. Metal part is not magnetic. It can be mounted to both sides of operation table. It can move to front-back direction with ease on table accessory rail giving maximum comfort and safety.

Technical Features

Lead Equivalent: 0,50 mm Pb flexible curtain **Dimensions:** Length:116cm xHeight:76cm Color: Grev Metal Part: Aluminum

Article	Pb
901	0,25 mm
725	0,35 mm 0,50 mm
713	0,50 mm







Leaded Doors and Protective Barriers

Our company produces protective lead doors and protective barriers in any demanded size and provides the mounting service. Our protective barriers produced in high quality and with its featured caster system it provides high mobility compared to its equivalent products. And as our doors are rabbeted, they provide maximum protection against x-ray compared to its equivalent products. Standard color of our doors and doorframes is white/beige. We can also produce sliding doors on demand. Doors and protective barriers can be produced as double leaf and triple leaf. Please demand proposal by notifying the sizes of protective barriers and sizes you need.

Standard Protective Barrier

Dimensions of standard lead protective barrier is 100cm x 200cm. Strong caster system and eye height level lead glass give relax movement capability and wide view perspective to operator.

Standard Protective Barrier With Large Glass

Although the technical characteristics and sizes same as the standard protective barrier with a larger glass offers the user a wider viewing angle.

Model	Size	Pb	Glass Size	Article
Standard Protective Barrier	100x200 cm	2,0 mm	20 x 20 cm	720
Standard Protective Barrier With Large Glass	100x200 cm	2,0 mm	50 x 80 cm	721

Lead Doors


Aktif X-Ray produces custom made leaded doors according to customer needs and gives installation service. Single, double and sliding doorset options are available. Leaded jambs grant a continuous shielding together with wall panels. All doorsets are equipped with high quality handles, heavy duty hinges/sliding system and perfect workmanship. Please send technical drawing with dimensions and protection level when you ask quotation.

Model	Size	Pb	Article
Standard Lead Door	100x200 cm	2,0 mm	716



Standard Paravane

Standard Paravane with Large Glass





LEAD GLASS

Our lead glasses provide high quality transparency and protection. With high amounts of lead and barium substances it provides optimum protection between 100-300 Ky. We produce our lead glasses as 2600 mm x 1300 mm sized polished plates. At the same time, we can cut it in smaller sizes on demand. They are applicable for lamination so, they can be laminated with PV3 (polyvinyl butyral) as double layered. Our lead glasses are audited tightly and they have the certificate of conformity ISO 14001 and also guality standards.

- Benefits Of Med - X

- Protection to 100-300 Ky devices radiation
- Optimum Protection with high lead and barium
- Transparent
- Convenient For Lamination
- Big Sizes
- Up to 2600 mm x 1300 mm standard products.

- Area Of Usage

- Radiography and CT rooms
- Medical Diagnostic Screen
- Protective Window in Laboratories
- Lens of Protective Glasses
- Airport Safety Screens.



Thickness	Minimum Lead Equivalence (mm) for Stated X-Ray Tube Voltage					
mm	100kV	110kV	150kV	200kV	250kV	300kV
5,0-5,5 mm	1,7	1,6	1,5	1,3	1,3	1,3
7,0-8,5 mm	2,3	2,3	2,1	1,8	1,8	1,8
8,5-10,0 mm	2,8	2,8	2,5	2,2	2,2	2,2
10,0-12,0 mm	3,3	3,2	2,9	2,5	2,5	2,5
11,0-13,0 mm	3,7	3,5	3,3	2,8	2,8	2,9
14,0-16,0 mm	N/A	4,7	4,1	3,5	3,6	3,7
16,0-18,0 mm	N/A	N/A	4,6	4	4,1	4,3
	*N/A : Not measured value					



Lead Glass

Protective Shields and Ceiling Mounted Systems

Overhead Suspended Shield Model 354

This ergonomically designed shield can be moved partially over a patient and adjusted to provide maximum protection to the practitioner's eyes and upper body. A central joint enables the lead acrylic window to turn and tilt until the optimum position is achieved.

- 0,50 mm lead acrylic with ball & socket joint can be positioned at any angle
- Shield can be placed over the patient for maximum protection
- The decision to locate the cut-out on the left or right can be made during installation, according to its intended use
- A version without the cut-out can be rotated horizontally if a wider shield is required
- Optional flexible 0,50 mm Pb curtains can be factory fitted to either version
- Other sizes available

All of the above shields can be mounted on a ceiling column or on a ceiling track with or without a Surgical Lamp. Or, alternatively, on its own wall mounted.

Overhead Suspended Shield Model 351

The lead acrylic window of this shield is placed partially over the patient for effective protection against scatter radiation to the eyes and upper body. The wide format provides a safe zone for the practitioner and for personnel assisting close by.

The window can be turned to the most convenient angle or removed immediately for emergency access to the patient.

- 60x80 cm 0,50 mm lead acrylic window ensures protection against scatter radiation to the eyes & upper body
- Wide configuration provides a safe zone for user and personnel close by
- Contoured shield can be places over the patient for maximum protection
- A version without the cut-out Is available

• Optional 0,50 mm Pb flexible curtain can be fitted to either version for additional protection All of the above shields can be mounted on a ceiling column or on a ceiling track with or without o Surgical Lamp. Or, alternatively, on its own wall mounted.

Overhead Suspended Shield Model 350

These compact shields ensure maximum dose reduction to the eyes by the use of high-quality lead glass, with a lead equivalency of 2,00 mm Pb.

The windows can turn horizontally & vertically until the ideal angle is obtained for protection. This also helps eliminate reflections from lights or other equipment and ensures a clear view of the patient.

- Easy to move overhead shield
- Maximum protection for eyes & thyroid
- Available as 30x40 cm or 40x50 cm
- 2,00 mm Pb lead window with 0,50 mm Pb curtain @150 kV
- Different curtain lengths available

Ceiling Track Mounted Shields & Surgical Lamps

A ceiling track provides maximum positioning flexibility, enabling the shield and/or lamp to be moved easily into the working area. When not in use they can be parked up to 5.5 metres away.

- Ceiling tracks are 2,5 metres long, compact and exceptionally easy to install & use. They can a positioned at any angle across the ceiling.
- Ceiling tracks are useful when static mounts prevent the movement of other equipment.
- The smooth running track track carriage will accommodate one or two shileds or surgical lamps or a combination of both.
- An additional carriage can be fitted if independent movement of a lamp and shields is required.





Lead Shielding

Radiation safety rules and regulation requires wall of the rooms (Radiograpy, tomography, computer aided tomography, radiotherapy, X-Ray) to be leaded isolation. Our company produces also windows and doors of these rooms beside their walls. Please send your inquiry with technical drawing of your room.

What we do;

By our team having 25 years experience;

Shielding for radiography and tomography rooms according to TAEK and World standards. Design and shielding for dental panoramic radiography rooms. Fully customized leaded doors in different models and sizes Fully customized protective barrier (fixed, mobile and any size).



WINDOWS – FLOORS – CEILINGS SHIELDINGS

X-Ray Windows Shielding:

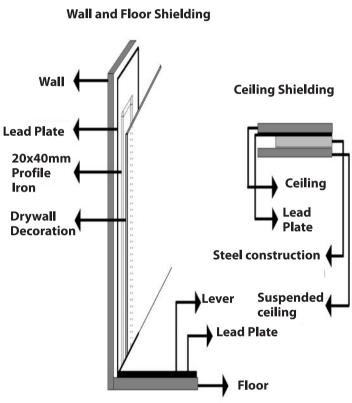
X-Ray windows shielding system is made by sliding shutters, made of strong wood box panels with interposed lead, calibrated and brushed.

X-Ray Floor Shielding With Lead Sheets:

For shielding are used lead sheets protected by tarred felt paper. The sheets overflow near the junctions and wall edges to avoid escape radiations outgoing.

X-Ray Ceýlýng Shielding:

Ceiling shielding is made using X-Ray panels with the same features of wall-panels. Panels fixing is made of wood structure (minimum section cm 6x6) fixed on ceiling by supports.



Rontgen Accessories


Positioning Aids

We have positioning aids set which are used during radiological examination and theraphies. The set includes 9 parts; 2 circular, 1 cylindrical, 1 rectangle, 4 triangle, 1 pyrisma.

Definition	Article
Standard Kit with Bag (uncoated)	614013
Standard Kit with Bag	614113
CT shots model	614118
New Polyetilen Kit with Bag	614213
Multipurpose Pad	666666



Positioning Aids



Patient Table Pad

It can be produced in customized size upon request. Width : 60 cm Height : 200 cm



Patient Table Pad

Lead Letters and Warning Signs

We provide a variety of lead letters and numbers. Warning signs are mandatory to use in radiation exposed areas.



Lead Letter and Markers



DO NOT ENTER

Computerized Tomography Grayshield Eye and Thyroid Protectors

Grayshield eve and thyroid protectors (1,4 mm thickness) provides 0,125 mm Pb lead equivalent protection.

Grayshield Thyroid Protectors

Grayshield Thyroid Protectors are designed to fit exactly on adam's apple and produced to protect thyroids, which are sensitive to x-rays, during tomography and other radiographies.



Grayshield Eye Protectors

Grayshield Eye Protectors are designed to cover front and side of the eyes and they reduce the x-ray exposure significantly during tomography and radiographies. It is applicable for any face shape by its hypoallergenic adhesive tape.



As Grayshield Tyhroid and Eye Protectors are for single use only, they are prevent contagious diseases. They can be considered as domestic waste because they are composed of barium sulfate.

Negatoscopes

Technical Specifications

- 34 mm thickness
- TFT-LCD screen with homogeneus light
- Special light characteristic for rongten, mammography, MR and CT films
- Using desired panels
- Special light colors and intensity
- 6-8 years lamp life
- Minimum eye fatigue due to vibration-free light source
- Energy saver lamps (CCFL/LED)
- Use option DC12V or AC 220 V
- Stylish design
- Optional specialized production
- Can be mounted horizontally of vertically
- Can be used on table with back stand
- 2 year warranty



Vertical Negatoscope for Spinal Cord shootings

IRIS Light Type	IRIS Circle	Bright Power	Arti
Standard	5-100 mm	70.000 lux	643
Model - An	5-100 mm	70.000 lux	643

NOTE: Please ask information about mammography negatoscope.

STANDARD MODELS



Panoramic Negatoscope (25x40 cm) Article: 643006



Single Negatoscope (44,7x51,4 cm) Article: 643100



Double Negatoscope (80,4x51,4 cm) Article: 643101



Triple Negatoscope (116,4x51,4 cm) Article: 643102



Quadruple Negatoscope (151,6x51,4 cm) Article: 643103



Colon Set

Instruction For Use

- 1. Join the application tip and enema bag,
- 2. Close all clamps,
- 3. Pour prepared solution to enema bag,
- 4. Close and tighten the lid of enema bag,
- 5. Before apply to patient, open clamp on application hose in order tol et solution to reach to tip,
- 6. Lubiracete the tip using Vaseline,
- 7. Locate the tip slightly inside rectum,
- 8. Squeeze the pump once and inflate the silicon balloon by opening clamp.

A) SLIMLINE – 3 WAYS DOUBLE CONTRAST COLON TIP

- 1. 18 mm diameter flexible tip and air canal with clamp for dispensing the radioopac material to body,
- 2. Silicon balloon and clipped air entry part which keeps tip sticked to body during application,
- 3. Air entry with clamp for air radiographic shots.

B) SLIMLINE – 1 WAYS DOUBLE CONTRAST COLON TIP

- 1. 18 mm diameter flexible tip and air canal with clamp for dispensing the radioopac material to body,
- 2. Silicon balloon and clipped air entry part which keeps tip sticked to body during application,
- 3. Air entry with clamp for air radiographic shots.

C) ENEMA BAG

- 1. Designed specially in order to increase speed of solution flow,
- 2. It has scale, it can contain 3000 ml solution in fully capacity,
- 3. Screwed and airy lid,
- 4. Clamper Extention Hose.

CONSIDERE POINTS

- 1. Do not use vinil or latex containing gloves,
- 2. Take care of not to make pressure to vagus nerve,
- 3. Do not make fast or deeper the application,
- 4. Sqeeze the pump only once in order to inflate approx. 100cc air, do not give more, it can explode and harm patient.

THIS PRODUCT IS APPLICABLE FOR DOUBLE OR SINGLE CONTRAST USAGE. IT IF SINGLE USE. PUMP IS NOT FOR SINGLE USE SO, THE SET DOES NOT CONTAIN PUMP. IT CAN BE PROVIDED ON DEMAND. THE COLON TUBE IS PRODUCED WITH ENVIRONMENT FRIENDLY PLASTIC, PLEASE DISPOSE IT PROPERLY AFTER USAGE.

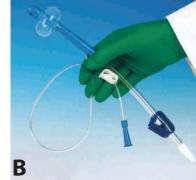
DO NOT USE IN THE FOLLOWING SITUATIONS:

- 1. Do not use on patients have colostomy.
- 2. Pump;
- a) In rectal anastomosis that don't go in deep,
- b) In proctitis, inflammatory or neoplastic rectum diseases,
- c) In first rectal surgery attempts.











Model	Code
Double Contrast Colon Tube	613001
Single Contrast Colon Tube	613002
Medium Bag	613008
Pump	613004

A FEW OF OUR REFERENCES

















































MEDIVIA















X-RAY DOES NOT JOKE!

AKTIF DIS TICARET Altunizade Mah. Kusbakisi Cad. Asuroglu Sit. D Blok No:25 D:1/2 Üsküdar / Istanbul Tel.: +90 216 474 45 48 - 474 51 91 Fax: +90 216 474 48 19



www.aktifxray.com info@aktifxray.com



Published 2000 pieces on 30.03.2018 by Detay Ofset Matbaacilik ve Etiket Yilmaz Bekci with the subsdy of Kosgeb. www.kosgeb.gov.tr



The management system of



AKTIF DIŞ TİCARET İNŞAAT TURİZM VE TIBBİ ÜRÜNLER SANAYİ LİMİTED ŞİRKETİ

KUSBAKISI CAD. ASUROGLU SITESI 29/1-2, D-BLOK ALTUNIZADE USKUDAR ISTANBUL Turkey

has been assessed and certified as meeting the requirements of

Regulation (EU) 2016/425 Module D

For the following activities Manufacturing of X-Ray Protective Lead and Leadfree products and X Ray Protective Eyewear.

Note: All products marked CE0598 must have a valid EU type-examination certificate issued under Module B of the PPE Regulation (EU) 2016/425.

This certificate is valid from 05 July 2023 until 05 July 2026 and remains valid subject to satisfactory surveillance audits.

Issue 5. Certified since 18 October 2018

Authorised by Anna Ruhala

SGS FIMKO OY Notified Body 0598 Takomotie 8, FI-00380 Helsinki, Finland t +358 9 696 361 - www.sgs.fi



This document is an authentic electronic certificate for Client' business purposes use only. Printed version of the electronic certificate are permitted and will be considered as a copy. This document is issued by the Company subject to SGS General Conditions of certification services available on Terms and Conditions SGS. Attention is drawn to the limitation of liability, indemnification and jurisdictional clauses contained therein. This document is copyright protected and any unauthorized alteration, forgery or falsification of the content or appearance of this document is unlawful.







for the management system according to ISO 9001:2015

The proof of the conforming application with the regulation was furnished and in accordance with certification procedure it is certified for the company

AKTIF DIŞ TIC. İNŞ. TURZ. VE TIBBI ÜRÜNLER SAN. LTD. ŞTI.

Kuşbakışı Cad. Aşuroğlu Sit. D Blok No: 29/1-2 34622 Üsküdar – Istanbul / Türkiye

Scope

Design, manufacture and marketing of x-ray protective products, shielding of x-ray rooms and installation of x-ray protective products. Distribution of rotary instruments for dentistry.

Certificate Registration No.: TIC 15 100 52945

Valid until: 2026-05-29 Valid from: 2023-05-30

Audit Report No.:

3330 25V5 T0

This certification was conducted in accordance with the TIC auditing and certification procedures and is subject to regular surveillance audits.

TÜV Thüringen e.V. Certification body for systems and personnel



Deutsche Akkreditierungsstelle D-ZM-16006-05-01 Jena, 2023-05-26



Original certificates are branded with a hologram

The current validity can be demanded at our homepage www.tuev-thueringen de Zertifizierungsstelle des TÜV Thüringen e.V. • Ernst-Ruska-Ring 6 • D-07745 Jena • 🖀 +49 3641 399740 • 🐂 zertifizierung@tuev-thueringen.de



for the management system according to ISO 9001:2015

The proof of the conforming application with the regulation was furnished and in accordance with certification procedure it is certified for the company

AKTIF DIŞ TIC. İNŞ. TURZ. VE TIBBI ÜRÜNLER SAN. LTD. ŞTI.

Kuşbakışı Cad. Aşuroğlu Sit. D Blok No: 29/1-2 34622 Üsküdar – Istanbul / Turkey

Scope

Design, manufacture and marketing of x-ray protective products, shielding of x-ray rooms and installation of x-ray protective products. Distribution of rotary instruments for dentistry.

Certificate Registration No.: TIC 15 100 52945

Valid until: 2023-05-29 Valid from: 2020-05-30

Audit Report No.:

3330 25V5 P0

This certification was conducted in accordance with the TIC auditing and certification procedures and is subject to regular surveillance audits.

TÜV Thüringen e.V.



systems and personnel





Original certificates are branded with a hologram.

The current validity can be demanded at our homepage www.tuev-thueringen.de.

Zertifizierungsstelle des TÜV Thüringen e.V. • Ernst-Ruska-Ring 6 • D-07745 Jena • 🖀 +49 3641 399740 • 🖂 zertifizierung@tuev-thueringen.de