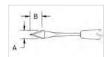
# Slit

## LP7548ADB

Slit knife 2.2 mm angled double bevel













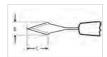
### SUB7548ADB

Slit knife 2.2 mm angled double bevel









B = 2.2 mm, C = 2.7 mm.



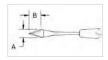


#### LP7549ADB

Slit knife 2.4 mm angled double bevel







A = 2.4 mm, B = 2.5 mm.





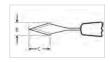
## SUB7549ADB

Slit knife 2.4 mm angled double bevel









B = 2.4 mm, C = 2.9 mm.





# LP7550A

Slit knife 2.5 mm angled bevel up

Slit knife 2.65 mm angled bevel up







A = 2.5 mm, B = 3.3 mm.











LP7551A

A = 2.65 mm, B = 3.7 mm.



