


# StarX PRO

# BRILLIANT IMAGES FOR INSTANT DIAGNOSIS



StarX PRO sensors are the new FONA Intraoral sensors built with the latest technologies to deliver perfect images at every shot. Thanks to the USB direct connection, StarX PRO provides brilliant and real-time images with a simple and effective plug and play solution.


The always active pixel technology allows the sensors to be always ready to catch x-rays without the need of any activation button and to be immediately operative after every exposure. The sensors are waterproof and dust resistant, easy to disinfect, clean and store.





The dicom images format and the multiple filters choice are key features for a customized workflow and a perfect diagnosis.

Perfectly designed for a seamless clinic's workflow, StarX PRO comes with a dedicated software. OrisWin DG Suite, with multiple functionalities including the Full Mouth Serie, compatible with the majority of the Patient Management Softwares on the market and with the entire FONA digital imaging product range. OrisWin DG Suite will integrate perfectly into your existing dental clinic network.



Engineered to be a flexible and a user-friendly solution, StarX PRO come in size 1 and 2. With round edges and ergonomic design, it enhances the patient comfort and ease the positioning procedures made by the operator.

StarX PRO is a CMOS sensor combined with CSI technology (cesium iodide scintillator), the top one on the market, providing images with the highest quality details.



### LONG LASTING LIFE

Flexible and resistant cable to grant a long sensor life.

## WIDE ACTIVE SENSITIVE AREA

The slim outline and space saving packaging facilitate the positioning and the visibility of the region of interest while positioning.

## PLUG AND PLAY SOLUTION

Thanks to the USB direct connection, StarX PRO is easy to install and always provides brilliant and real-time images.

### DEDICATED SET OF POSITIONERS

A dedicated set of positioners and a tailored sensor holder are available for an always perfect positioning, image exposure and clinic workflow.

TECHNICAL SPECIFICATION	StarX PRO
Sensor sizes	1, 2
Measured resolution	20 lp/mm
Theoretical resolution	25 lp/mm
Technology	CMOS with CSI scintillator
Pixel Size	20 µm
Sensor Shape	round edges for patient comfort
Sensor activation	plug & play solution, always ready
Sensor cable length	2 m
Connectivity	USB 2.0
Dimensions	size 1: 35,4x28,1x5,3mm; size 2: 39x25x5,6mm
Active area dimensions	size 1: 20x30mm, size 2: 26x34mm
Software	OrisWin DG Suite
Operating System Support	Windows 10, Windows 8, Windows 7
Licenses	Up to 10 workstations running simultaneously with one license
DICOM support	Yes
Compatibility with Intraoral Generators	Yes, both AC and DC technology, 60-70kV



# **EVERY DENTAL** SOLUTION YOU NEED.

Through more than 20 years of experience, and a deep understanding of the dental profession, we deliver complete, reliable and accessible Dental Imaging Solutions. Based in Assago (MI), Fona s.r.l., is a succesfull imaging manufacturing site with more than 10.000 panoramic units and 60.000 intraorals installed worldwide. Our international team is constantly on the move, meeting partners and dentists, so we can understand their needs and develop products that support and enhance their daily work.

# ADVANCED DENTAL TECHNOLOGY

#### DIGITAL DENTISTRY

#### **INTRAORAL IMAGING**

#### **EXTRAORAL IMAGING**

#### **INTRAORAL SENSORS**



# BASED IN ITALY, AVAILABLE WORLDWIDE



#### COUNT ON US







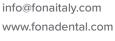




HEADQUARTER

#### CONTACTS

FONA s.r.l. Via G.Galilei 11 20057 Assago (MI) Italy



0051

Clinical Cases

Online Training

HotLine support