

Ophthalmic Trocar Kit Infusion Cannula

23G

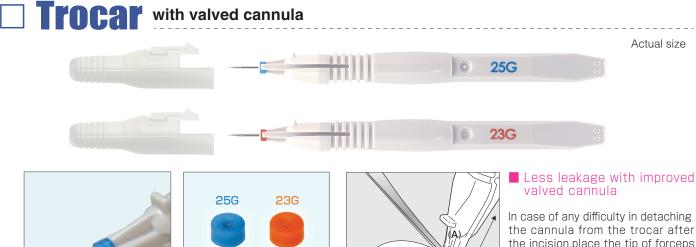
25G

Trocar blade in the shape of MVR knife provides ultimate sharpness adopting proven technologies of MANI_® Ophthalmic Knife.

Valved cannula contributes to the simpler operation.

MILLER MILLER

MANI Trocar Kit



Supportive arms

Product Name

Trocar 25G S

Trocar 23G S

the cannula from the trocar after the incision, place the tip of forceps lightly along (A) and pull the blade out from the sclera.

Do not hold the supportive arms at the tip of handle.

Order #

MTR25S

MTR23S

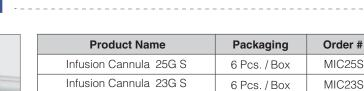
Color Coding

- Trocar blade in the shape of MVR knife.
- Ultimate sharpness adopting proven technologies
- of MANI® Ophthalmic Knife.

CT.

- · Valved cannula for the simpler operation. • Sterile individual pack (1 pc.) for additional
- requirement or backup.

Infusion Can



Packaging

6 Pcs. / Box


6 Pcs. / Box

· Attaching directly to the valved cannula.

· Sterile individual pack (1 pc.) for additional requirement or backup.

- Trocar with valved cannula & Infusion cannula

Connection with the valved cannula



Product Name	Packaging	Order #
Trocar Kit 25G S	3 Kits / Box	MTK25S
Trocar Kit 23G S	3 Kits / Box	MTK23S

 Sterile 1 kit consists of 3 pcs. trocar with the valved cannula and 1 pc. infusion cannula.

STERILE EO Disposable (2) Do not use if package is damaged or opened. \triangle Read instructions before use.



Distributed by

Manufacturer :

8-3 Kiyohara Industrial Park, Utsunomiya, Tochigi, 321-3231 JAPAN TEL: +81.28.667.7565 / FAX: +81.28.667.8305 MANI, INC. URL: http://www.mani.co.jp/en/ E-mail:seg-ovs@ms.mani.co.jp