
# PENTALED 12 - 100,000\* LUX, PENTALED 28 - 120,000 LUX



direct the light from every position

# PENTALED

PENTALED is a perfect combination of technological developments, innovation, ergonomy and compact design, ultra-light and handy structure.

Five versions available (trolley, ceiling, ceiling double, trolley with battery group and wall) and technical performances make PENTALED suitable for precision operations, diagnostic use, surgical rooms and small surgeries.

Battery group, with an autonomy of 3 hours, is available on request also for wall and ceiling models.

# Cold LED light

Bright and cold light reproduces colours faithfully, assuring excellent definition of details.

### Ergonomic

- PENTALED can be easily positioned by rotation on 4 axes:
- the dome has a full-circle 360° rotation
- the arm moves vertically thanks to a spring balancing system - the reflector can be rotated on the vertical and horizontal axis.
- Movements are possible through the sterilizable handle.

## 50,000 hours life time

The low power supply current and the heat dispersion through aluminium dome allow the LED a 50,000 hours lifetime. Light intensity adjustment

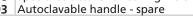
Light intensity adjustable through digital control



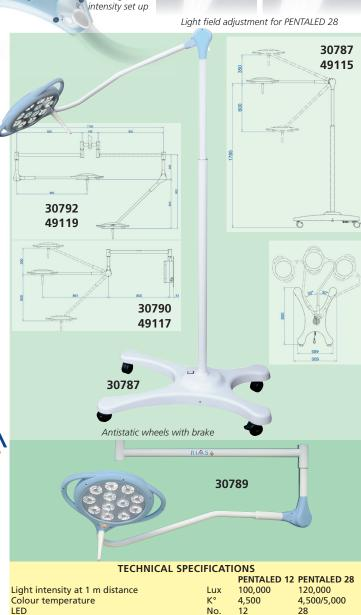
The ultra-flat lighting body is equipped with ultra-resistant polycarbonate screen which guarantees protection against accidental collisions.

	R	I 🕅	S	
The dome sterilizabl		e adjustec le	by the	

GIMA code	PENTALED 12 LEDS
30787 30789 30790 30791 30792 30788 30793	Pentaled 12 - trolley Pentaled 12 - ceiling* (for ceiling 2.57 to 3.33 m) Pentaled 12 - wall Pentaled 12 - trolley with battery group and automatic charger Pentaled 12+12 - ceiling* double Special structure for ceiling > 3.34 m Autoclavable handle - spare
GIMA code	PENTALED 28 LEDS
49115 49116 49117 49118 49119 30788 30793	Pentaled 28 - trolley Pentaled 28 - ceiling* (for ceiling from 2.57 to 3.33 m) Pentaled 28 - wall Pentaled 28 - trolley with battery group and automatic charger Pentaled 28+28 - ceiling* double Special structure for ceiling > 3.34 m Autoclavable handle - spare
30/93	Autociavable fiancie - spare



\*Ceiling >3.34 m needs 30788



Average LED life CRI (Chromatic rendering Index)

Diameter of illuminated filed Depth of illumination (L1+L2) at 60% Total radiated energy Ec Weight (ceiling, mobile, wall, double) Power supply Standards: IEC 60601-2-41, 2007/47/EEC, medica

	PENTALED 12	PENTALED 28		
Lux	100,000	120,000		
K°	4,500	4,500/5,000		
No.	12	28		
hours	50,000	50,000		
Ra	96	92 (5,000K)		
		96 (4,500K)		
Ømm	160	135-270		
cm	87	58		
W/m <sup>2</sup>	350	404		
kg	<b>⊢−−−−</b> 18-13	3-12-20		
V/Hz	۲00-230 <u>ا</u>	V, 50-60Hz——		
al device of Class I				