

Oticon Opn S & Oticon Xceed

Product Guide 2019



Introducing Oticon Opn S™ and Oticon Xceed

The revolutionary Oticon Opn™ broke with the conventional way of supporting people with hearing loss in noisy environments. Fast and precise enough to provide access to relevant sounds in a 360° sound-scape, Oticon Opn supported what the brain needs to make sense of sound. Fuelled by an even better version of the groundbreaking OpenSound Navigator™ and the OpenSound Optimizer™, Oticon Opn S takes the open sound experience to the next level!

Oticon Opn S comes in four styles, all available at three price points. Including the new miniRITE R, which offers a state-of-the-art rechargeable lithium-ion solution in an elegant and discreet design.

Introducing the open sound experience for power users

With Oticon Xceed, Oticon brings a radical new approach to hearing care for super and ultra power clients with severe-to-profound hearing loss. Thanks to OpenSound Navigator and OpenSound Optimizer, power users can now benefit from the open sound experience for the very first time. For power users, every speech cue counts. With Oticon Xceed, they can now get more access to speech throughout the day with a 360° soundscape as well as more consistent amplification through the reduced risk of feedback and gain reduction. All with less noise and less effort than before.

The Oticon Xceed BTE SP and BTE UP completes our comprehensive family of power hearing aids, all offering the open sound experience and wide range of connectivity accessories.

Oticon CROS

Give clients with single-sided deafness (SSD) a revolutionary sound experience in simple and complex environments. Introducing the world's first wireless CROS/BiCROS hearing solution with OpenSound Navigator and TwinLink™ dual-streaming technology.

Page 42







Super powerful and modern

With an output of 143 dB SPL and 83 dB full-on gain. Push buttons let users easily control volume and programs and the optional LED indicates hearing aid status. The fully featured solution includes Speech Guard LX, Speech Rescue LX, DSE, telecoil, and TwinLink for 2.4 GHz wireless technology and Made for iPhone® functionality.

Page 40

Bimodal fitting available in Oticon Genie 2

Oticon Genie 2 fitting software includes a bimodal fitting tool with an intuitive flowchart and an updated fitting panel with an overall gain trimmer, for quick, easy and accurate bimodal fittings.


Page 56



Oticon RemoteCare

With Oticon RemoteCare, you can provide support for your clients remotely via an app at a mutually convenient time. Oticon RemoteCare is already integrated in Oticon Genie 2 and enables you to make adjustments to your clients' hearing aids in real time.

Page 47



Ultra powerful and modern

With an industry leading output of 146 dB SPL and 87 dB full-on gain. Push buttons let users easily control volume and programs

control volume and programs and the optional LED indicates hearing aid status.

The fully featured solution includes Speech Guard LX, Speech Rescue LX, DSE, telecoil, and TwinLink for 2.4 GHz wireless technology and Made for iPhone® functionality.

Page 40



REM AutoFit updates

Speech mapping is now offered in REM AutoFit with IMC 2-compatible REM systems as an alternative to the existing gain-based verification.

REM AutoFit with Verifit® LINK now offers simultaneous binaural measurements with Verifit2, enabling you to automatically targetmatch even quicker than before.

Page 60

Contents

INTRODUCTION

2

TECHNOLOGY & FEATURES (4

INSTRUMENTS () 22

CONNECTIVITY & ACCESSORIES () 44

FITTING (52

Technology & Features



Please note: The effect and availability of features varies with hearing aid style and prescription, see details in technical data sheets.

1,200 MOPS

High resolution 24 bit DSP

11 Cores
High processing power

64
Frequency channels

 $\frac{\text{Analysing sound environment more than}}{100\,\text{times/second}}$

Acoustic measures 56,000 per second

113 dB SPL

Velox S[™] platform

The best just got better

Oticon

BrainHearing^T

Technology

The Velox S, our fastest, most advanced platform ever, brings unprecedented computation capabilities to create a lifechanging difference for users.

Velox S provides extremely fast processing capabilities, with an 11-core processor, 8 cores for sound processing and 3 cores to manage wireless communication. The high-speed Network on Chip (NoC) architecture features fine engraving (65 nM) in 9 layers to deliver impressive performance with the capacity to execute 500 million instructions per second (MIPS) and 1,200 million operations per second (MOPS). With the high-speed platform, a tiny hearing aid powered by either Zinc Air or Li-ion batteries can deliver 50 times more processing power than the Inium Sense platform.

The digital signal processing uses 24-bit block-floating point representation across 64 frequency channels for higher signal and frequency resolution, fundamental to providing superior sound fidelity.

The Velox S platform offers extended linear processing of sound levels to an upper input limit of 113 dB SPL thanks to 24-bit A/D converters on each microphone and the auxiliary input.

New detectors monitor changes in the acoustic environment with 56,000 measurements per second, enabling the OpenSound Optimizer.

Fully programmable with updatable firmware, the Velox S platform is ready for the future.

TwinLink™

Wireless connectivity and binaural processing in a small, energy-efficient solution

TwinLink technology uses two dedicated radio systems to meet distinct communication needs.

TwinLink technology supports seamless, energy-efficient communication between two hearing aids and streamer-free connectivity with external electronic and digital devices.

Near-Field Magnetic Induction (NFMI) enables a continuous exchange of data and audio between two hearing aids to provide advanced binaural processing. This communication is done at minimal power consumption.

With NFMI, data and audio information is exchanged 21 times per second between the two hearing aids, 4 times more compared to previous generations without TwinLink.

Oticon hearing aids with stereo Bluetooth® low energy 2.4 GHz connect to smartphones and other digital devices for easy, seamless wireless connectivity. This technology also allows for true wireless fitting.





DID YOU KNOW?

NFMI travels easily around the human body and the head, while 2.4 GHz travels well through air and holds its strength over longer distances.

On Velox S, wireless connectivity is fully integrated into the chip for lower power consumption, smaller size and better performance.

f f TELL YOUR CLIENT

OpenSound Navigator gives you 360° access to relevant sounds around you, including many people speaking at the same time, even in noisy environments.



OpenSound Navigator™

DID YOU KNOW?

Conventional technology switches slowly between a few fixed directionality modes. Whereas, OpenSound Navigator operates fluidly and extremely fast between an infinite number of states which makes it suitable for all acoustical environments.

Rapid, continuous updates ensure that noise is even reduced between words.

OpenSound Navigator™

Less effort. Remember more. Better hearing!

OpenSound Navigator is sound processing that reduces noise while preserving distinct speech from all directions. This is enabled by the revolutionary Multiple Speaker Access Technology (MSAT) that ensures access to multiple speakers in a dynamic environment.

OpenSound Navigator employs an extremely fast three-step process:

- Scans the full 360° sound environment more than 100 times per second to identify noise and separate it from speech.
- Rapidly balancing the levels of sound sources coming from specific directions, while preserving speech.
- Rapidly attenuates remaining diffuse noise, even between individual words.

OpenSound Navigator ensures a full, more balanced soundscape and is designed to improve speech understanding even in complex and dynamic environments, while at the same time reducing listening effort.

OpenSound Navigator is personalised in Genie 2 and can be further fine-tuned in YouMatic LX controls. The effect of OpenSound Navigator varies with hearing aid style and prescription.

The OpenSound Booster function in Oticon ON App allows users to override the personalised standard program. It can activate the full power of OpenSound Navigator in less complex environments for situations when the user needs more help.

Analyse Balance Noise Removal

Illustrates OpenSound Navigator in hearing aids with 2 microphones

OpenSound Optimizer™

feedback**.

Optimal gain and open fittings, without feedback risk*

Optimizer breaks the feedback loop by detecting and preventing feedback proactively, even before it occurs. This enables you to give your clients up to 6 additional decibels of gain and more open fittings than in the past – all without the risk of

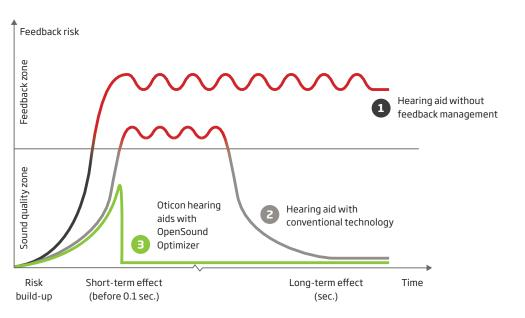
OpenSound Optimizer represents a breakthrough in accessing speech details with more natural sound, increased comfort and improved speech understanding - even in the most challenging listening environments.

OpenSound Optimizer protects the sound quality by using ultra-fast signal processing:

- Predicts acoustic response by performing an additional 56,000 measurements per second in 28 independent bands.
- Counters detected acoustic changes immediately using targeted breaker signals in one or more frequency bands.
- Stops breaker signal as soon as the acoustic response is stabilised.

OpenSound Optimizer works with Feedback shield LX to avoid false detections, see section on Feedback shield LX for details.

^{**} For prescribed fittings, according to best practice



TELL YOUR CLIENT

This new super-fast technology ensures you can enjoy clear, stable sound without worrying about howling and whistling.

DID YOU KNOW?

Traditional feedback management technology relies on feedback to build up to an audible level before it reacts to reduce the gain and stabilize the system.

OpenSound Optimizer applies preventive signal processing to eliminate the risk before it builds up to audible feedback.

^{*} The benefits may vary depending on hearing loss and hearing aid model. For benefits of OpenSound Optimizer for Oticon Opn S and Oticon Xceed, see pages 27 and 30, respectively.

Provides a richer, more realistic sound picture so you perceive the location and direction of sounds with greater ease.

Spatial Sound™ LX



Locate, follow and shift focus to the speakers you want to hear

Spatial Sound LX combines a number of advanced technologies to provide a more precise spatial awareness to help users identify where sound is coming from.

Using the energy efficient and fast binaural communication offered by NFMI, Spatial Sound LX preserves interaural level differences in four frequency bands. This maintains the sense of location and direction naturally provided by the head shadow effect.

Head shadow effect

The multi-band analysis prevents low frequencies from masking higher frequencies.
This ensures that interaural differences are preserved over the entire frequency spectrum.

As part of Spatial Sound LX, Spatial Noise Management emphasises sounds on the better ear in asymmetrical noise situations.

DID YOU KNOW?

Interaural level differences (ILD) are important factors to make speech and noise appear distinctly and separately (and not muddled together) and help improve speech understanding in noise.

Four estimators enable precise, frequencyspecific ILDs which remain intact across the frequency spectrum. This is important because the head shadow effect is greater at high frequencies.

Speech Guard[™] LX

Improves speech understanding in noisy environments

Speech Guard LX preserves clear, transparent sound quality and speech details for better speech understanding with less effort even in complex environments.

Speech Guard LX uses adaptive compression and is the only amplification technology that combines the benefit of linear amplification and fast compression. Linear amplification is applied in a 12dB dynamic range window to preserve amplitude modulation cues in speech signals.

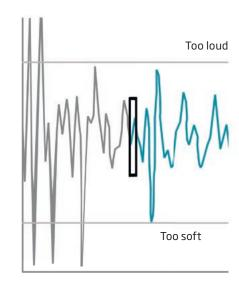
When large changes in level occur, Speech Guard LX quickly adapts gain to maintain audibility and fits sound in the reduced dynamic range of hearing-impaired listeners.

Speech Guard LX takes advantage of the extended dynamic input range provided by Clear Dynamics to preserve the clear, transparent quality of loud sounds.

TELL YOUR CLIENT

Improves speech understanding in noise and makes it easier for you to follow conversations in many situations - from soft to loud environments and even those with multiple speakers.





DID YOU KNOW?

The benefits of the adaptive compression in Speech Guard LX have been documented in a number of studies. Amongst those, a study by Pittman et al. (2014) where Speech Guard LX proved superior to fast and slow compression strategies.

Increases speech understanding by letting you hear more speech sounds like /s/ and /sh/.

Speech Rescue[™] LX

Making high frequency sounds more audible

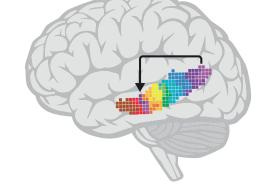
Missing high frequency sounds such as /s/ or /sh/ can negatively impact the flow and understanding of conversation. Oticon's methodology of frequency lowering called frequency composition increases speech understanding by 'rescuing' speech cues that might otherwise be lost.

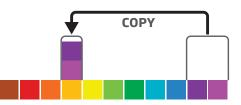
OpenSound Navigator's precise ability to improve SNR makes Speech Rescue LX more effective in two ways: High-frequency noise is reduced to clean the inaudible high-frequency speech, which is then copied into noise-cleaned medium frequencies.

Combined with Speech Guard LX, this gives users with moderate to severe-to-profound hearing loss (in the high frequencies) access to inaudible high frequency sounds. The three step 'copy and keep' methodology copies inaudible high frequency sounds, places them on the edge of the maximum audible output frequency (MAOF) and ensures that the low frequencies are preserved so that vowel information and sound quality are maintained.

DID YOU KNOW?

Speech Rescue LX uses a multilayered lowering technique. The inaudible HF source sounds are copied and placed on the border of the client's usable hearing. The destination is never below 1600 Hz, as a primary aim of Speech Rescue is to protect the information carried by low frequencies as well as provide high frequency audibility.





Soft Speech Booster LX



Improves soft speech understanding by up to 20% Soft Speech Booster LX makes soft

sounds audible to people with hearing loss.
By increasing access to the soft sounds that occur in most situations and conversations,
Soft Speech Booster LX improves soft speech understanding by up to 20%*.

Oticon's proprietary fitting rationales, VAC+ and DSE, use multiple knee points to provide a clear focus on soft-to-moderate speech information while preserving comfortable perception of louder sounds.

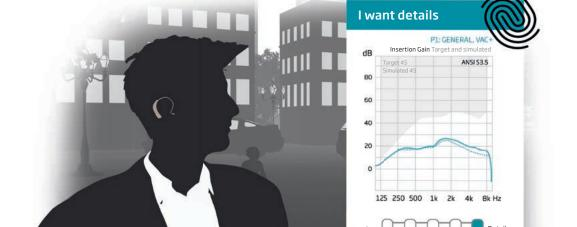
Soft Speech Booster LX can be personalised using questions and sound files in Genie 2 to ensure a fitting matched to each user's unique perception of soft sound for the best possible

balance between details and comfort.

Soft Sound Perception

TELL YOUR CLIENT
Increases access to soft so

Increases access to soft sounds so that you can enjoy up to 20% improved soft speech understanding without turning up the volume*.



DID YOU KNOW?

More than 75% of normal speech has soft sounds.

Oticon has developed an app that shows just how much soft speech information is present in normal speech. Find the Soft Speech Booster App in the App Store.

^{*} Applies to VAC+ fittings for mild to moderate-severe hearing loss

Experience superior sound quality especially when you are enjoying music or engaging in conversations in noisy environments.

Clear Dynamics



Better sound quality in the full dynamic range of life

Clear Dynamics expands the input dynamic range, processing input sounds up to 113 dB SPL, to provide better sound quality without distortion and artefacts at loud input levels, while still keeping the sound quality of soft input levels intact. Clear Dynamics has an operating range from 5 to 113 dB SPL.

With speech cues preserved at high input levels, users enjoy a better listening experience without distortion even in loud environments. Clear Dynamics is especially valuable for users when listening to music or in conversations in busy, dynamic environments, where peaks can often be louder than the available input dynamic range.

Wind Noise Management



Better access to speech in situations with wind noise

With the powerful Velox S platform,
Wind Noise Management offers innovative and

highly efficient wind noise suppression. High speed estimators analyse the presence of wind noise 500 times per second in 16 frequency channels for fast and precise application of up to 30 dB wind noise reduction. Wind Noise Management attenuates wind bursts in less than 50ms, making it fast enough to precisely attenuate wind between words.

The purpose of Wind Noise Management is to attenuate the wind noise and quickly ensure a stable and comfortable loudness level for hearing aid users, so they can focus on the speech that's important to them.

When speech is present, the signal-to-noise ratio is preserved because wind noise is suppressed when it is louder than speech. When no speech is present, the system will aggressively suppress wind noise to ensure comfort in windy situations.

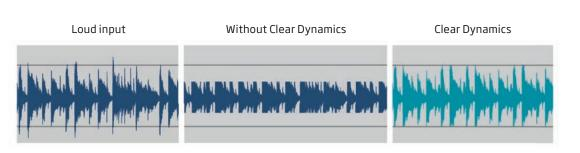
f TELL YOUR CLIENT

Effectively suppresses annoying wind noise, even between the words in a conversation.

DID YOU KNOW?

Peaks of speech are usually around 12 dB above and 18 dB below the average speech level. In contrast, music is much more dynamic with peaks of up to 30 dB.

Total Harmonic Distortion (THD) is a measure of the distortion within the hearing aid. Clear Dynamics ensures less than 5% distortion up to 113 dB SPL.





Wind fluctuates and is highly modulated, and may result in a very harsh and uncomfortable sound in hearing aids. As a result, many users reject using hearing aids even at moderate wind speed.

Wind Noise Management also suppresses the noise created when brushing against the hearing aid.

Enjoy clearer sound without worrying about annoying whistling or squealing, even in feedback-prone everyday situations like greeting someone with a hug*.

* Benefits may vary depending on hearing loss and hearing

DID YOU KNOW?

Feedback management consists of two functions: to ensure a stable instrument at any given time and to handle dynamic changes.

Feedback shield LX and OpenSound Optimizer work together to cover both functions.

Feedback shield LX



Dual-microphone feedback system for reducing and suppressing feedback

The Velox S platform enables Feedback shield LX to support OpenSound Optimizer's ultrafast reaction and preventive abilities to take feedback management to the next level. Working together, the two technologies combine the strengths of rapid, pro-active feedback elimination with a stable adaptive system to avoid false detections and activation of Feedback shield LX.

The well-known Feedback shield LX operates in two separate paths - one for each microphone. In each path, three distinct technologies work together to suppress feedback and ensure stable amplification. Frequency shift optimises phase inversion, and gain control may be applied if needed. Thanks to the OpenSound Optimizer, the gain control is now used far less.

With the new system, OpenSound Optimizer's new ultra-fast detection engages pro-active modulation to instantly stabilise the system when a feedback risk emerges. If the risk is only momentary, OpenSound Optimizer disengages the modulation when the risk has passed. If the feedback risk persists, the modulation ensures that the Feedback shield LX system can adapt and stabilise. As Feedback shield LX engages, OpenSound Optimizer's modulation is tapered off gradually.

Combining Feedback shield LX and OpenSound Optimizer allows you to add more gain so as to reach the target. This gives you greater flexibility in the fitting process.

requency shift

Tinnitus SoundSupport™



on the individual

A variety of relief sounds to meet the unique needs of each person with tinnitus

You can enable Tinnitus SoundSupport in all performance levels. The integrated sound generator offers a wide range of sound options including broadband sounds (shaped to audiogram, white, pink & red) and three ocean-like sounds. These nature sounds are dynamic, yet soothing, and show great promise in decreasing the annoyance of tinnitus*.

No brain works the same and some clients require sounds that are more dynamic or have a unique quality.

Tinnitus SoundSupport aims to make fitting as simple and quick as possible while giving clients a fully personalised treatment.

You can apply four modulation options to any of the broadband sounds to create more possibilities for relief sounds that meet clients' individual needs and preferences.

Clients can adjust the volume level of relief sounds directly on the hearing aid or via the Oticon ON App. For the client, it means easy and discreet handling and adjustment of relief sounds whenever needed.

* Benefits may vary depending Tinnitus SoundSupport^T OpenSound Easy fitting Navigator™ **Tinnitus** Treatment for Professionals 000 Counselling ON App tools Clinician

support

TELL YOUR CLIENT

Tinnitus SoundSupport and OpenSound Navigator give you the combined benefit of a balanced and rich sound experience that makes it easier for the brain to listen to and provides a powerful solution for tinnitus relief. The goal is to affect your perception of your tinnitus in a positive way.

DID YOU KNOW?

No tinnitus treatment package is complete without appropriate client counselling and education. Oticon offers a comprehensive toolbox as part of our tinnitus treatment solution to help you quide your clients through their journey towards tinnitus relief.

Feature overview

Acoustic Notifications	Provides notifications and warnings to assist and support confidence in daily use, e.g., start-up jingle, low battery warnings, etc.	
Automatic Adaptation Manager	Adapts in 3 steps for gradual user acclimatisation to a new hearing aid	
App & Remote Control	Discreetly adjusts volume, switches between programs or controls connectivity sources with Remote Control or the Oticon ON App	Page 46 Page 50
Bass Boost	Controls compensation for bass leakage in open fittings when streaming audio	
Binaural Coordination	Coordinates program and volume settings between the two hearing aids	
Binaural Processing	Continuous data exchange between two hearing aids about the sound level in each ear to maintain the difference in input between the ears	
Clear Dynamics	Expands the dynamic input range, processing sounds up to 113dB SPL, to preserve sound quality even at loud input levels	Page 14
Data Logging	Logs volume control usage, program usage and total use time	
Feedback Analyser	Analyses the risk of feedback with the prescribed gain and chosen acoustics in Genie 2	
Feedback Shield LX	Employs a proven and effective feedback management system to reduce the risk of feedback and suppress feedback if it occurs	Page 16
Fitting Bands	16 fitting bands (14 fitting bands for Oticon Xceed) for a precise fit and more fine-tuning options for client fittings	
Fitting Formulas	Include VAC+, DSE, DSE linear, NAL-NL1, NAL-NL2, and DSL v5.0	

Phone & Listening Programs	Supports listening in difficult situations when the client may want extra support e.g., in a phone conversation or when using a loop system	
Made for iPhone®	Indicates compatibility - 'Made for iPhone' means that the hearing aid and accessories have been designed to connect to iPhone, and have been certified by the developer to meet Apple™ performance standards	Page 46
Multiband Adaptive Directionality LX	Quickly adapts to changing soundscapes by fluently applying directionality	
Multiple Directionality Options	Enables conventional directionality settings in addition to OpenSound Navigator transition settings	
NFMI	Near-Field Magnetic Induction – improves speed of communication and bandwidth between two hearing aids with very low power consumption	Page 7
Noise Reduction LX	Attenuates disturbing noise extremely quickly, even in between words	
OpenSound Navigator	Provides listening support by continuously analysing the environment, balancing sound sources so focus sound is clear and competing sounds are not too disturbing. Finally, it attenuates remaining noise to provide a more accessible sound environment	Page 8
OpenSound Optimizer	Improves listening performance and comfort with ultra-fast proactive feedback detection and prevention. Enables optimal gain all day	Page 9
Oticon Firmware Updater	Enables you to update Velox S-based hearing aids and connectivity solutions, adding new and improved features with just one click	Page 55
Processing Channels	Data is analysed and processed in 64 channels (48 channels for Oticon Xceed), more than 100 times per second	
REM AutoFit	Enables you to personalise fittings to individual ear acoustics	
Single Compression LX	Compresses and amplifies sounds into the audible range	


Note: Availability of features depend on hearing aid model and price points

Feature overview

Soft Speech Booster LX	Applies an individual amount of soft gain to increase soft speech understanding	Page 13
Spatial Noise Management	Optimises listening in asymmetrical, noisy situations	Page 10
SoundStudio	Offers a large selection of soundscapes to simulate different listening environments in the process of providing a better first fit	Page 56
Spatial Sound LX	Uses binaural compression to provide precise spatial awareness that helps users identify where sounds are coming from	Page 10
Speech Guard LX	Preserves the dynamics of speech by combining the benefits of linear and non-linear compression	Page 11
Speech Rescue LX	Makes high frequency speech sounds like /s/ and /sh/ more audible using frequency composition	Page 12
Stereo Streaming	Streams audio input in stereo	
Tinnitus SoundSupport	Provides a variety of relief sounds, including soothing ocean sounds, to meet the individual needs of people with tinnitus	Page 17
Transient Noise Management	Protects against sudden loud sounds with fast recovery to preserve audibility. Offers four different levels for fine tuning, including 'off'	
TwinLink	Combines two distinct radio technologies in an innovative wireless communication system. Features one technology to support seamless, energy-efficient binaural communication between two hearing aids (NFMI) and one to support communication with external electronic and digital devices (2.4 GHz)	Page 7
Wind Noise Management	Protects against the discomfort of wind noise	Page 15
YouMatic LX	Accommodates personal listening preferences and sound perceptions in the prescription of gain and automatics	



Note: Availability of features depend on hearing aid model and price points



The audiological difference between Oticon Opn S 1, Opn S 2 and Opn S 3

Hearing loss limits the amount of acoustic detail the brain receives. The fewer details, the harder the brain has to work to decode sound. Oticon Opn S 1, Opn S 2 and Opn S 3 all provide access to a 360° listening environment, but they differ in the way they support and help the brain to make sense of sound.

OpenSound Navigator opens up the sound by preserving distinct speech and removing the noise that makes speech unclear. The amount of noise that can be removed in different listening environments ranges from 9 dB to 3 dB resulting in different levels of BrainHearing™ support.

In addition, Oticon Opn S contains a number of other features that will influence the support the brain receives in different listening situations, e.g. Spatial Sound LX, Speech Guard LX, Clear Dynamics, Spacial Noise Management, bandwidth, and number of processing channels.

Oticon Opn S 1 provides the maximum support across different listening environments, client age and lifestyle.

Traditional technology



Traditional directionality - focusing on one speaker, while suppressing all other sounds.

OpenSound Navigator:



The easiest listening experience with maximum reduction of background noise and rapid reduction of loud noise coming from specific directions while preserving speech.

Oticon Opn S 2



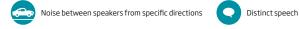
An easier listening experience with moderate reduction of background noise, and reduction of loud noise coming from specific directions while preserving speech.

Oticon Opn S 3



An improved listening experience with basic reduction of background noise, and reduction of loud noise coming from specific directions while preserving speech.

Background noise from all directions





Oticon Opn S price point comparison

	Oticon Opn S 1	Oticon Opn S 2	Oticon Opn S 3
Speech Understanding			
OpenSound Navigator™	Level 1	Level 2	Level 3
- Balancing power effect	100%	50%	50%
- Max. noise removal	9 dB	5 dB	3 dB
OpenSound Optimizer™	•	•	•
Speech Guard™ LX	Level 1	Level 2	Level 3
Spatial Sound™ LX	4 estimators	2 estimators	2 estimators
Soft Speech Booster LX	•	•	•
Speech Rescue™ LX	•	•	•
Sound Quality			
Clear Dynamics	•	•	-
Spatial Noise Management	•	•	-
Fitting Bandwidth	10 kHz	8 kHz	8 kHz
Processing Channels	64	48	48
Bass Boost (streaming)	•	•	•
Listening Comfort			
Transient Noise Management	4 configurations	3 configurations	3 configurations
Feedback Shield LX	•	•	•
Wind Noise Management	•	•	•
Personalisation & Optimising Fitting			
YouMatic™ LX	3 configurations	2 configurations	1 configuration
Fitting Bands	16	14	12
Listening Programs	•	•	•
Multiple Directionality Options	•	•	•
Adaptation Management	•	•	•
Fitting Formulas	VAC+, NAL-NL1+2, DSL v5.0	VAC+, NAL-NL1+2, DSL v5.0	VAC+, NAL-NL1+2, DSL v5.0
Connecting to the World			
Stereo streaming (2.4 GHz)	•	•	•
Made for iPhone®	•	•	•
Oticon ON App	•	•	•
ConnectClip	•	•	•
Remote Control 3.0	•	•	•
TV Adapter 3.0	•	•	•
Special Requirements			
Tinnitus SoundSupport™	•	•	•

TELL YOUR CLIENT

Oticon Opn S opens up the sound scape to embrace multiple speakers in difficult listening environments. It's just a matter of choosing the right version.

DID YOU KNOW?

Regardless of end-user age and lifestyle, Oticon always recommends Opn S 1 for maximum support across different listening environments, simple as well as complex.

Oticon Opn S takes BrainHearing benefits to new heights

With Oticon Opn, Oticon set a new industry standard and proved that BrainHearing technology outperformed traditional hearing aid technology when it came to understanding multiple speakers in noisy environments and at the same time, significantly reduce listening effort.

Oticon Opn made listening easier on the brain, delivering BrainHearing benefits of: 30% better speech understanding, 20% less listening effort, and 20% more capacity to remember.

Powered by the Velox S platform, Oticon Opn S takes the BrainHearing benefits to new heights by delivering an additional 15% better speech understanding, 10% less listening effort, and 10% greater ability to remember*.

In fact, with Oticon Opn S, Oticon closes another gap to normal hearing by delivering speech understanding on par with normal hearing in noisy environments**.



OpenSound Optimizer delivers optimal gain throughout the day

Because of the limitations of current technology, the management of feedback has been a long-term challenge for the hearing aid industry. Too slow to react when feedback builds, these traditional and reactive technologies manipulate the sound signal and reduce gain in order to manage the feedback loop and return to stable gain. The innovative and multi-patented OpenSound Optimizer significantly changes all of this by proactively preventing feedback from happening.

Traditional hearing aids reduce gain up to 50% of the day

A dynamic environment is when there is activity in the environment around the client's head or changes in the ear canal shape due to jaw or neck movement (chewing, talking, hugging, using the phone, wearing a hat, resting against a couch, or sitting close to a wall or window). Activity

around the hearing aids alters the feedback path and forces the hearing aid to take precautions to prevent audible feedback.

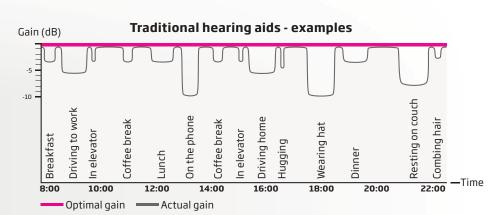
A traditional feedback management system is challenged as much as 20-50% of the time over the course of a day, causing it to constantly be in a state of reducing gain by 3-10 dB.*

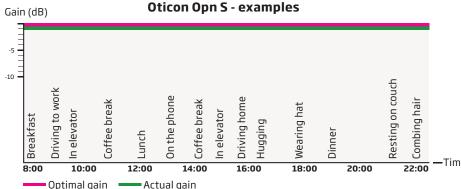
OpenSound Optimizer delivers optimal and consistent gain, with no risk of feedback

By analysing the amplified sound at an astonishing 56,000 times/sec, OpenSound Optimizer proactively identifies feedback risk and engages a patented breaker signal in risk areas before feedback builds. This enables OpenSound Optimizer to provide a 6 dB higher feedback limit with the option to manually trim above the measured feedback limit, thus providing 4 dB of

additional gain. This additional gain can be used to fit to target and/or provide more headroom, eliminating the many daily gain reductions and providing the user with prescribed amplification.

OpenSound Optimizer also provides a more stable system at higher gain levels, leading to fewer incidences of sound quality degradation caused by the hearing aids operating at levels close to audible feedback*. Hearing aid behaviours in dynamic situations (gain reduction, large frequency shifts) and when getting close to instability (sound quality degradation) are problematic because they are heard as poor sound quality to the hearing aid wearer, but are not easily discovered by the hearing care professional. OpenSound Optimizer minimises these "invisible" behaviours, resulting in better sound quality and a better listening experience for the client.**





^{*}Oticon Opn S promotional sheet, 2019

^{**}Callaway 2019, Oticon Whitepaper

The audiological difference between Oticon Xceed 1, Xceed 2 and Xceed 3

For your super and ultra power clients, every speech cue counts. The more access to clear speech, the easier it is for the brain to make sense of sound. Oticon Xceed 1, Xceed 2 and Xceed 3 all features OpenSound Optimizer and Speech Rescue LX, but they differ in the way they give access to speech and environmental sounds.

Three key features differentiate how power users get clear access to speech:

- **OpenSound Navigator** is available in Oticon Xceed 1 and Xceed 2. It provides 360° access to speech by preserving speech from all directions and removing disturbing noise that makes speech unclear. The amount of noise that can be removed in different listening environments ranges from 9 dB to 5 dB resulting in different levels of BrainHearing support.
- Multiband Adaptive Directionality LX is available in Oticon Xceed 3. It applies directionality separately in 15 independent frequency bands and rapidly avoids intrusive noise sources in a very flexible way. This allows Oticon Xceed 3 to respond progressively to noise sources in each frequency band until it turns into full directionality when needed.
- Speech Guard LX amplifies and preserves clean speech information and improves the ability of the brain to separate speech from noise. It is available in Oticon Xceed 1 and Oticon Xceed 2. The difference lies in the input range combined with the linear window which ranges from 12 to 9 dB, resulting in different levels of speech cue preservation.

Oticon Xceed also contains a number of other features that will influence the support the brain receives in different listening situations, e.g. YouMatic LX, Clear Dynamics and Spatial Noise Management.

Traditional technology



Traditional directionality - focusing on one speaker, while suppressing all other sounds.

OpenSound Navigator: Oticon Xceed 1



The easiest listening experience with maximum reduction of background noise and rapid reduction of loud noise coming from specific directions while preserving speech.

Oticon Xceed 1 provides the maximum support and best access to clear speech across different listening environments, client age and lifestyle.

Distinct speech

Noise between speakers from specific



Background noise from all directions

Oticon Xceed price point comparison

	Oticon Xceed 1	Oticon Xceed 2	Oticon Xceed 3
Speech Understanding			
OpenSound Navigator™	Level 1	Level 2	-
- Balancing power effect	100%	50%	-
- Max. noise removal	9 dB	5 dB	-
OpenSound Optimizer™	•	•	•
Noise Reduction LX	-	-	•
Multiband Adaptive Directionality LX	· ·	-	•
Speech Guard™ LX	Level 1	Level 3	-
Single Compression LX	-	-	•
Speech Rescue™ LX	•	•	•
Sound Quality			
Elear Dynamics	•	-	-
Spatial Noise Management	•	-	-
Processing Channels	48	48	48
Bass Boost (streaming)	•	•	•
istening Comfort			
Fransient Noise Management	4 configurations	3 configurations	-
eedback Shield LX	•	•	•
Wind Noise Management	•	•	•
Personalisation & Optimising Fitting			
YouMatic™ LX	3 configurations	2 configurations	-
Fitting Bands	14	12	8
istening Programs	•	•	•
Multiple Directionality Options	•	•	•
Adaptation Management	•	•	•
Oticon Firmware Updater	•	•	•
/C step size	•	•	•
Fitting Formulas	DSE/DSE linear, VAC+, DSL v5.0, NAL-NL 1+2	DSE/DSE linear, VAC+, DSL v5.0, NAL-NL 1+2	DSE/DSE linear, DSL v5.0, NAL-NL 1+2
Connecting to the World			
Stereo streaming (2.4 GHz)	•	•	•
Oticon ON App	•	•	•
 ConnectClip	•	•	•
Remote Control 3.0	•	•	•
TV Adapter 3.0	•	•	•
Phone Adapter 2.0	•	•	•
Amigo FM	•	•	•
Special Requirements			
Bimodal fitting panel	•	•	•
CROS/BiCROS	•	•	•
Tinnitus SoundSupport™		•	•

OpenSound Optimizer delivers optimal gain throughout the day - even for power users

Because of the limitations of current technology, the management of feedback in hearing aids has been a long-term challenge for the hearing aid industry. This is especially evident in power hearing aids. High amplification in a power hearing aid causes a very high risk of feedback.* In order to compensate for the slow traditional feedback systems and manage feedback risks, hearing care professionals have been forced to make compromises.** The innovative and multi-patented OpenSound Optimizer significantly changes all of this by proactively preventing feedback from happening

Traditional hearing aids reduce gain up to 50% of the day

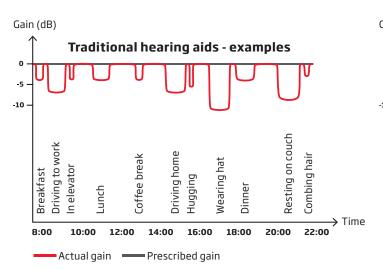
Traditional anti-feedback systems can leave power users under fit and can manipulate the speech signal due to unstable amplification caused by feedback risks.

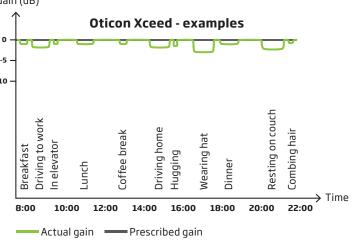
Because these systems are too slow to react, they utilise gain reduction and other measures to keep the hearing aid stable. The result is compromised audibility, sound quality and speech intelligibility. In fact, traditional anti-feedback technology reduces gain by up to 10 dB for as much as 50% of the day. This causes discomfort when feedback arises and compromises your client's ability to naturally focus on surrounding sounds.

OpenSound Optimizer delivers optimal and consistent gain, with greatly reduced risk of

OpenSound Optimizer analyses the acoustic environment at an astonishing 56,000 times/second and significantly reduces feedback before it even happens. The result is more consistent access to speech throughout the day, minimising the many daily gain reductions.

Without the high risk of feedback, Oticon Xceed empowers you to deliver optimal gain*** to power users. In fact, you can fit clients with a 6 dB more stable gain.** This additional gain provides more headroom for fitting, providing the brain with up to 20% more speech cues.*





Oticon Xceed provides higher speech clarity with less effort

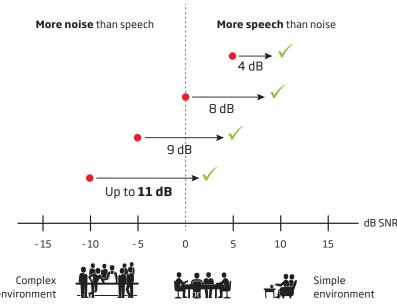
For the first time ever in the hearing aid industry, a power hearing aid is proven to open up and give access to more speech, while reducing the listening effort that power users struggle with in most situations every day.*

Better access to speech with up to 11 dB improvement in signal-to-noise ratio Oticon Xceed gives more access to clearer

speech in all listening situations. In complex listening environments, where power users are challenged the most, Oticon Xceed delivers the maximum effect and provides up to 11 dB improvement in signal-to-noise ratio.**

With OpenSound Optimizer and OpenSound Navigator, Oticon Xceed takes BrainHearing benefits for power users to new heights.

Noise as loud as speech



dB SNR sound environment

√ dB SNR with Oticon Xceed

* Na 2019, Oticon Whitepaper

Oticon Xceed provides proven BrainHearing benefits' with up to:

10%

improvement in speech clarity

- allowing users to handle more noisy environments without compromising speech understanding**

less listening effort

- reducing the perceived burden of listening in noisy environments without closing down sounds

better short term recall

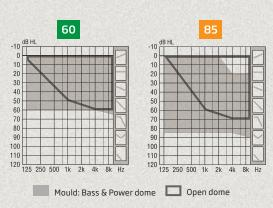
- enabling users to recognise words easier and make sense of the conversation in noisy environments

* Ability to handle 2 dB more noise translated into 10% improvement using SII. Ng 2019, Oticon Whitepaper

^{**} Callaway 2019, Oticon Whitepaper *** For best practice fittings with prescribed

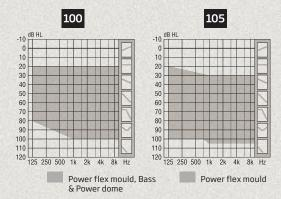
amplification

^{**} Ng & Rumley 2019, Oticon Whitepaper



OSPL90 (peak) OSPL90 (peak) 116 dB SPL 127 dB SPL Ear simulator Ear simulator 116 dB SPL 2cc coupler 2cc coupler

Full-on gain (peak) Full-on gain (peak) Ear simulator 66 dB Ear simulator 2cc coupler 54 dB 2cc coupler



OSPL90	(peak)	OSPL90	(peak)
Ear simulator	132 dB SPL	Ear simulator	135 dB SPL
2cc coupler	122 dB SPL	2cc coupler	127 dB SPL
Full-on ga	in (peak)	Full-on ga	in (peak)

	()		(
Ear simulator	66 dB	Ear simulator	72 dB
2cc coupler	57 dB	2cc coupler	64 dB

* Fitting range is based on Oticon Opn S 1. Details for Oticon Opn

Small, discreet miniRITE



Oticon Opn S miniRITE has a discreet design with a smart single push button for easy operation of volume and programs.

Oticon Opn S miniRITE offers clients a discreet hearing aid with a wealth of features and functionalities incl. 2.4 GHz wireless technology, Made for iPhone functionality, and Tinnitus SoundSupport.

Oticon Opn S miniRITE uses the proven miniFit receivers and earpieces, fits up to 105 dB HL and is powered by a 312-battery.

miniFit receivers

Select between three different receivers. The miniFit receivers are available with length 0-5.





Accessories for miniFit receivers:

- Different ear grips for receiver 60 and 85
- Use ProWax miniFit filter
- Measuring tool

Power flex moulds

Select between two Power flex moulds. Power flex have separate wires, available in length 1-5.





Accessories for Power flex moulds:

- Use ProWax filter
- Measuring tool

S 2 & Oticon Opn S 3 are available in Technical data sheets.

32

Standard earpieces

miniFit domes 5 mm 6 mm 8 mm 10 mm 12 mm

Open dome	3	60	60 85	60 85	60 85	
Bass dome, single vent (0.8 mm)	23		85 100	85 100	60 85 100	85 100
Bass dome, double vent (1.4 mm)	C		60 85 100	60 85 100	60 85 100	60 85 100
Power dome	9		85 100	85 100	85 100	85 100

All domes:

- Are made of silicone
- Are only compatible with miniFit receivers
- Have built-in wax protection

Grip Tip

Please note:

receiver.

Select between two different Grip Tip types, in two different sizes (small & large) for both left and right ear.





Grip Tip:

- Is tinted pink
- Is more durable than domes
- Has a tacky texture to help prevent slippage

Customised earpieces1

Micro mould ²		60 85
LiteTip	9	60 85
Power flex mould	1	100 105
Micro mould, VarioTherm®	E	60 85
LiteTip, VarioTherm®	3	60 85

VarioTherm®:

- Remains hard at room temperature for
- Softens at body temperature for
- Available in two hardnesses 50 and

- Micro mould and LiteTip: - Are made of acrylic
- Use ProWax filter

- Is thermoplastic
- easy insertion
- increased comfort and optimum sealing
- 70. 70 is standard.

VarioTherm® requires gentle warming of the mould

with a hair dryer before insertion or removal of the

* Real usage battery life is shown as an estimated interval based on mixed use cases with variable amplification settings and variable input levels, incl. direct stereo streaming from a TV (25% of the time) and streaming from a mobile phone (6% of the time). Interval is shown for miniFit 60. Details for other speakers can be found in Technical data sheets.

C094

Chroma Beige Terracotta Chestnut Brown

Silver Grey

312

60-65

Noahlink Wireless/

FittingLINK 3.0

FlexConnect and

Cable #3

IP68

C093

Silver

C090

Diamond Black

Battery size

Battery life (h)*

Rechargeable

Program control

Volume control

Made for iPhone

TV Adapter 3.0

Wireless fitting

Cable fitting

Remote Control 3.0

Hardware certification

Wireless

Directional

¹⁾ Requires taking an ear impression. 2) Uses ProWax filter.

[®] VarioTherm is a registered trademark of Dreve



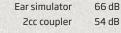
OSPL90 (peak) Ear simulator

OSPL90 (peak) 116 dB SPL Ear simulator

Full-on gain (peak)

Ear simulator 2cc coupler

2cc coupler

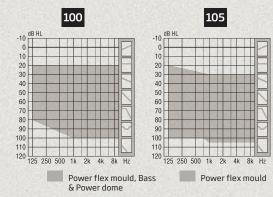


Full-on gain (peak)

2cc coupler

127 dB SPL

116 dB SPL



OSPL90 (peak)

OSPL90 (peak) Ear simulator

2cc coupler 122 dB SPL

Full-on gain (peak) Full-on gain (peak)

Ear simulator 66 dB 57 dB 2cc coupler

Ear simulator 72 dB 2cc coupler 64 dB

135 dB SPL

127 dB SPL

2cc coupler

* Fitting range is based on Oticon Opn S 1. Details for Oticon Opn S 2 & Oticon Opn S 3 are available in Technical data sheets.

Easy, discreet miniRITE R



Oticon Opn S miniRITE R is a discreet rechargeable style with a lithium-ion battery and easy-to-use charger. The wireless charging is based on inductive technology and enables reliable and fast charging in just 3 hours for a full day of hearing, including streaming**. A guick recharge of 30 minutes gives an additional six hours of power. If a replacement is needed, the lithium-ion battery is easy to replace in the clinic. No need to send in for service.

With miniRITE R, clients with hearing loss up to 105 dB HL can choose a rechargeable hearing aid with a full set of features and functionalities, including 2.4 GHz wireless technology, Made for iPhone functionality, and Tinnitus SoundSupport

Oticon Opn S miniRITE R features a telecoil and a convenient double push button for easy operation of volume and programs.

miniFit receivers

Select between three different receivers. The miniFit receivers are available with length 0-5.







Accessories for miniFit receivers:

- Different ear grips for receiver 60 and 85
- Use ProWax miniFit filter
- Measuring tool

Power flex moulds

Select between two Power flex moulds. Power flex have separate wires, available in length 1-5.





Accessories for Power flex moulds:

- Use ProWax filter
- Measuring tool

** Expected operating time for rechargeable battery depends on use pattern, active feature set, hearing loss, sound environment, battery age and use of wireless accessories.

Standard earpieces

miniFit domes 5 mm 6 mm 8 mm 10 mm 12 mm

Open dome	3	60	60 85	85 85	60 85	
Bass dome, single vent (0.8 mm)	23		60 85 100	60 85 100	85 100	60 85 100
Bass dome, double vent (1.4 mm)	C		60 85 100	60 85 100	60 85 100	60 85 100
Power dome	9		85 100	85 100	60 85 100	60 85 100

All domes:

- Are made of silicone
- Are only compatible with miniFit receivers
- Have built-in wax protection

Grip Tip

Please note:

receiver.

Select between two different Grip Tip types, in two different sizes (small & large) for both left and right ear.





Micro mould and LiteTip:

Grip Tip:

- Is more durable than domes
- Has a tacky texture to help prevent slippage

Customised earpieces1

Micro mould ²	E	60 85
LiteTip		60 85
Power flex mould		100 105
Micro mould, VarioTherm®	(2)	60 85
LiteTip, VarioTherm®	T.	60 85

VarioTherm®:

- Are made of acrylic

- Use ProWax filter

- Is thermoplastic
- Remains hard at room temperature for easy insertion
- Softens at body temperature for increased comfort and optimum sealing
- Available in two hardnesses 50 and 70. 70 is standard

- Is tinted pink

1) Requires taking an ear impression. 2) Uses ProWax filter.

VarioTherm® requires gentle warming of the mould

with a hair dryer before insertion or removal of the

Wireless Directional Program control Volume control Made for iPhone TV Adapter 3.0 Remote Control 3.0 Wireless fitting Noahlink Wireless/

C094

Chroma Beige

Diamond Black

Expected operating

Battery

time (h)*

Rechargeable

Cable fitting

Hardware certification

C093

CO44

Silver

Terracotta Chestnut Brown

Silver Grey

Lithium-ion

FittingLINK 3.0

Cable #3

IP68

FlexConnect and

* Expected operating time for rechargeable battery depends on use pattern, active feature set, hearing loss, sound environment, battery age and use of wireless accessories.

[®] VarioTherm is a registered trademark of Dreve



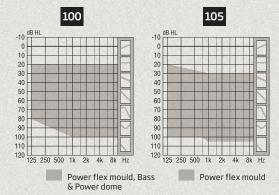
OSPL90 (peak) OSPL90 (peak) 116 dB SPL 127 dB SPL Ear simulator Ear simulator 116 dB SPL 2cc coupler 2cc coupler

Full-on gain (peak)

66 dB

Full-on gain (peak)

Ear simulator Ear simulator 2cc coupler 54 dB 2cc coupler



OSPL90	(peak)	OSPL90 (peak)		
Ear simulator	132 dB SPL	Ear simulator	135 dB SPL	
2cc coupler	122 dB SPL	2cc coupler	127 dB SPL	
			. ,	

Full-on gain (peak) Full-on gain (peak) Ear simulator 66 dB Ear simulator 72 dB 57 dB 2cc coupler 64 dB 2cc coupler

36

* Fitting range is based on Oticon Opn S 1. Details for Oticon Opn

Sleek and discreet miniRITE T



Oticon Opn S miniRITE T is a discreet style, based on the popular miniRITE, and features telecoil and a convenient double push button for easy volume and program control.

With miniRITE T, clients with hearing loss up to 105 dB HL can choose a discreet hearing aid with a full set of features and functionalities, including 2.4 GHz wireless technology, Made for iPhone functionality, and Tinnitus SoundSupport.

The miniRITE T uses the proven miniFit receivers and earpieces and is powered by a 312-battery.

miniFit receivers

Select between three different receivers. The miniFit receivers are available with length 0-5.







Accessories for miniFit receivers:

- Different ear grips for receiver 60 and 85
- Use ProWax miniFit filter
- Measuring tool

Power flex moulds

Select between two Power flex moulds. Power flex have separate wires, available in length 1-5.





Accessories for Power flex moulds:

- Use ProWax filter
- Measuring tool

S 2 & Oticon Opn S 3 are available in Technical data sheets.

Standard earpieces

miniFit domes 5 mm 6 mm 8 mm 10 mm 12 mm

Open dome	3	60	85 85	60 85	60 85	
Bass dome, single vent (0.8 mm)	23		85 100	60 85 100	60 85 100	60 85 100
Bass dome, double vent (1.4 mm)	C		60 85 100	85 100	60 85 100	60 85 100
Power dome	9		85 100	85 100	85 100	85 100

All domes:

- Are made of silicone
- Are only compatible with miniFit receivers
- Have built-in wax protection

Grip Tip

Select between two different Grip Tip types, in two different sizes (small & large) for both left and right ear.





Grip Tip:

- Is tinted pink

- Is more durable than domes
- Has a tacky texture to help prevent slippage

Customised earpieces1

Micro mould ²	E	60 85
LiteTip		60 85
Power flex mould		100 105
Micro mould, VarioTherm®	(2)	60 85
LiteTip, VarioTherm®	T.	60 85

Please note:

VarioTherm® requires gentle warming of the mould with a hair dryer before insertion or removal of the receiver.

Micro mould and LiteTip:

- Are made of acrylic
- Use ProWax filter

VarioTherm®:

- Is thermoplastic
- Remains hard at room temperature for easy insertion
- Softens at body temperature for increased comfort and optimum sealing
- Available in two hardnesses 50 and 70. 70 is standard





Battery size	312
Battery life (h)*	60-65
Wireless	•
Directional	•
Program control	•
Volume control	•
Made for iPhone	•
TV Adapter 3.0	•
Remote Control 3.0	•
Wireless fitting	Noahlink Wireless FittingLINK 3.0
Cable fitting	FlexConnect and

Hardware certification

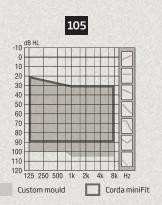
Cable #3

IP68

¹⁾ Requires taking an ear impression. 2) Uses ProWax filter.

[®] VarioTherm is a registered trademark of Dreve

^{*} Real usage battery life is shown as an estimated interval based on mixed use cases with variable amplification settings and variable input levels, incl. direct stereo streaming from a TV (25% of the time) and streaming from a mobile phone (6% of the time). Interval is shown for miniFit 60. Details for other speakers can be found in Technical data sheets.



OSPL90 (peak)

Ear simulator 138 dB SPL 2cc coupler 131 dB SPL

Full-on gain (peak)

Ear simulator 2cc coupler

Powerful and compact BTE PP



Oticon Opn S BTE PP features a compact design with a tactile double push button for easy operation of volume and programs. BTE PP comes with telecoil and an optional discreet, two-colour LED indicates hearing aid status.

The compact and powerful hearing aid provides an MPO of 138 dB SPL and offers a full set of

features and functionalities, including 2.4 GHz wireless technology, Made for iPhone functionality, FM compatibility and Tinnitus

Oticon Opn S BTE PP supports fittings with either hook and Corda miniFit or is powered by a 13-battery.

Hook and Corda miniFit options

BTE PP is defaulted with an undamped hook for adults. This is interchangeable with a damped hook or child hooks (damped/undamped) or the more discreet Corda miniFit Power option. Corda miniFit Power (1.3 mm thin tube) is available in 6 different lengths (-1 to 4).





Accessories for Corda miniFit:

- Measuring tool

Battery drawers and adapters

The standard battery drawer can be replaced with the following battery drawers, adapters and receivers. The battery drawers and the dedicated FM receiver are available in all instrument colours.



Tamper resistant (TAR)



FM adapter Dedicated FM receiver Oticon battery drawer Amigo R12G2 with optional TAR function



Universal FM



Direct Audio Input adapter AP1000

38

Corda miniFit earpieces

Standard earpieces

miniFit domes 6 mm 8 mm 10 mm 12 mm

Bass dome, single vent (0.8 mm)	23	•	•	•	•
Bass dome, double vent (1.4 mm)	Ci	•	•	•	•
Power dome	9	•	•	•	•

All domes:

- Are made of silicone
- Are only compatible with Corda miniFit Power
- Have built-in wax protection

Grip Tip

Select between two different Grip Tip types, in two different sizes (small & large) for both left and right ear.





Grip Tip:

- Is tinted pink
- Is more durable than domes
- Has a tacky texture to help prevent slippage

Customised earpieces¹

Micro mould		
Micro mould, VarioTherm®	(29)	

Please note:

VarioTherm® requires gentle warming of the mould with a hair dryer before insertion or removal of the thin tube.

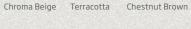
Micro mould:

- Is made of acrylic
- Uses ProWax filter

VarioTherm®:

- Is thermoplastic
- Remains hard at room temperature for easy insertion
- Softens at body temperature for increased comfort and optimum sealing
- Available in two hardnesses 50 and 70. 70 is standard.









Silver Grey

13 80-105

Battery life (h)*

Steel Grey

Directional

Program control Volume control

Made for iPhone

TV Adapter 3.0 Remote Control 3.0

Wireless fitting

Hardware certification

Diamond Black

Battery size

Wireless

Noahlink Wireless/ FittingLINK 3.0

Cable #3 Cable fitting

IP68

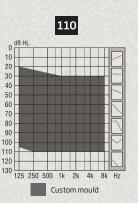
* Real usage battery life is shown as an estimated interval based on mixed use cases with variable amplification settings and variable input levels, incl. direct stereo streaming from a TV (25% of the time) and streaming from a mobile phone (6% of the time). Interval is shown for miniFit 60. Details for other speakers can be found in Technical data sheets.

^{*} Fitting range is based on Oticon Opn S 1. Details for Oticon Opn S 2 & Oticon Opn S 3 are available in Technical data sheets.

¹⁾ Requires taking an ear impression.

[®] VarioTherm is a registered trademark of Dreve

DSE fitting range



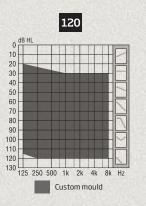
OSPL90 (peak)

143 dB SPL Ear simulator 2cc coupler 139 dB SPL

Full-on gain (peak)

Ear simulator 83 dB SPL 2cc coupler 79 dB SPL

DSE fitting range



OSPL90 (peak)

Ear simulator 146 dB SPL 142 dB SPL 2cc coupler

Full-on gain (peak)

87 dB SPL 2cc coupler 83 dB SPL

Super Power **BTE SP**

Oticon Xceed BTE SP features a compact design with a tactile double push button for easy operation of volume and an extra push button for changing programs.

The BTE comes with telecoil and an optional discreet, two-colour LED indicates hearing aid status.

BTE SP offers a full set of features and functionalities, including 2.4 GHz wireless technology, Made for iPhone functionality and FM compati-

Oticon Xceed BTF SP comes with a hook and is powered by a 13-battery.

Hook options

BTE SP is defaulted with an undamped hook for adults. This is interchangeable with a damped hook or child hooks (damped/undamped).

Ultra Power BTE UP

Oticon Xceed BTE UP features a compact design with a tactile double push button for easy operation of volume and an extra push button for changing programs.

The BTE comes with telecoil and an optional discreet, two-colour LED indicates hearing aid status.

BTE UP offers a full set of features and function alities, including 2.4 GHz wireless technology, Made for iPhone functionality and FM compati-

Oticon Xceed BTE UP comes with a hook and is powered by a 675-battery.

Hook options

BTE UP is defaulted with an undamped hook for adults. This is interchangeable with a damped hook or child hooks (damped/undamped).

Battery drawers and adapters

The standard battery drawer can be replaced with the following battery drawers, adapters and receivers. The battery drawers and the dedicated FM receiver are available in all instrument colours.







FM adapter battery drawer with optional TAR function



Dedicated FM receiver Oticon Amigo R12G2



Universal FM adapter



Direct Audio Input adapter AP1000

Battery drawers and adapters

The standard battery drawer can be replaced with the following battery drawers, adapters and receivers. The battery drawers and the dedicated FM receiver are available in all instrument colours.



resistant (TAR) battery drawer



FM adapter Dedicated FM battery drawer receiver Oticon with optional Amigo R12G2 TAR function



Universal FM adapter



Direct Audio Input adapter AP1000





Steel Grey



C091 Silver Grey

SP: 13 / UP: 675 SP: 75-115 / UP: 80-250

Noahlink Wireless/

FittingLINK 3.0

Directional Program control

Volume control

Made for iPhone TV Adapter 3.0

Remote Control 3.0 Wireless fitting

Hardware certification

Diamond Black

Battery size

Wireless

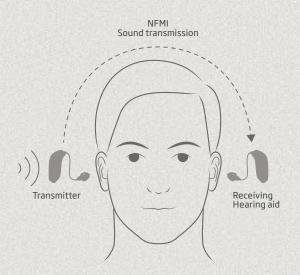
Battery life (h)*

Cable fitting

Cable #3 IP68

^{*} Real usage battery life is shown as an estimated interval based on mixed use cases with variable amplification settings and variable input levels, incl. direct stereo streaming from a TV (25% of the time) and streaming from a mobile phone (6% of the time).

Oticon CROS uses the low power technology of Oticon's Velox S platform to enable transmission of sound from the poorer ear to the better ear.



Single-sided deafness Oticon CROS



Oticon CROS transmitter is a device designed for people with single-sided deafness.

CROS/BiCROS

Oticon CROS paired with a compatible Oticon hearing aid is a Contralateral Routing of Signal (CROS) amplification system. Sounds are picked up by the microphones in the CROS transmitter located on the poorer ear. Then, they are transmitted via Near-Field Magnetic Induction (NFMI) to a receiving hearing aid located on the better ear. If some hearing loss is present in the better ear, the solution is set up as a Bilateral Contralateral Routing of Signal (BiCROS) configuration.

Open Sound Experience

Oticon CROS features a version of the OpenSound Navigator designed for transmitting sound to an Oticon hearing aid. The solution provides 360-degree access to sound by scanning the environment, balancing the sounds and removing unwanted noise.

Dual Streaming with TwinLink™

With Oticon CROS solution, the connection between the transmitter and receiving hearing aid is made using the NFMI part of Oticon's TwinLink™ technology. TwinLink technology makes it possible to connect the receiving hearing aid to external audio streams while simultaneously enjoying sound transmission from the poorer ear to the better ear. External audio is sent directly to the receiving hearing aid using 2.4 GHz Bluetooth Low Energy and the Oticon CROS transmitter is sending through NFMI. Clients can watch television or listen to music and still be aware of speech in the surroundings.

Oticon CROS uses the proven miniFit receivers and earpieces for retention. Oticon CROS is powered by a 312-battery.

50% improvement in speech awareness

Results of a recent Oticon CROS dual-streaming study showed a 50% average improvement in awareness of speech in the environment while streaming (2.4 GHz) with an active NFMI transmission of sound from the poorer ear side.*

*Callaway & Aaby Gade, 2019

Recommended configuration

It is recommended to fit Oticon CROS with a speaker level 60 miniFit receiver and open dome. The full range of miniFit options is available should the patient need a different configuration for practical or comfort reasons.

For full and updated compatibility overview see oticon.global/compatibility

Compatibility - Oticon CROS can transmit to the following Oticon hearing instrument families:

- Oticon Opn S 1
- Oticon Opn S 2
- Oticon Opn Play 1
- Oticon Xceed
- Oticon Xceed Play

Standard earpieces

miniFit domes 5 mm 6 mm 8 mm 10 mm 12 mm

Open dome









All domes:

- Are made of silicone
- Are only compatible with miniFit receivers
- Have built-in wax protection

C094 C090 Chroma Beige Terracotta Chestnut Brown



Diamond Black

Battery size

Battery life (h)*

Program control

Volume control

Hardware certification



Steel Grey



Silver Grev

312

85-105

IP68

* Real usage battery life is shown as an estimated interval based on mixed use cases with variable amplification settings and variable input levels.



Enjoy audio streamed directly from your iPhone®, iPad® and iPod touch® to your hearing aids.




TELL YOUR CLIENT

Connect your iPhone or Android™ smartphone directly to your hearing aids so you can control volume, switch programs, adjust settings and more with just a tap of your fingers.

For information on compatibility please visit www.oticon.global/compatibility

Made for iPhone

Oticon hearing aids with a 2.4 Ghz Bluetooth connection are Made for iPhone, iPad and iPod touch hearing aids and compatible with Android devices. Directly connected to iPhone, the hearing aid doubles as wireless headphones without the need for an intermediary device. The Bluetooth technology in Oticon hearing aids supports stereo streaming of music and produces sound with high fidelity and bandwidth. When making calls, the user's voice is picked up by iPhone.



Oticon ON App



Oticon ON App makes it easy for Oticon hearing aid users to have additional control of their hearing aids with just a touch of their fingertips. A user's iPhone or the Android smartphone is connected directly to the hearing aids using Bluetooth.

Oticon ON App allows users to adjust volume levels of both gain and tinnitus relief sounds, as well as switch between programs, settings and more. The app also offers a "find my hearing aid" search feature, HearingFitness and education guide, links to hearing aid instructions and low battery notification.

With the OpenSound Booster function in Oticon ON App, the user has access to more noise reduction and balancing support from the OpenSound Navigator, when needed in less complex sound environments.







Apple, the Apple logo, iPhone, iPad, and iPod touch are trademarks of Apple Inc., registered in the U.S. and other countries. App Store is a service mark of Apple Inc. Android, Google Play, and the Google Play logo are trademarks of Google LLC.

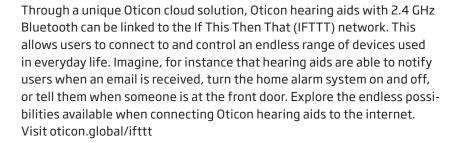
HEARING

IFTTT

FITNESS"



* Oticon HearingFitness will evolve continuously. Please find the current version and available functional-




Oticon RemoteCare App






Oticon HearingFitness™



- Get an overview of the hearing aid usage
- Set hearing goals and track progress
- Receive suggestions for the optimal program setting
- Be motivated to get out into challenging sound environments

IDEAS FOR USE

- Turn off lights when you leave home
- Get a voice alert when the doorbell rings
- Send a text when battery is low
- Switch to home program when entering the front door

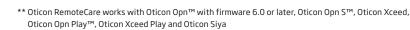


Like an exercise app for the ears, Oticon HearingFitness gives Oticon

ities on the App Store or Google Play.







Turns your Oticon hearing aids into virtual wireless headphones by streaming conversation from practically any mobile phone directly to your hearing aids.



Learn more at oticon.global/connectivity

ConnectClip

ConnectClip is used with mobile phones and other audio devices that do not support direct wireless connectivity (or streaming) to the hearing aids. By using ConnectClip with mobile phones, the hearing aids function as a wireless headset and the user's conversation is picked up by the ConnectClip's built-in directional microphones. Audio from the mobile phone streams to ConnectClip using standard Bluetooth technology. The audio is then streamed directly to the user's hearing aids using 2.4 GHz Bluetooth low energy technology. ConnectClip works with almost any mobile phone with Bluetooth from 2010 and onwards.

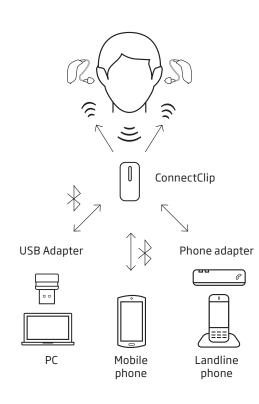
ConnectClip can also function as a remote microphone for streaming another person's voice directly to the Oticon hearing aids from up to 20 metres away.

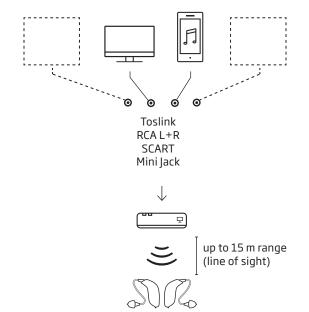
Phone Adapter 2.0

Phone Adapter 2.0 connects wirelessly to the ConnectClip – allowing for hassle-free daily use of traditional phones.

USB Adapter

The USB Adapter (BTD 800) is a "plug and play" solution which wirelessly connects the ConnectClip to practically any computer for Skype, Messenger, Lync and other softphones.





TV Adapter 3.0

TV Adapter 3.0 wirelessly transmits real-time stereo audio from a TV or home entertainment system directly to Oticon hearing aids at a distance of up to 15 metres. Users can set the volume to their preferred level for a listening experience free from the distraction of surrounding noise. The TV Adapter is installed and placed at the TV. Practically any audio source can be connected to the TV Adapter including digital stereo (PCM) via optical TOSLINK.

TV Adapter 3.0 can be installed in most existing home entertainment systems, and can be paired to as many Oticon hearing aids as you like. All users will be able to hear the same sound.

Each hearing aid user can pair with up to 4 TV Adapters and stream from the one selected.

TELL YOUR CLIENT
With the TV Adapter you can enjoy TV sound directly in your hearing aids, at the volume you prefer without the distraction of surrounding noise.



Gives you discreet and easy control over your Oticon hearing aids - adjust volume or switch between programs with this small device, roughly the size of a modern car key.



Oticon Amigo FM transmitters are comfortable, easy to handle and reliable. The built-in LED lights in both the FM receiver and transmitter let you know that the system is working and that your students can hear your voice.

Remote Control 3.0

The Remote Control 3.0, roughly the size of a modern car key, gives users discreet control over their Oticon hearing aids. Users can easily adjust volume, switch between programs or control connectivity sources. Simple and easy to use, the Remote Control 3.0 is especially beneficial for users with dexterity challenges.



Oticon Amigo T31/T5 FM transmitters

Amigo FM transmits the teacher's voice clearly and consistently to Oticon hearing aids, without affecting the student's ability to hear other sounds and speech in the environment. With built-in LEDs in both receiver and transmitter, teachers can be certain that the Amigo products are working properly. Amigo FM comes with a high-quality omnidirectional lapel microphone and a boom microphone - both with a built-in external antenna in the microphone cord.

Setting up the FM system requires both an FM transmitter and an FM receiver. First, replace the battery drawer on the BTE instrument with the FM adapter battery drawer. Then connect the FM receiver and switch on the FM transmitter to activate the FM system.

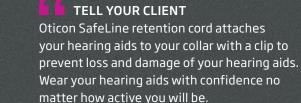


Oticon SafeLine™

Oticon SafeLine for adults and children is a retention cord that is attached to the hearing aids and to the wearer's collar with a clip to prevent loss and damage of the hearing aids. With SafeLine, children and adults can enjoy activities while retaining access to sound and with confidence that the hearing aids are safe.

SafeLine comes in two lengths and has a breakaway cord with a unique quick-release clasp that easily opens if snagged or pulled.









Oticon Firmware Updater

Oticon Firmware Updater allows you to perform on-the-spot firmware updates to Oticon hearing aids and accessories. The Oticon Firmware Updater provides these clear benefits:

- Access to the very latest platform features and performance improvements
- Convenience and time-savings with no need to send hearing aids and connectivity accessories for service

Please note that cable connection is required. HiPro 2 is recommended. HiPro and HiPro USB will result in significantly longer firmware update times as these are older devices.



For more information go to oticon.co.uk/fwupdate

BE INFORMED

The new hearing aids you receive may have a new FW version that is not compatible with your old Genie 2 installation. Therefore you must always install the latest Genie 2 software, when you receive it from Oticon.

New features in Genie 2

New features and enhancements in the updated Genie 2 2019.2 let you take full advantage of the open sound experience in the new Oticon Xceed products, because everyone deserves the best audiology.

With the same fitting features and flexibility used with other Velox S hearing aids, Oticon Genie 2 brings you a new level of support for Power users.

The DSE and DSE linear rationales are available for our power products and with them, the new

Bass Sound Perception trimmer lets you adjust the fullness of sound.

It is now possible to set the minimum and maximum VC range and VC step size, ensuring that the VC is tailored to the client's needs.

A number of features were also made available for these products, such as OpenSound Navigator, Speech Rescue, Tinnitus and Automatic Adaptation Manager.

Control | Contro



Oticon CROS

Oticon's new wireless CROS transmitter provides convenient and easy access to the exclusive open sound experience.

When you have connected the hearing aid* and selected the CROS transmitter, the transmitter will transmit sound during the whole fitting process.

If you select the CROS/BICROS feature in the Fitting step, you can choose among three settings: CROS, BiCROS and NO CROS/BiCROS.

Depending on the program setting you may balance the CROS input level.

To help you during the fitting process we created the CROS Quick Fitting Guide that you can easily access in the CROS/BiCROS tool.

55



^{*}Oticon Opn S 1, Oticon Opn S 2 and Oticon Xceed. For hearing aids with FW 7.0 you need to first update them to FW 8.0 and then you will have the possibility to fit them with the new features.

SoundStudio - create real-life sound scenarios in your clinic

The SoundStudio is a sound library with a large selection of virtual sound scenarios to simulate common listening situations as part of the fitting process. You can also design your own sound scenarios using various signals, such as speech, music, and situations with background noise. The 3D sound system runs on the fitting PC and uses the speaker setup in the clinic.

SoundStudio offers tinnitus relief sounds so you can simulate the benefit of Tinnitus SoundSupport in various situations and help clients and their partners better understand aspects of tinnitus treatment using sound therapy.



Bimodal

In a Bimodal fitting, one ear is stimulated electrically and the other acoustically. These two different types of stimulation can make it challenging to find the right balance when fitting the hearing aids as it requires a flexible fitting approach.

The bimodal fitting panel is accessible for monaural fittings, letting you adjust the overall gain, high frequency cut-off and low frequency emphasis.

Now we added even more flexibility as Bimodal is available for all styles.

An intuitive flowchart and fitting panel

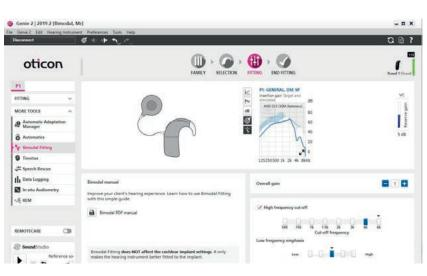
Oticon Genie 2 fitting software now includes a bimodal fitting tool with an intuitive flow-

chart that guides you through the process of programming a hearing aid to work with a Cl.

Compatible with Oticon Opn S, Oticon Opn Play™, Oticon Xceed and Oticon Xceed Play, the fitting panel in Oticon Genie 2 has been updated to include an overall gain trimmer. This fitting panel allows you to precisely adjust the hearing experience to the preferences of your patients.

Bimodal hearing supported by OpenSound Navigator

OpenSound Navigator is available in all Oticon premium hearing aid product families and can be used to enhance the listening experience together with any CI as part of a bimodal fitting. You can adjust the OpenSound Navigator settings via the YouMatic™ LX in Genie 2 to suit your client's individual needs and preferences.



Oticon RemoteCare

Providing an added value for your clients

Good hearing aids are a significant investment and your clients will be keen to get the most out of them. Traditionally, this has involved regularly coming into your clinic for fine-tuning adjustments. However, the hassle of finding a mutually convenient time may mean that they simply don't come in as often as they should.

Convenience is the key

Today, more and more of your clients are becoming accustomed to using smartphones and tablets to access all sorts of different remote services. With Oticon RemoteCare App, that convenience can now extend to your own clinic. Because routine adjustments can be carried out remotely, your clients may be more likely to request this valuable support.

Real-time support

Using Oticon RemoteCare, you can provide support for your clients at a mutually convenient time. Oticon RemoteCare is already integrated in Oticon Genie 2. You can make necessary adjustments in real time – just as if your client was in your clinic – and receive immediate feedback. Depending on their preferences, you can conduct sessions as either a video or voice call. You can even exchange short text messages during the session.

Learning to use Oticon RemoteCare

To start using Oticon RemoteCare, you need to contact your local Oticon representative and ask them to release the Oticon RemoteCare function to your Genie 2 account. They will also make sure that you get the training you need.

57



Creating an open sound experience

A simple two-step procedure creates an open sound experience. With the innovative OpenSound Navigator and YouMatic LX in Genie 2, you can easily build a personalised sound experience with access to details in the environment.

Users are pro-actively engaged in the fitting process with questions and sound demos that make it easy for them to express what they like to hear without the need to describe their preferences.



Step 1

Establish your client's listening preferences in the 'Personalisation' menu to take individual preferences into account when prescribing gain and automatics.

A Genie 2 features a personalisation process that includes a few simple questions to better capture the variations in sound preferences. In addition to listening preferences, age and gender, hearing aid experience and sometimes language will influence the prescribed gain and automatics.

B For best results, present the sound sample for each question while clients are wearing their hearing aids, through headphones, or via loud-speakers, depending on each client's hearing loss and your clinical setup.

Once the personalisation has been completed, it will impact the prescription and settings for:

- OpenSound Navigator
- Soft sound perception trimmer
- Brightness trimmer
- Gain prescription

Each can be fine-tuned to more accurately meet client preferences in the Fitting step.

The personalisation screen should be revisited when experience level changes or greater audiometric changes occur.

CONCINCIA OCICONICIA OCICONI

Step 2

Go to OpenSound Navigator to adjust further with YouMatic LX.

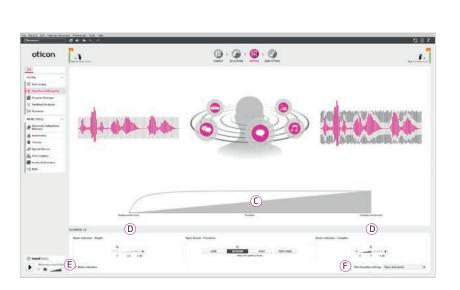
C OpenSound - Transition: This control lets you choose how much help is needed in the stage between simple and complex environments. In other words, how early in this transition will your client want the hearing aid to help more? You can choose between a Low, Medium, High, and Very High amount of help. As an example, when choosing High, the hearing aid will step in more aggressively to reduce unwanted sounds, even if the environment is not yet complex. OpenSound Navigator transition choices are displayed visually on the Transition bar above the control panel and in the illustration with the head, background sounds are reduced in size as more help is applied.

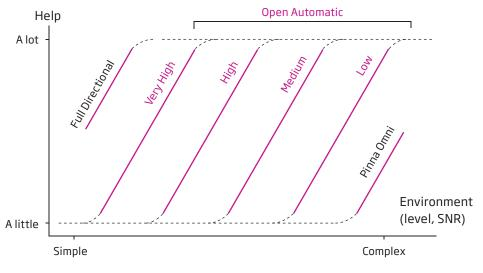
D Noise reduction controls: Adjustments to noise reduction are divided into Noise Reduction Simple environment and Noise reduction Complex environment. The settings will be prescribed based on the client's answers to the "Personalisation" questions or will be default to a Medium profile. Adjustments are made by clicking the +/- buttons. Noise reduction choices are displayed visually in the speech waveforms.

(E) Noise reduction on/off: By default, noise reduction is on because it is an integral part of the open sound experience, but it can easily be deactivated if needed by unchecking the box on the lower left corner.

F Directionality setting: In addition to the four Open Automatics settings you have two conventional directionality settings available. See the transition settings overview below.

For instruments with a single microphone, directionality is not available, but the OpenSound Navigator is optimised to support single microphone.





OpenSound Navigator directionality settings. In Pinna Omni, the hearing aid mimics sound as received by the human ear. In Full Directional, the focus is on sounds coming from the front. In Open Automatics, the hearing aid automatically adapts to the acoustical conditions, based on one of the four help profiles, Very High, High, Medium, or Low.

Real Ear Measurements (REMs)

REMs are used to verify that speech sounds are audible for the client. Personalised fitting to the individual's ear acoustics and ensuring that targets for a chosen rationale are being met is a good starting point for a new fitting.

Fitting hearing aids using real ear measurements (REMs) improves hearing aid benefit^{1,2} and improves client perception of hearing care professionals and hearing aids³.

REM AutoFit offers automatic target matching with many REM systems on the market making it convenient and fast⁴ to bring the benefits of REM to your clients.

- Kochkin S, Beck DL, L Christensen, et al. MarkeTrak
 VIII: The impact of the hearing healthcare professional
 on hearing aid user success. Hearing Review.
 2010:17(4):12-34.
- Abrams HB, Chisolm TH, McManus M, McArdle R. Initial-fit approach versus verified prescription: Comparing self-perceived hearing aid benefit. J Am Acad Audiol. 2012;23(10):768-778.
- 3. Amlani AM, Pumford J, Gessling E. Improving patient perception of clinical services through real-ear measurements. Hearing Review. 2016;23(12):12-21.
- 4. Rumley & Crowe, Oticon Whitepaper, 2019

Speech mapping in REM AutoFit

REM AutoFit already offers automatic targetmatching with many REM systems on the market, including Interacoustics, MedRx and Otometrics.

Now REM AutoFit offers speech mapping with Inter Module Communication protocol 2 (IMC 2), with these systems as an alternative to the existing gain-based verification. When using speech mapping, REM AutoFit displays an output graph view that includes audiometric data and key measures such as Speech Intelligibility Index (SII)*, percentiles* and MPO*.

This gives a clearer indication of the audibility of speech in the context of the client's residual dynamic range. To select Speech mapping, go to Genie 2 Preferences.

REM AutoFit with Verifit® *LINK* always uses speech mapping. Now it offers simultaneous binaural measurements as opposed to sequential measurement when used with Verifit2.

In addition, REM AutoFit results can now be viewed in Fast Data View (Noah 4.7 and onwards).

PERM AUTOMATIC BANCIEL PERM Autoff in measures the current instrument gain, automatically adjust it to match the prescribed farget, and then performs another measurement to confirm the target match. Open fit calloration is automatic. Select the input levels you want for use Insert measurement currently in the client to face the fourbacket and to remain still dispire the client to face the fourbacket and then performs another measurement to confirm the target match. Open fit calloration is automatic. Select the input levels you want for use Insert the instrument currently in the client's see without moving the proble tube instruct the client to face the fourbacket and to remain still dispire measurements. Setting of Mas SFL in Gene 2 is not supported by your MEM module. If required, set Mas SFL in the REM module itself. Duration 30-dis seconds per reput level. The measurements stop automatically when complete.

Paediatric fitting mode

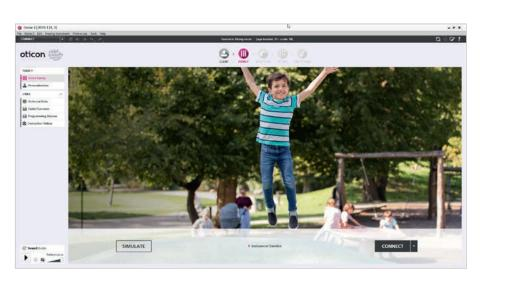
Oticon Genie 2 supports paediatric fittings for children between 0 and 17 years old and paediatric products.

It offers easy access to audiogram and RECD tools, and a range of validation tools to support better outcomes for children wearing hearing aids.

Paediatric fitting mode features the Paediatric panel that provides a centralised way to view and change the child's hearing aid settings.

The Paediatric panel is conveniently located in the Fitting section on the right-hand side of the top navigation bar for easy access as you work.

By default, Paediatric fitting mode is enabled for all clients, age 17 and under, but can be changed in the Preferences section.



Accessories and Fitting

The new generation of Oticon accessories is paired with the hearing aids manually outside Oticon Genie 2. We recommend doing it after you have finished your fitting session.

You can adjust the streamed sound for the different accessories to match your client's needs. The Accessories tab can be found in the End Fitting step.

Your client will have the opportunity to do some adjustments directly on the device and/ or in Oticon ON App.



Programming

In Oticon Genie 2 you can use a range of programming devices to program Oticon hearing instruments:

Wireless

- Noahlink Wireless* (recommended)
- FittingLINK 3.0*

Wired

- HiPro 2 (recommended)
- EXPRESSlink 3
- NOAHlink
- HiPro USB**
- HiPro**

Please see the Programming devices overview (available in Oticon Genie 2) for details on which instrument styles are compatible with which programming devices.

Noahlinks)

*Compatible with 2.4 GHz hearing instruments

Software improvements

FW version

You can now view the hearing aid's firmware version during fitting but also on the Fitting report, Hearing instrument quick guide and even without launching Oticon Genie 2, via the Fast Data View in Noah (4.7 and onwards) by clicking on the icon.

Quick tools

It is now possible to replace the miniRITE R rechargeable batteries via Quick tools.

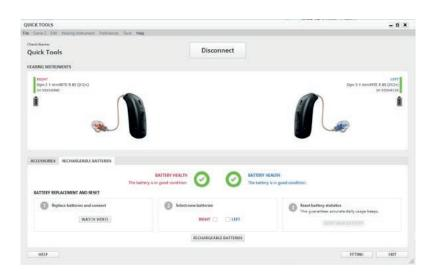
Transfer settings

You can now transfer all settings that are available on both source and target hearing aids.

Settings that are not available on the target hearing aid, measurements and pairings won't be transferred. Also, settings that cannot be transferred accurately will be set to default or prescribed.

Paediatric fitting mode

Paediatric default settings change as the child grows older. When these settings differ from those in the child's hearing aids, a new dialogue with proposed changes will display and guide the fitting.



^{**}Expect slower programming and firmware update times as these are older devices







